
2017 Annual Report of Statistics **Superior Court of Pennsylvania**

May 25, 2018





Superior Court of Pennsylvania 2017



Judges of the Superior Court

President Judge Susan Peikes Gantman President Judge Emeritus John T. Bender

Judge Mary Jane Bowes

Judge Jack A. Panella

Judge Jacqueline O. Shogan

Judge Anne E. Lazarus

Judge Judith Ference Olson

Judge Paula Francisco Ott

Judge Victor P. Stabile

Judge Alice Beck Dubow

Judge H. Geoffrey Moulton, Jr.

Judge Carl A. Solano

Judge Lillian Harris Ransom

Judge John L. Musmanno

President Judge Emeritus Kate Ford Elliott

President Judge Emeritus Correale F. Stevens

Judge James J. Fitzgerald, III

Judge William H. Platt

Judge Eugene B. Strassburger, III

Department Heads

Michael DiPasquale, Esquire

Executive Administrator

Joseph D. Seletyn, Esquire

Prothonotary

Philip H. Yoon, Esquire Chief Staff Attorney

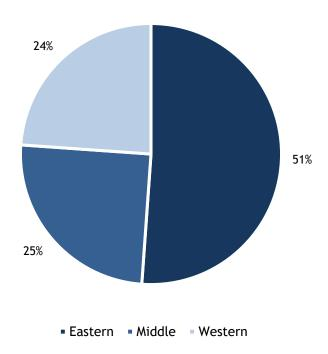
Robert M. Levine, Esquire

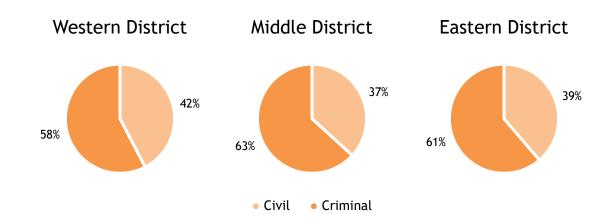
Reporter

Peter F. Johnson, Esquire Legal Systems Coordinator



Appeals by District in 2017

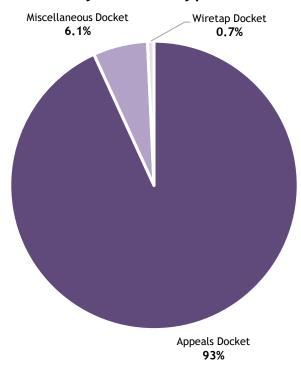




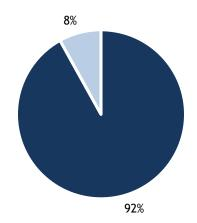
	Civil	Criminal	Total
Eastern	1,588	2,512	4,100
Middle	737	1,267	2,004
Western	811	1,104	1,915
Total	3,136	4,883	8,019



Cases by Docket Type in 2017

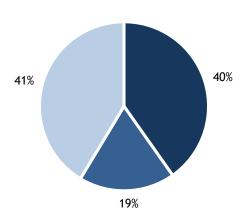


Wiretap Docket by Docketing District in 2017



■ Eastern ■ Western

Miscellaneous Docket by District in 2017



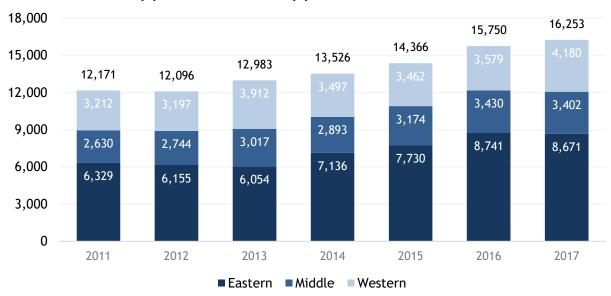
• Eastern • Middle • Western

	Miscellaneous Docket	Wiretap Docket	Appeals Docket	Total
Eastern	212	57	4,100	4,369
Middle	97	*	2,004	2,101
Western	218	5	1,915	2,138
Total	527	62	8,019	8,608

^{*} Middle District wiretaps are maintained in the Eastern District office.



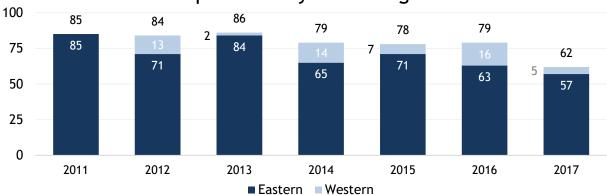
Appeals Docket Applications for Relief



Miscellaneous Docket









Appeals Pending as of January 1

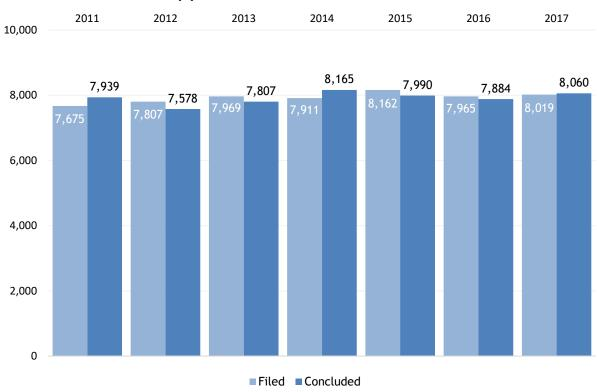


■Civil ■Criminal

	2011	2012	2013	2014	2015	2016	2017
Civil Appeals Pending 1/1	1,883	1,746	1,795	1,844	1,778	1,841	1,907
Criminal Appeals Pending 1/1	3,967	3,840	4,020	4,133	3,945	4,054	4,069
Total	5,850	5,586	5,815	5,977	5,723	5,895	5,976
Civil Appeals Pending 12/31	1,746	1,795	1,844	1,778	1,841	1,907	1,743
Criminal Appeals Pending 12/31	3,840	4,020	4,133	3,945	4,054	4,069	4,192
Total	5,586	5,815	5,977	5,723	5,895	5,976	5,935



Appeals Filed and Concluded



	2011	2012	2013	2014	2015	2016	2017
Civil Appeals Filed	3,133	3,063	3,118	3,036	3,209	3,183	3,136
Criminal Appeals Filed	4,542	4,744	4,851	4,875	4,953	4,782	4,883
Total	7,675	7,807	7,969	7,911	8,162	7,965	8,019
Civil Appeals Concluded	3,270	3,014	3,069	3,102	3,146	3,117	3,300
Criminal Appeals Concluded	4,669	4,564	4,738	5,063	4,844	4,767	4,760
Total	7,939	7,578	7,807	8,165	7,990	7,884	8,060







- Civil Published
- Civil Unpublished
- Criminal Published
- Criminal Unpublished

Civil Publication in 2017



- Published 12%
- Unpublished 88%

Criminal Publication in 2017



- Published 6%
- Unpublished 94%

Total Publication in 2017



- Total Published 8%
- Total Unpublished 92%

Average Since 2012

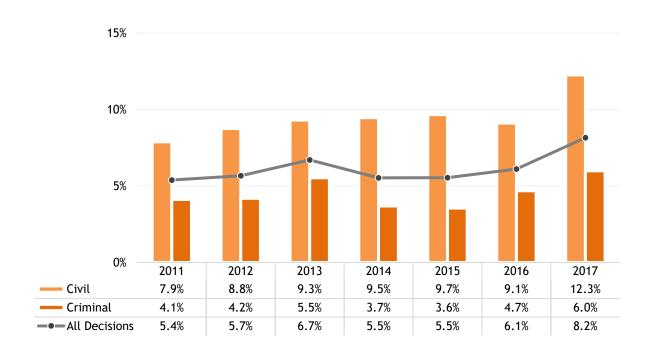


- Average Published 6%
- Average Unpublished 94%



Share of Published Decisions among Filed Decisions



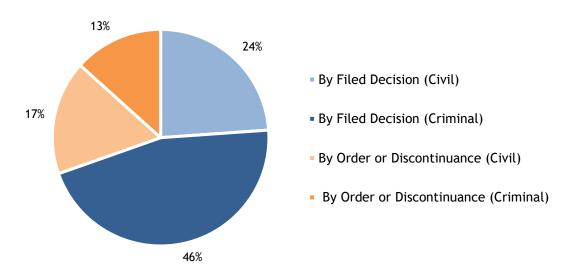


	2011	2012	2013	2014	2015	2016	2017
Civil Published	137	138	141	159	155	149	217
Criminal Published	141	139	185	132	119	162	201
Total Published	278	277	326	291	274	311	418
Civil Unpublished	1,600	1,439	1,374	1,520	1,448	1,486	1,553
Criminal Unpublished	3,279	3,173	3,160	3,446	3,224	3,292	3,154
Total Unpublished	4,879	4,612	4,534	4,966	4,672	4,778	4,707
Total Filed Decisions*	5,157	4,889	4,860	5,257	4,946	5,089	5,125

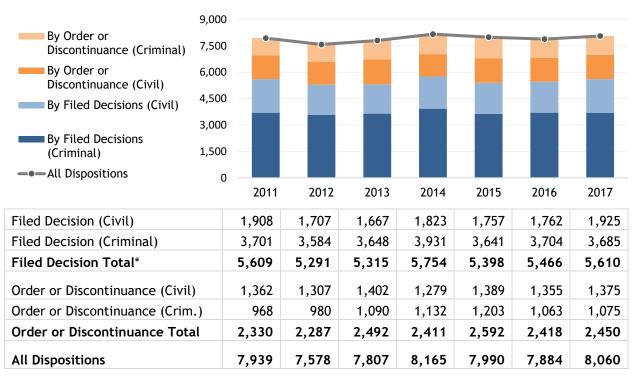
^{*} The total of filed decisions was calculated by totaling this Court's published opinions, opinions *per curiam*, memorandum decisions, and judgment orders



Dispositions by Type in 2017



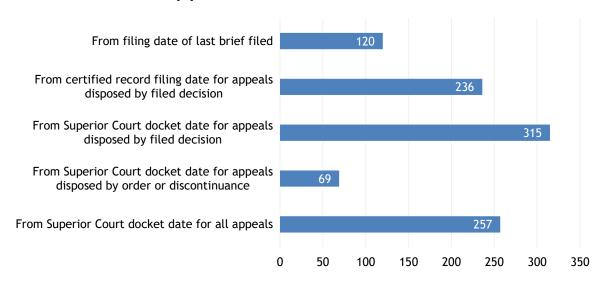
Number of Dispositions by Year



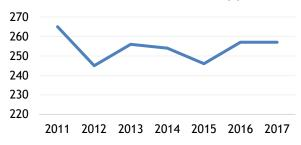
^{*} The filed decision total here differs from the total on Page 8 because it accounts for consolidated decisions and reflects the total number of appeals decided by written decision.



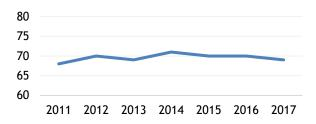
Median Number of Days to Disposition for Appeals Concluded in 2017







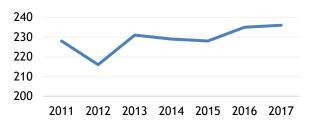
Docket Date to Disposition by Order or Discontinuance



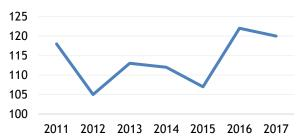
Docket Date to Disposition by Filed Decision



Certified Record Filing Date to Filed Decision

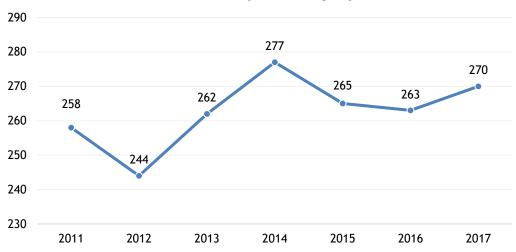


From Filing Date of Last Brief







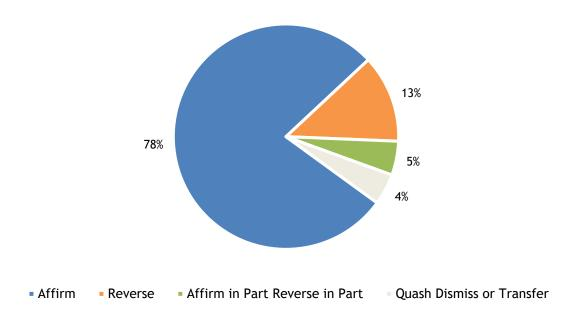


Number of Appeals by County

Adams	54	Clinton	28	Lackawanna	112	Pike	23
Allegheny	733	Columbia	19	Lancaster	201	Potter	6
Armstrong	15	Crawford	33	Lawrence	29	Schuylkill	55
Beaver	38	Cumberland	102	Lebanon	66	Snyder	15
Bedford	18	Dauphin	249	Lehigh	156	Somerset	34
Berks	216	Delaware	367	Luzerne	177	Sullivan	4
Blair	81	Elk	16	Lycoming	81	Susquehanna	11
Bradford	30	Erie	172	McKean	25	Tioga	16
Bucks	221	Fayette	91	Mercer	38	Union	19
Butler	55	Forest	13	Mifflin	19	Venango	29
Cambria	68	Franklin	91	Monroe	137	Warren	16
Cameron	10	Fulton	11	Montgomery	393	Washington	91
Carbon	19	Greene	37	Montour	7	Wayne	26
Centre	91	Huntingdon	34	Northampton	122	Westmoreland	132
Chester	225	Indiana	32	Northumberland	26	Wyoming	34
Clarion	20	Jefferson	52	Perry	8	York	224
Clearfield	29	Juniata	6	Philadelphia	2,411	TOTAL	8,019



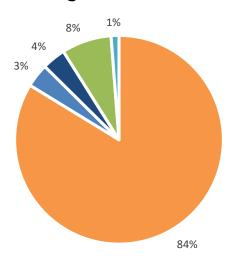
Superior Court Treatment in Filed Decisions in 2017



	2011	2012	2013	2014	2015	2016	2017
Affirmed (Published)	183	180	254	175	153	191	212
Affirmed (Unpublished)	4,259	4,030	3,978	4,419	4,023	4,123	4,154
Affirm Total	4,442	4,210	4,232	4,594	4,176	4,314	4,366
Reversed (Published)	98	102	103	119	113	102	168
Reversed (Unpublished)	629	523	521	629	632	614	537
Reverse Total	727	625	624	748	745	716	705
Affirm a die Dant Danama die Dant (Dublish ad)	24	22	22	27	40	27	(2
Affirmed in Part, Reversed in Part (Published)	26	23	32	26	40	36	62
Affirmed in Part, Reversed in Part (Unpublished)	189	160	162	159	229	159	211
Affirmed in Part, Reversed in Part Total	215	183	194	185	269	195	273
Quashed, Dismissed, Transferred (Published)	12	4	9	10	11	19	17
Quashed, Dismissed, Transferred (Unpublished)	212	264	249	210	182	212	233
Quashed, Dismissed, Transferred Total	224	268	258	220	193	231	250
Other (Published)	0	2	0	0	2	2	5
Other (Unpublished)	1	3	7	7	13	8	11
Other Total	1	5	7	7	15	10	16



Applications for Reconsideration or Reargument in 2017



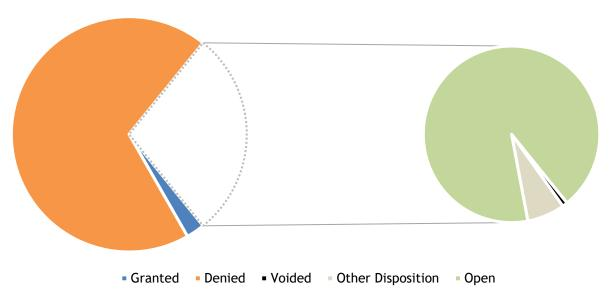
Denied

- Granted Reargument
- Granted Panel Reconsideration Untimely or Moot
- Other Disposition

Treatment	Absolute	Percent
Denied	412	83.23%
Granted Reargument	18	3.64%
Granted Panel Reconsideration	18	3.64%
Untimely or Moot	38	7.68%
Other Disposition	6	1.21%
Withdrawn	3	0.61%
TOTAL	495	100%



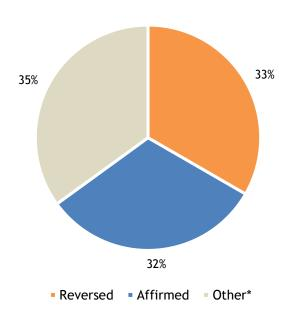
Supreme Court Treatment of Petitions for Allowance of Appeal from Superior Court Decisions in 2017



Petitions for Allowance of Appeal	2011	2012	2013	2014	2015	2016	2017
Total	2,078	1,947	2,026	1,923	1,895	1,704	1,655
Granted	53	42	59	39	38	40	56
Denied	2,136	1,741	1,999	1,954	1,867	1,545	1,519
Voided	6	5	6	5	7	6	6
Other Disposition	103	55	54	93	45	111	43
Open	908	1,013	892	632	405	584	574



Supreme Court Disposition of Allowed Appeals from Superior Court Decisions in 2017



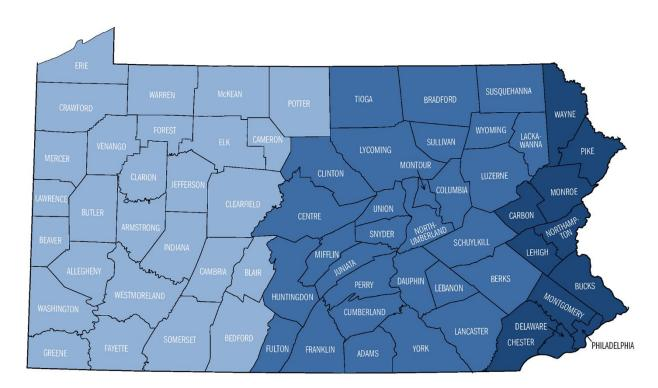
Disposition	2011	2012	2013	2014	2015	2016	2017
Reversed	21	23	28	25	36	13	20
Affirmed	18	27	26	28	18	13	19
Other*	25	25	22	26	30	24	21
TOTAL	64	75	76	79	84	50	60

^{*} Includes affirmed/reversed, dismissed, improvidently granted, vacated and withdrawn.





Composition of Districts



Western District • Pittsburgh

Allegheny, Armstrong, Beaver, Bedford, Blair, Butler, Cambria, Cameron, Clarion, Clearfield, Crawford, Elk, Erie, Fayette, Forest, Greene, Indiana, Jefferson, Lawrence, McKean, Mercer, Potter, Somerset, Venango, Warren, Washington, Westmoreland

Middle District • Harrisburg

Adams, Berks, Bradford, Centre, Clinton, Columbia, Cumberland, Dauphin, Franklin, Fulton, Huntingdon, Juniata, Lackawanna, Lancaster, Lebanon, Luzerne, Lycoming, Mifflin, Montour, Northumberland, Perry, Schuylkill, Snyder, Sullivan, Susquehanna, Tioga, Union, Wyoming, York

Eastern District • Philadelphia

Bucks, Carbon, Chester, Delaware, Lehigh, Monroe, Montgomery, Northampton, Philadelphia, Pike, Wayne

