

2021

ANNUAL REPORT OF STATISTICS SUPERIOR COURT OF PENNSYLVANIA

May 2022





JUDGES OF THE SUPERIOR COURT

President Judge Jack A. Panella President Judge Emeritus John T. Bender Judge Mary Jane Bowes Judge Jacqueline O. Shogan Judge Anne E. Lazarus Judge Judith Ference Olson Judge Victor P. Stabile Judge Alice Beck Dubow Judge Deborah A. Kunselman Judge Carolyn H. Nichols Judge Mary P. Murray Judge Maria C. McLaughlin Judge Megan King Judge Daniel McCaffery Judge John L. Musmanno President Judge Emeritus Susan Peikes Gantman President Judge Emeritus Correale F. Stevens Judge Eugene B. Strassburger, III Judge James G. Colins Judge Dan Pellegrini

EXECUTIVE ADMINISTRATOR

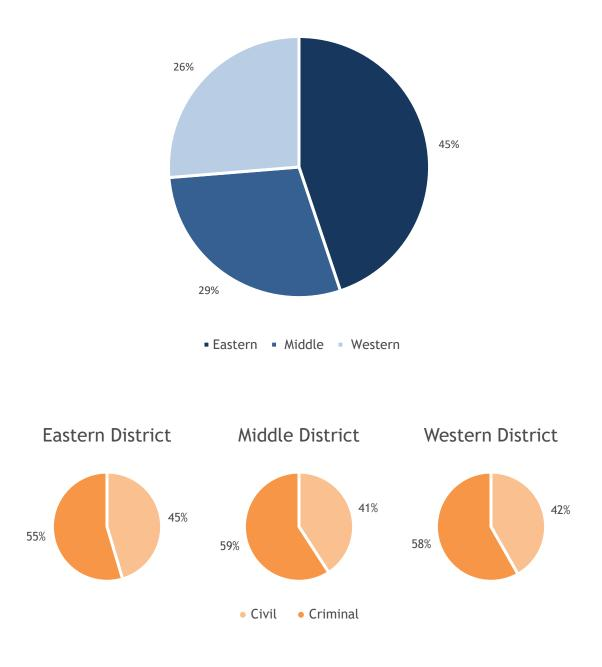
Christopher Nace, Esquire

DEPARTMENT HEADS

- Joseph D. Seletyn, Esquire Prothonotary
- Philip H. Yoon, Esquire Chief Staff Attorney
- James R. Gilmore, Esquire Reporter
- Peter F. Johnson, Esquire Legal Systems Coordinator

1

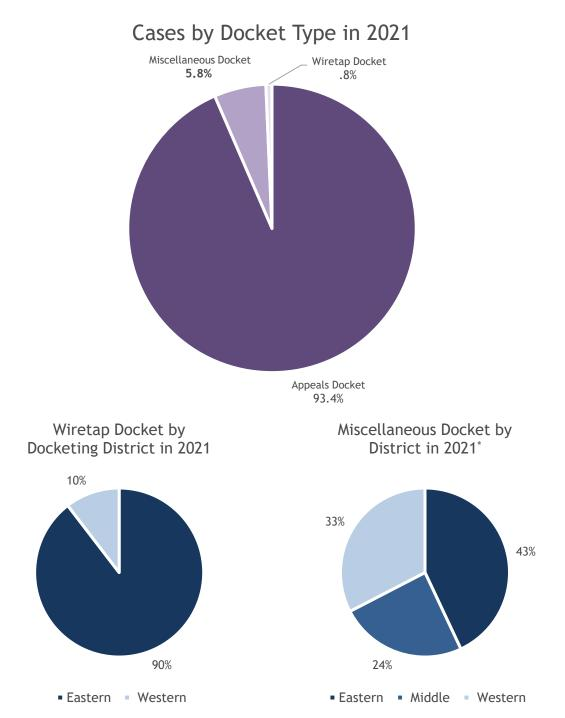




Appeals by District in 2021

	Civil	Criminal	Total
Eastern	1,196	1,439	2,635
Middle	692	1,003	1,695
Western	645	899	1,544
Total	2,533	3,441	5,874





	Miscellaneous Docket	Wiretap Docket	Appeals Docket	Total
Eastern	157	43	2,635	2,835
Middle	89	†	1,695	1,784
Western	119	5	1,544	1,668
Total	365	48	5,874	6,287

*Miscellaneous dockets are comprised of filings unrelated to active docketed appeals, such as Petitions for Permission to Appeal.

[†] Middle District wiretap applications are maintained in the Eastern District office.



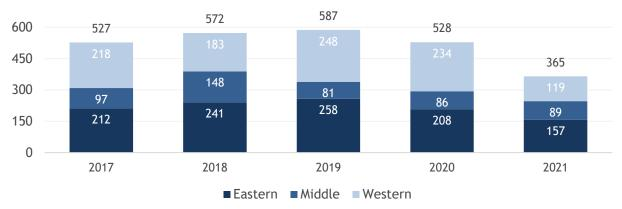
Appeals Docket Applications

(Applications related to active docketed appeals)

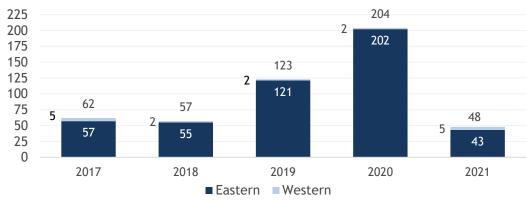


Miscellaneous Docket Applications

(Applications unrelated to active docketed appeals)

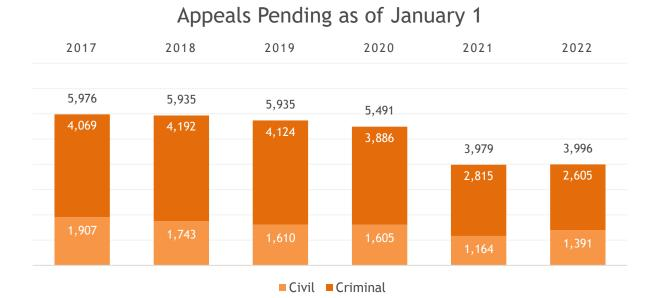


Wiretap Applications by Docketing District



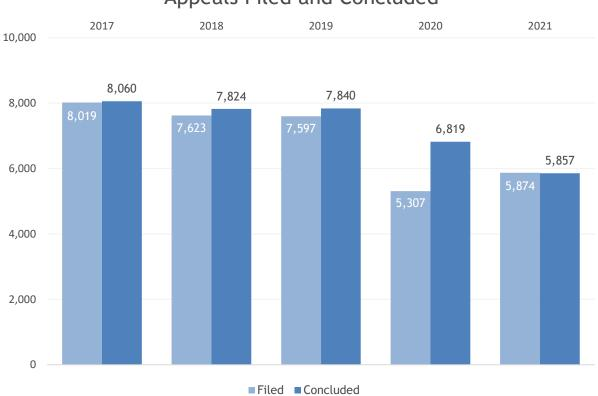
* Middle District wiretap applications are maintained in the Eastern District office.





	2017	2018	2019	2020	2021	2022
Civil Appeals Pending 1/1	1,907	1,743	1,610	1,605	1,164	1,391
Criminal Appeals Pending 1/1	4,069	4,192	4,124	3,886	2,815	2,605
Total	5,976	5,935	5,734	5,491	3,979	3,996
Civil Appeals Pending 12/31	1,743	1,610	1,605	1,164	1,391	N/A
Criminal Appeals Pending 12/31	4,192	4,124	3,886	2,815	2,605	N/A
Total	5,935	5,734	5,491	3,979	3,996	N/A

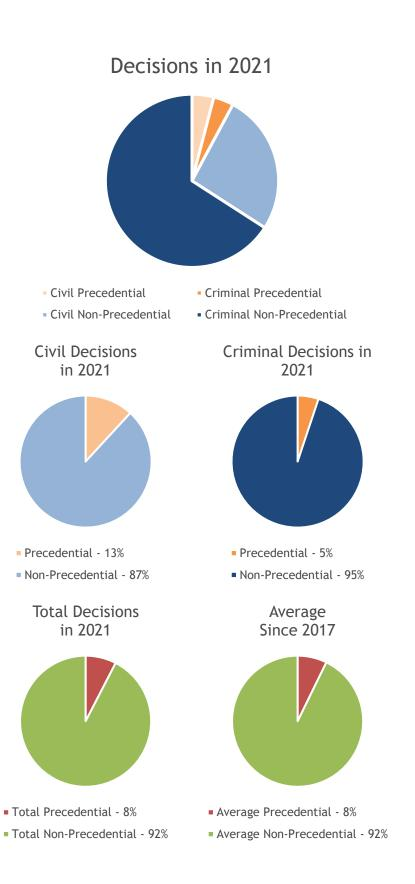




Appeals Filed and Concluded

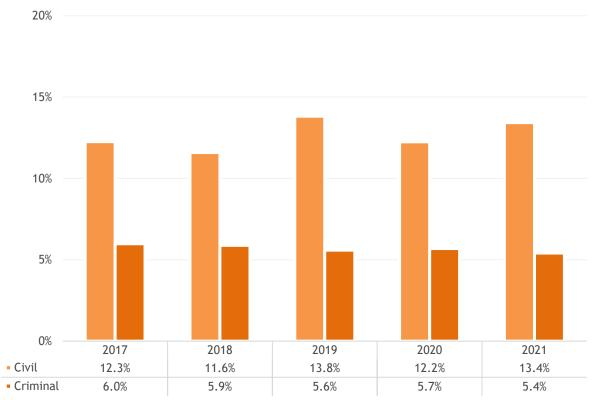
	2017	2018	2019	2020	2021
Civil Appeals Filed	3,136	2,909	2,939	2,014	2,533
Criminal Appeals Filed	4,883	4,714	4,658	3,293	3,341
Total	8,019	7,623	7,597	5,307	5,874
Civil Appeals Concluded	3,300	3,042	2,944	2,455	2,306
Criminal Appeals Concluded	4,760	4,782	4,896	4,364	3,551
Total	8,060	7,824	7,840	6,819	5,857





7





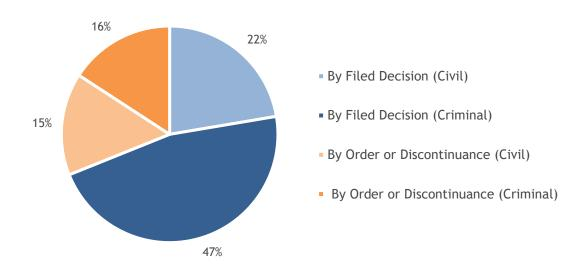
Share of Published Decisions among Filed Decisions

	2017	2018	2019	2020	2021
Civil Precedential	217	159	179	140	133
Criminal Precedential	201	202	191	160	123
Total Precedential	418	361	370	300	256
Civil Non-Precedential	1,553	1,213	1,116	1,003	857
Criminal Non-Precedential	3,154	3,229	3,227	2,652	2,150
Total Non-Precedential	4,707	4,442	4,343	3,655	3,007
Total Filed Decisions *	5,125	4,803	4,713	3,955	3,263

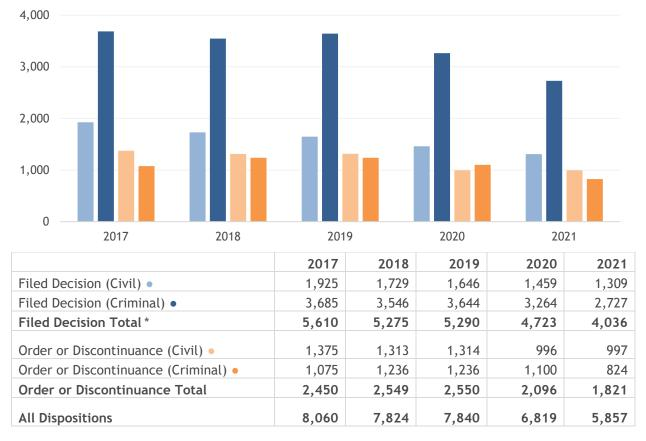
* The total of filed decisions was calculated by totaling this Court's published opinions, opinions *per curiam*, memorandum decisions, and judgment orders.



Dispositions by Type in 2021



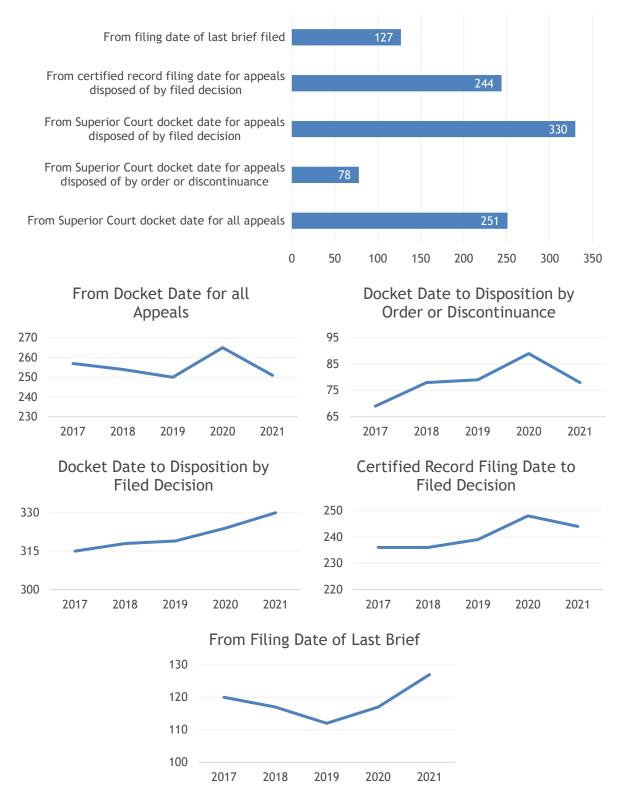
Number of Dispositions per Year by Type



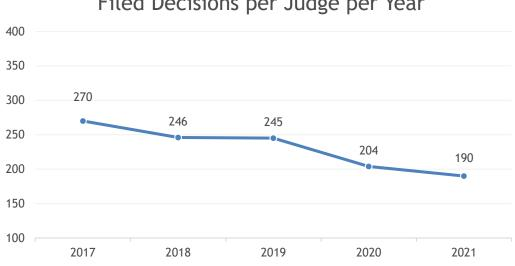
* The filed decision total here differs from the total on Page 8 because it accounts for consolidated decisions and reflects the total number of appeals decided by written decision.



Median Number of Days to Disposition for Appeals Concluded in 2021





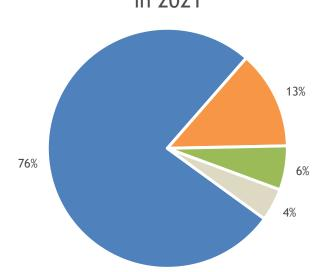


Filed Decisions per Judge per Year

Number of Appeals by County

Adams	46	Clinton	16	Lackawanna	115	Pike	27
Allegheny	563	Columbia	20	Lancaster	138	Potter	7
Armstrong	27	Crawford	21	Lawrence	18	Schuylkill	72
Beaver	55	Cumberland	65	Lebanon	43	Snyder	16
Bedford	19	Dauphin	207	Lehigh	127	Somerset	22
Berks	157	Delaware	173	Luzerne	149	Sullivan	11
Blair	68	Elk	4	Lycoming	49	Susquehanna	35
Bradford	31	Erie	118	McKean	22	Tioga	13
Bucks	193	Fayette	69	Mercer	61	Union	20
Butler	36	Forest	3	Mifflin	27	Venango	26
Cambria	63	Franklin	67	Monroe	86	Warren	29
Cameron	3	Fulton	11	Montgomery	236	Washington	70
Carbon	15	Greene	23	Montour	0	Wayne	32
Centre	49	Huntingdon	40	Northampton	103	Westmoreland	78
Chester	174	Indiana	29	Northumberland	48	Wyoming	22
Clarion	26	Jefferson	56	Perry	13	York	211
Clearfield	28	Juniata	6	Philadelphia	1,467	TOTAL	5,874





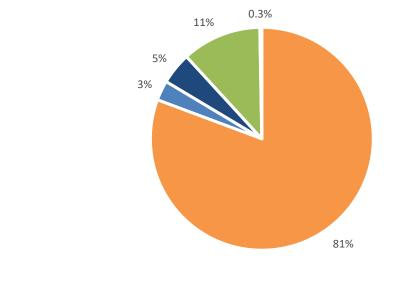
Action by Superior Court in Filed Decisions in 2021

• Affirmed • Reversed • Affirmed in Part, Reversed in Part • Quashed, Dismissed, or Transferred

	2017	2018	2019	2020	2021
Affirmed (Precedential)	212	214	262	192	162
Affirmed (Non-Precedential)	4,154	3,872	3,805	3,459	2,909
Affirmed Total	4,366	4,086	4,067	3,651	3,071
Reversed (Precedential)	168	162	116	117	92
Reversed (Non-Precedential)	537	503	502	449	440
Reversed Total	705	665	618	566	532
Affirmed in Part, Reversed in Part (Precedential)	62	46	44	33	47
Affirmed in Part, Reversed in Part (Non-Precedential)	211	251	206	173	192
Affirmed in Part, Reversed in Part Total	273	297	250	206	239
Quashed, Dismissed, Transferred (Precedential)	17	10	19	7	18
Quashed, Dismissed, Transferred (Non-Precedential)	233	204	311	265	158
Quashed, Dismissed, Transferred Total	250	214	330	272	176
Other (Precedential)	5	0	2	0	0
Other (Non-Precedential)	11	13	23	28	18
Other Total	16	13	25	28	18



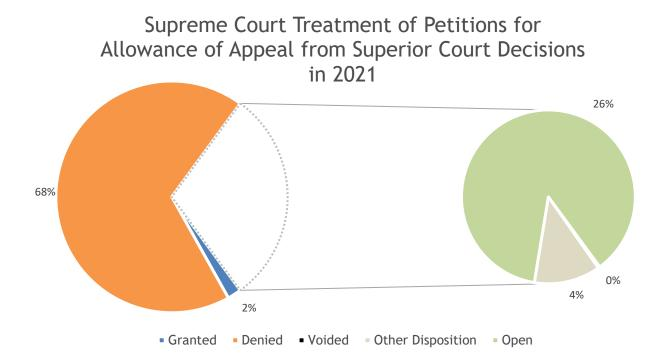
Applications for Reconsideration or Reargument in 2021



Denied Granted Granted Panel Untimely or Moot Other Disposition

Treatment	Count	Percent
Denied	280	80.46%
Granted Reargument	10	2.87%
Granted Panel Reconsideration	16	4.59%
Untimely or Moot	40	11.49%
Other Disposition	1	.29%
Withdrawn	1	.29%
TOTAL	348	100%



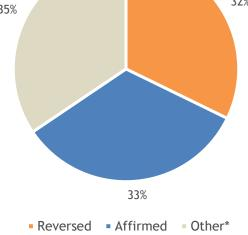


Petitions for Allowance of Appeal	2017	2018	2019	2020	2021
Granted	56	51	59	35	39
Denied	1,519	1,523	1,539	1,476	1,370
Voided	6	2	5	5	2
Other Disposition *	43	54	70	52	74
Open	574	639	733	616	524
Total Allocatur Petitions Filed	1,655	1,710	1,738	1,448	1,411

* In 2021, this category included 32 discontinued, 21 vacated, 16 limited grants, 4 administrative closures, and 1 dismissed.



Supreme Court Disposition of Allowed Appeals from Superior Court Decisions in 2021



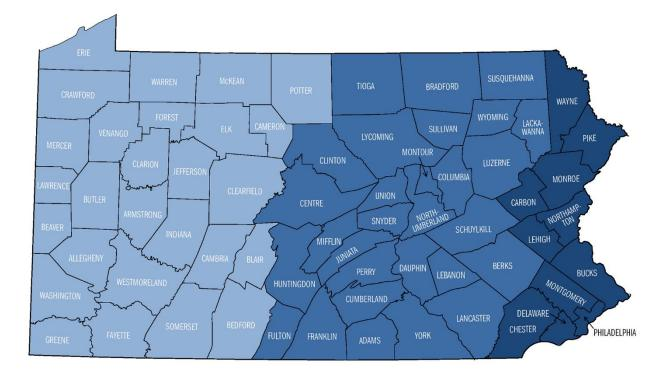
Disposition	2017	2018	2019	2020	2021
Reversed	20	17	21	24	29
Affirmed	19	20	32	48	30
Other *	21	24	11	15	31
TOTAL	60	61	64	87	90

* Includes affirmed/reversed/remanded 1, discontinued 2, dismissed 2, improvidently granted 6, remanded 1, reversed/vacated 2, transfer 4, vacated 4, vacated/affirmed/remanded 3, vacated/remanded 5, withdrawn 1.

15







Composition of Districts

Western District • Pittsburgh

Allegheny, Armstrong, Beaver, Bedford, Blair, Butler, Cambria, Cameron, Clarion, Clearfield, Crawford, Elk, Erie, Fayette, Forest, Greene, Indiana, Jefferson, Lawrence, McKean, Mercer, Potter, Somerset, Venango, Warren, Washington, Westmoreland

Middle District • Harrisburg

Adams, Berks, Bradford, Centre, Clinton, Columbia, Cumberland, Dauphin, Franklin, Fulton, Huntingdon, Juniata, Lackawanna, Lancaster, Lebanon, Luzerne, Lycoming, Mifflin, Montour, Northumberland, Perry, Schuylkill, Snyder, Sullivan, Susquehanna, Tioga, Union, Wyoming, York

Eastern District • Philadelphia

Bucks, Carbon, Chester, Delaware, Lehigh, Monroe, Montgomery, Northampton, Philadelphia, Pike, Wayne

