2018 Population Estimate: 12,807,060

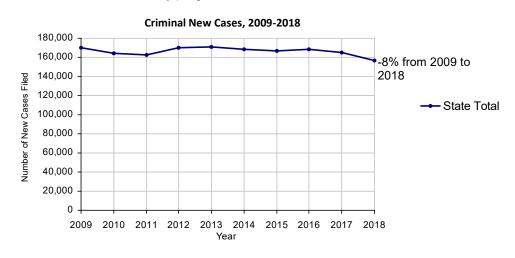
No. of Common Pleas Court Judgeships: 457

2018 Criminal	No. of Cases	
Cases Pending 1/1/2018	79,801	R)
New Cases Filed in 2018	156,546	
Reopened Cases	11,608	
Cases Available for Processing	247,955	
Processed by:		
Withdrawn/Dismissed	11,028	6.4%
Diversionary Disposition*	31,535	18.4%
Guilty Plea	113,920	66.4%
Non-Jury Trial	2,527	1.5%
Jury Trial	1,732	1.0%
Inactive	9,673	5.6%
Other	1,275	0.7%
Total Cases Processed	171,690	100.0%
Cases Pending 12/31/2018	76,265	
Cases Awaiting Sentencing	6,598	

•	nding Case 2/31/2018	es
0-60 Days	23,451	30.7%
61-120 Days	18,266	24.0%
121-180 Days	10,932	14.3%
181-240 Days	6,545	8.6%
241-300 Days	4,584	6.0%
301-360 Days	3,210	4.2%
Over 360 Days	9,277	12.2%
Total	76,265	100.0%

Data provided by CPCMS

^{*} Includes other diversionary programs such as Veterans Court.



⁽R) - Revised

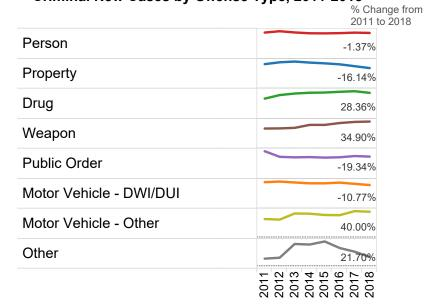
2018 Population Estimate: 12,807,060 No. of Common Pleas Judgeships: 457

2018 Criminal - New Cases by Offense Type

Case Type	Felony	Misdemeanor	Summary	Total	
Person	13,524	12,006	49	25,579	16.3%
Property	20,006	16,292	119	36,417	23.3%
Drug	12,369	23,555	11	35,935	23.0%
Weapon	4,096	816	1	4,913	3.1%
Public Order	3,749	9,058	98	12,905	8.2%
Motor Vehicle - DWI/DUI	0	39,485	4	39,489	25.2%
Motor Vehicle - Other	90	766	166	1,022	0.7%
Other	260	15	11	286	0.2%
Total	54,094	101,993	459	156,546	100.0%
	34.6%	65.2%	0.3%	100.0%	

Data provided by CPCMS

Criminal New Cases by Offense Type, 2011-2018



Last Modified: August 20, 2019 Page 2

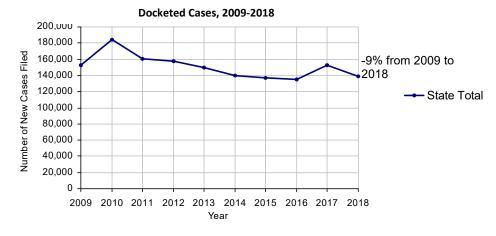
2018 Population Estimate: 12,807,060

No. of Common Pleas Court Judgeships: 457

2018 Civil	Civil Action	Other	Total			
Cases Pending 1/1/2018	128,982 ^(R)	96,629 (F	R) 225,611 ^{(F}	R)		
Docketed Cases	79,656	59,122	138,778			
Arbitration Appeals	2,432	101	2,533			
Transferred In	639	140	779	Age of Pend	-) S
Returned to Active	2,611	1,407	4,018	as of 12/3		
Cases Available for Processing	214,320	157,399	371,719	(Civil Acti	on Only)	
_	,	, , , , , ,	, -	0-6 months	34,371	30.4%
Processed By:				7-12 months	20,341	18.0%
Default Judgments	16,754	16,708	33,462	13-18 months	14,270	12.6%
Cases Decided by Arbitration Boar	d 7,261	524	7,785	19-24 months	13,349	11.8%
Dispositive Motions	2,878	5,275	8,153	25-30 months	6,969	6.2%
Settlements	28,006	7,012	35,018	31-36 months	4,604	4.1%
Moved to Inactive Status	1,917	845	2,762	37-42 months	3,360	3.0%
Transferred/Withdrawn	4,372	1,845	6,217	43-48 months	2,608	2.3%
Dismissed/Discontinued	17,353	15,094	32,447	49-54 months	2,114	1.9%
Administrative Purge	9,630	10,904	20,534	55-60 months	1,456	1.3%
Other	5,996	10,280	16,276	61-66 months	1,222	1.1%
Jury Trial	713	36	749	67-72 months	984	0.9%
Non-Jury Trial	1,013	880	1,893	Over 72 months	7,590	6.7%
Total Cases Processed	95,893	69,403	165,296	Total	113,238	100.0%
Cases Pending 12/31/2018	118,427	87,996	206,423	Note. Tioga County A	-	-

Note. Tioga County Age of Pending Civil Actions unavailable at time of publication.

(R) - Revised



Note: Prior to June 2010, docketed cases under the "Other" category were not reported. The inclusion of these cases starting from June 2010 may contribute to an increase in docketed cases from 2009 to 2010.

2018 Population Estimate: 12,807,060

No. of Common Pleas Court Judgeships: 457

TORT	33,111	23.9%	REAL PROPERTY	36,065	26.0%
(does not include mass tort)			Ejectment*	4,093	
Intentional	733		Eminent Domain/Condemnation*	735	
Malicious Prosecution	95		Ground Rent	10	
Motor Vehicle	19,857		Landlord/Tenant Dispute	3,366	
Nuisance	69		Mortgage Foreclosure:	,	
Premise Liability	6,353		Residential*	22,678	
Product Liability	529		Commercial*	551	
Slander/Libel/Defamation	221		Partition of Real Property*	355	
Other	5,254		Quiet Title*	2,193	
MASS TORT	1,815	1.3%	Other*	2,084	
Asbestos	376		CIVIL APPEALS	10,502	7.6%
Tobacco	0		- Administrative Agencies		
Toxic Tort - DES	1		Board of Assessment*	3,198	
Toxic Tort - Implant	2		Board of Elections*	629	
Toxic Waste	4		Dept. of Transportation*	4,103	
Other	1,432		Zoning Board*	313	
PROFESSIONAL LIABILITY		4 =0/	Statutory Appeal - Other*	386	
	2,060	1.5%	Other*	1,873	
Dental	69		MISCELLANEOUS	45.004	44 50/
Legal	180			15,931	11.5%
Medical Malpractice Other	1,579 232		Common Law/	185	
Other	232		Statutory Arbitration* Declaratory Judgment*	534	
CONTRACT	39,294	28.3%	Mandamus*	77	
(does not include judgments)			Non-Domestic Relations	11	
Buyer Plaintiff	4,314		Restraining Order*	358	
Debt Collection: Credit Card	13,601		Quo Warranto*	14	
Debt Collection: Other	12,388		Replevin*	570	
Employment Dispute:Discrimination	147		Other*	14,193	
Employment Dispute: Other	389		Outer	14,133	
Other	8,455		TOTAL DOCKETED CASES:	138,778	100.0%
Of the Declarted Occasi			TO TAL DOCKLIED CASES.	130,770	100.0%
Of the Docketed Cases:					

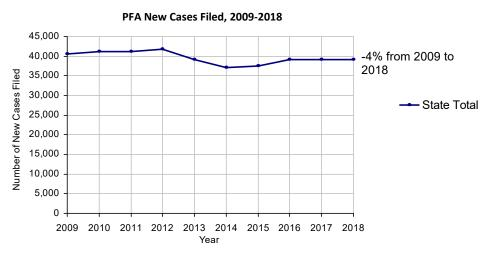
2018 Population Estimate: 12,807,060

No. of Common Pleas Court Judgeships: 457

2018 Protection From Abuse	No. of Petitions	s
Cases Pending 1/1/2018	7,001	R)
New Cases Filed in 2018	39,048	
Of these, Petitions Requesting Temporary Orders: 38,809 (99.4%)		
Temporary Orders DENIED: 3,503 (9.0%), Temporary Orders GRANTED: 35,226 (90.8%))	
Cases Available for Processing	46,049	
Processed By:		
Temporary Order DENIED After Ex Parte Hearing and No Evidentiary Hearing Scheduled	1,775	4.7%
Temporary Order DISMISSED After Evidentiary Hearing and No Final Order Entered	2,227	5.9%
Final Order DENIED After Evidentiary Hearing Before a Judge or a Judicial Officer	1,915	5.0%
Final Order GRANTED After Evidentiary Hearing Before a Judge or a Judicial Officer	6,459	17.0%
Plaintiff Did Not Appear For Evidentiary Hearing	10,499	27.7%
Final Order by STIPULATION OR AGREEMENT Between the Parties	7,252	19.1%
Petition WITHDRAWN by Plaintiff	7,654	20.2%
TRANSFERRED to Another Jurisdiction	14	<0.1%
Other	146	0.4%
Cases Processed	37,941	100.0%
Cases Pending 12/31/2018	8,108	

(R) - Revised

Mercer County: The combined number of Temporary Orders Denied and Granted does NOT equal the number of Petitions Requesting Temporary Orders due to petitions that decide not to proceed prior to an initial hearing.



Last Modified: September 27, 2019 Page 5

2018 Population Estimate: 12,807,060

No. of Common Pleas Court Judgeships: 457

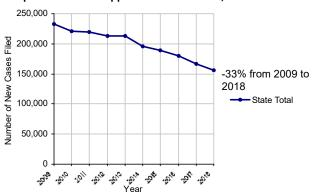
2018 Spousal & Child Support	No. of Petitions	.
Cases Pending 1/1/2018	50,079	
New Cases Filed in 2018	156,654	
Dockets Transferred In (+)	2,811	
Dockets Transferred Out (-)	2,539	
Cases Available for Processing	207,005	
Processed By:		
Judge	5,709	3.6%
Intake Officer	136,680	85.8%
Hearing Officer	16,761	10.5%
Other	64	<0.1%
Cases Processed	159,214	100.0%
Cases Pending 12/31/2018	47,791	

Data provided by PACSES

2018 Paternity	No. of Cases	
Acknowledgements Filed:		
Non-Domestic Relations Section	17,952	79.8%
During Conference	3,521	15.7%
Non-Stipulated (post genetic test)	309	1.4%
Pre-Trial Conference	704	3.1%
Total	22,486	100.0%
Established:		
Stipulated by Genetic Tests	2,788	29.5%
Default - Father Failed to Appear	1,573	16.6%
Adjudication by Court Proceeding	133	1.4%
Out of State	4,968	52.5%
Total	9,462	100.0%
Cases Pending 12/31/2018	13,718	

Data provided by PACSES





DEFINITIONS:

ACKNOWLEDGEMENTS FILED:

NON-DOMESTIC RELATIONS SECTION: The voluntary Acknowledgement of Paternity by the alleged father. DURING CONFERENCE: The alleged father signed the Acknowledgement of Paternity-Waiver of Trial (PE-010) at the initial child support conference.

NON-STIPULATED (POST GENETIC TEST): The alleged father signed the Acknowledgement of Paternity-Waiver of Trial after genetic tests were conducted and resulted in the alleged father being determined to be the biological father. PRE-TRIAL CONFERENCE: The alleged father signed the Acknowledgement of Paternity-Waiver of Trial at the pre-trial conference.

ESTABLISHED:

STIPULATED BY GENETIC TESTS: The alleged father requested genetic tests and signed a stipulation that if the test results had a 99% or higher probability of paternity then the alleged father would be stipulated as the biological father of the child.

DEFAULT - FATHER FAILED TO APPEAR: The alleged father failed to appear after being served for either a support conference, hearing, or genetic test and a default paternity order was entered by the court.

ADJUDICATION BY COURT PROCEEDING: The alleged father was determined to be the biological father of the child through a court proceeding.

OUT OF STATE: Paternity was established in another state, "Out of state only"

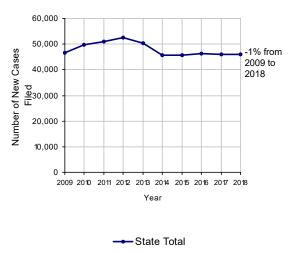
2018 Population Estimate: 12,807,060

No. of Common Pleas Court Judgeships: 457

2018 Custody/Partial Custody/Visitation	No. of Petitions	
Cases Pending 1/1/2018	31,712 ^(R)	
New Cases Filed in 2018	46,091	
Cases Available for Processing	77,803	
Processed By:		
Judge	15,976	36.7%
Non-Judicial Officer	20,994	48.2%
Other	6,583	15.1%
Cases Processed	43,553	100.0%
Cases Pending 12/31/2018	34,250	

(R) - Revised

Custody/Partial Custody/Visitation New Cases Filed, 2009-2018



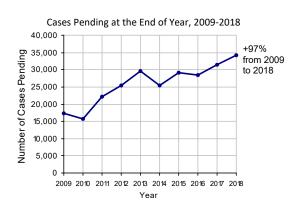
100% 100% 100% 100%

20%

Clearance Rate, 2009-2018

Note: Clearance Rate = Cases Processed / New Cases Filed

2009 2010 2011 2012 2013 2014 2015 2016 2017 2018

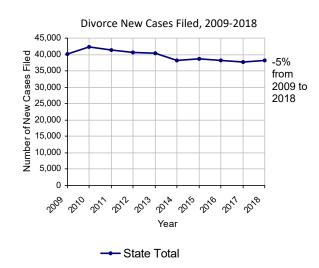


2018 Population Estimate: 12,807,060

No. of Common Pleas Court Judgeships: 457

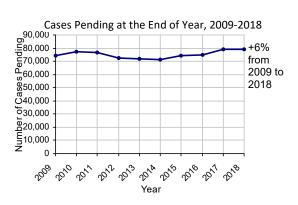
2018 Divorce	No. of Petitions	
Cases Pending 1/1/2018	78,672 ^(R)	
New Cases Filed in 2018	38,140	
Cases Available for Processing	116,812	
Processed By:		
Contested Before a Judge	2,896	7.6%
Contested Before a Master	1,441	3.8%
Uncontested	29,538	78.0%
Other	4,003	10.6%
Cases Processed	37,878	100.0%
Cases Pending 12/31/2018	78,934	

(R) - Revised





Note: Clearance Rate = Cases Processed / New Cases Filed



2018 Population Estimate: 12,807,060

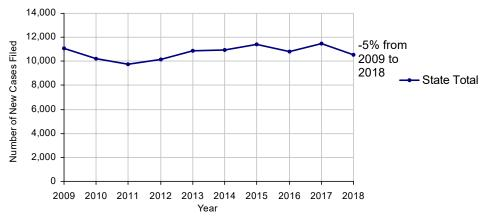
No. of Common Pleas Court Judgeships: 457

2018 Juvenile Dependency - Petitions Pending Adjudication

	Abuse/ Neglect	Status Offenses	Total
Cases Pending 1/1/2018	1,307	54	1,361 ^{(R}
New Petitions Filed in 2018	10,155	423	10,578
Other	1,842	61	1,903
Total Petitions Available for Processing	13,304	538	13,842
Processed by:			
Adjudicated Dependent			
Judge	6,878	178	7,056
Juvenile Court Hearing Officer	2,285	125	2,410
Adjudicated NOT Dependent			
Judge	1,079	15	1,094
Juvenile Court Hearing Officer	222	1	223
Withdrawn/Dismissed/Inactive	1,007	119	1,126
Other	387	30	417
Total Petitions Processed	11,858	468	12,326
Cases Pending 12/31/2018	1,446	70	1,516

(R) - Revised Data provided by CPCMS

Abuse/Neglect and Status Offenses New Cases Filed, 2009-2018



Note: Prior to 2011, dependency data were collected manually. Starting from 2011, dependency data were provided by CPCMS.

Last Modified: September 5, 2019 Page 9

2018 Population Estimate: 12,807,060

No. of Common Pleas Court Judgeships: 457

2018 Juvenile Dependency - Adjudicated Dependent Inventory

Abuse/ Neglect			;	Total	
19,634		552		20,186	
9,163		303		9,466	
185		8		193	
28,982		863		29,845	
2,976	30.6%	117	31.2%	3,093	30.6%
2,413	24.8%	11	2.9%	2,424	24.0%
2,864	29.4%	118	31.5%	2,982	29.5%
962	9.9%	52	13.9%	1,014	10.0%
173	1.8%	19	5.1%	192	1.9%
338	3.5%	58	15.5%	396	3.9%
9,726	100.0%	375	100.0%	10,101	100.0%
19,256		488		19,744	
	19,634 9,163 185 28,982 2,976 2,413 2,864 962 173 338 9,726	Neglect 19,634 9,163 185 28,982 2,976 30.6% 2,413 24.8% 2,864 29.4% 962 9.9% 173 1.8% 338 3.5% 9,726 100.0%	Neglect Offenses 19,634 552 9,163 303 185 8 28,982 863 2,976 30.6% 117 2,413 24.8% 11 2,864 29.4% 118 962 9.9% 52 173 1.8% 19 338 3.5% 58 9,726 100.0% 375	Neglect Offenses 19,634 552 9,163 303 185 8 28,982 863 2,976 30.6% 117 31.2% 2,413 24.8% 11 2.9% 2,864 29.4% 118 31.5% 962 9.9% 52 13.9% 173 1.8% 19 5.1% 338 3.5% 58 15.5% 9,726 100.0% 375 100.0%	Neglect Offenses Total 19,634 552 20,186 9,163 303 9,466 185 8 193 28,982 863 29,845 2,976 30.6% 117 31.2% 3,093 2,413 24.8% 11 2.9% 2,424 2,864 29.4% 118 31.5% 2,982 962 9.9% 52 13.9% 1,014 173 1.8% 19 5.1% 192 338 3.5% 58 15.5% 396 9,726 100.0% 375 100.0% 10,101

Data provided by CPCMS

Last Modified: September 5, 2019 Page 10

^{*} Other Permanency Outcomes include: adjudicated delinquent, death due to natural causes, emancipation, permanent living arrangement, and parent has come forward.

^{**} Other includes cases where court supervision is terminated due to transfer out of jurisdiction, withdrawal and administrative closure.

2018 Population Estimate: 12,807,060

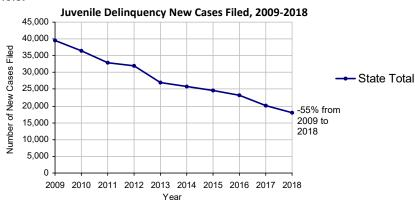
No. of Common Pleas Court Judgeships: 457

2018 Juvenile Delinquency - Cases Pending Disposition

Begin Pending	8,316 ⁽¹
New Cases	17,984
Consent Decree Revoked	564
Informal Adjustment Program Revoked	67
Alternative Program Revoked	0
Warrant Returned	1,504
Other	1,750
Total Cases Available for Disposition	30,185
Warrant Issued	1,517
Disposed by:	
Adjudicated Delinquent by a Judge	6,632
Adjudicated Delinquent by a Juvenile	
Court Hearing Officer	1,043
Consent Decree Entered	4,279
Informal Adjustment Program Entered*	2,804
Warned and Counseled (Pre-Petition)	586
Dismissed/Withdrawn/Transferred	4,605
Transferred to Criminal Court	88
Other	1,445
Total Cases Disposed*	21,482
End Pending	7,186
Data provided by CDCMS (D) Poviced	

Data provided by CPCMS (R) - Revised

^{*}Includes cases disposed pre-petition due to juveniles' participation in Alternative Programs, including Youth Aid Panels.



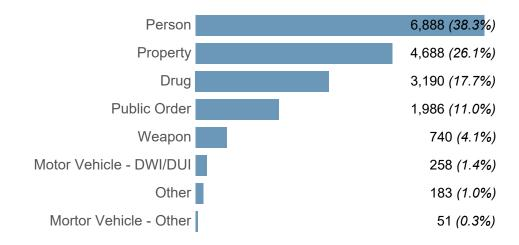
Last Modified: October 22, 2019 Page 11

2018 Population Estimate: 12,807,060 No. of Common Pleas Judgeships: 457

2018 Delinquency - New Cases by Offense Type

Case Type	Felony	Misdemeanor	Summary	Total	
Person	2,786	4,044	58	6,888	38.3%
Property	2,190	2,405	93	4,688	26.1%
Drug	664	2,526	0	3,190	17.7%
Weapon	163	577	0	740	4.1%
Public Order	274	1,396	316	1,986	11.0%
Motor Vehicle - DWI/DUI	0	258	0	258	1.4%
Mortor Vehicle - Other	2	11	38	51	0.3%
Other	84	21	78	183	1.0%
Total	6,163 <i>34.3%</i>	11,238 62.5%	583 3.2%	17,984 <i>100.0%</i>	100.0%

Data provided by CPCMS



Last Modified: October 22, 2019

2018 Population Estimate: 12,807,060

No. of Common Pleas Court Judgeships: 457

	_				
2018 Juvenile Delinquency - Formal Dispositions					
Begin Pending	15,359 ^(R)				
Adjudicated Delinquent by a Judge	6,632				
Adjudicated Delinquent by a Juvenile Court Hearing Officer	1,043				
Warrant Returned	2,313				
Other	574				
Total Adjudicated Delinquent Cases	25,921				
Warrant Issued	2,561				
Court Supervision Terminated:					
Conditions Satisfied	5,982				
Compelling Reasons	1,156				
Reached Age 21	502				
Transferred to Another Juvenile Court	46				
Other	566				
Total Adjudicated Delinquent Cases					
Terminated	8,252				
End Pending	15,108				

(R) - Revised

Data provided by CPCMS

Page 13

Last Modified: October 22, 2019

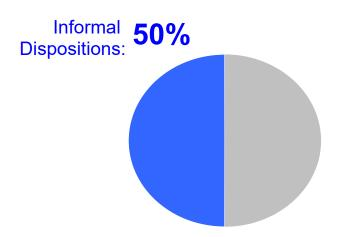
2018 Population Estimate: 12,807,060

No. of Common Pleas Court Judgeships: 457

2018 Juvenile Delinquency - Informal Dispositions

2010 Juverille Dellinquericy	
Pending Consent Decrees	3,052 (R)
Pending Informal Adjustments	1,565 (R)
New Consent Decrees	4,279
New Informal Adjustments	2,533
Warrant Returned	57
Other	390
Cases Informally Disposed	11,876
Warrant Issued	187
Terminated by:	
Consent Decree Completed	3,286
Informal Adjustment Completed	2,136
Consent Decree Revoked	564
Informal Adjustment Program Revoked	67
Other	706
Total Informally Disposed Cases Termin	ated 6,759
End Pending	4,930

(R) - Revised Data provided by CPCMS



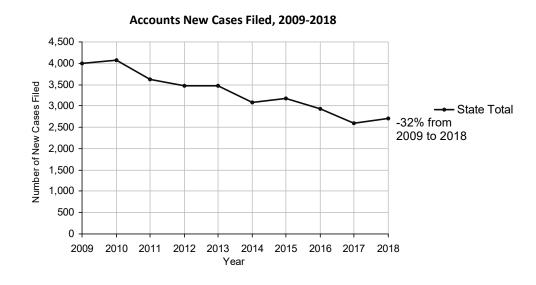
Delinquency Cases are disposed either formally, at a proceeding held before a judge or hearing officer, or informally without a proceeding. Informal dispositions include informal adjustments supervised by a juvenile probation officer; consent decrees agreed upon with the District Attorney after a petition is filed; or other prepetition process by the juvenile probation department.

2018 Population Estimate: 12,807,060

No. of Common Pleas Court Judgeships: 457

2018 A	ccounts	No. of Cases	
Cases Pending 1/1/2018		1,082 ^{(R})
New Cases Filed in 2018 2,706		2,706	
Cases Available for Processing 3,788			
Processed	By:		
	Contested before a Judge	298	11.2%
	Contested before a Non-Judicial Officer	4	0.2%
Uncontested		2,238	84.5%
	Other	110	4.2%
Cases Processed		2,650	100.0%
Cases Pending 12/31/2018		1,138	

(R) - Revised



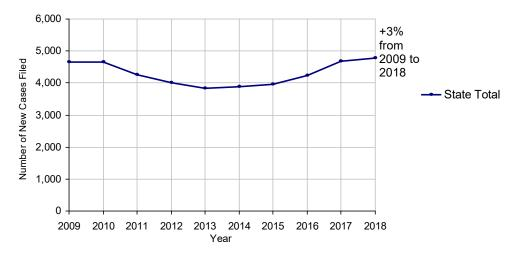
2018 Population Estimate: 12,807,060

No. of Common Pleas Court Judgeships: 457

2018 Adoptions	No. of Cases			
Cases Pending 1/1/2018 1,142 (R)		
New Cases Filed in 2018		4,776		
Cases Available for Processing		5,918		
Processed By:				
Contested before a Judge	Granted	55	1.2%	
	Denied	7	0.1%	
Uncontested	Granted	4,546	96.1%	
	Denied	3	0.1%	
Other		119	2.5%	
Cases Processed		4,730	100.0%	
Cases Pending 12/31/2018		1,188		

(R) - Revised

Adoptions New Cases Filed, 2009-2018



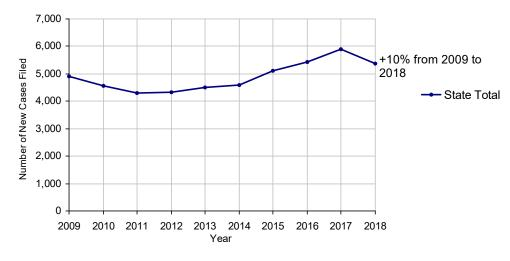
2018 Population Estimate: 12,807,060

No. of Common Pleas Court Judgeships: 457

2018 Relinquishments/Terminations	No. of Cases	
Cases Pending 1/1/2018)
New Cases Filed in 2018 5,380		
Cases Available for Processing 8,096		
Processed By:		
Contested before a Judge	1,206	23.3%
Uncontested	3,532	68.3%
Other	437	8.4%
Cases Processed	5,175	100.0%
Cases Pending 12/31/2018	2,921	

(R) - Revised

Relinquishments/Terminations New Cases Filed, 2009-2018



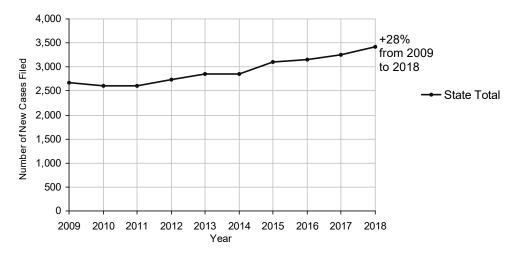
2018 Population Estimate: 12,807,060

No. of Common Pleas Court Judgeships: 457

2018 Appointment of Guardians			
Cases Pen	ding 1/1/2018	895 ^(R)	
New Cases	s Filed in 2018	3,415	
Cases Ava	ilable for Processing 4,310		
Processed	Ву:		
	Contested before a Judge	566	16.1%
	Uncontested	2,441	69.3%
	Other	516	14.6%
Cases Pro	Cases Processed 3,523		100.0%
Cases Per	nding 12/31/2018	787	

(R) - Revised

Appointment of Guardians New Cases Filed, 2009-2018



2018 Population Estimate: 12,807,060

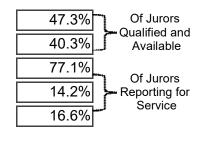
No. of Common Pleas Court Judgeships: 457

2018 Jury Yield and Utilization

Jury Yield Qualification Questionnaires/Summonses Mailed: 1,227,507 96,300 7.8% Returned Undeliverable: В 269,929 C 22.0% Not Responded to: the Number of Prospective Jurors: 140,154 | D 11.4% Disqualified: Of Qualification Questionnaires/ Exempted: 48,580 4.0% Ε Summonses 134,443 11.0% Mailed Excused: Deferred to New Term: 124,738 10.2% G Deferred from Previous Term: 99,820 8.1% Н Total Number of Qualified Jurors Available for Service: 513,183 41.8% I=A-B-C-D-E-F-G+H

Jury Utilization

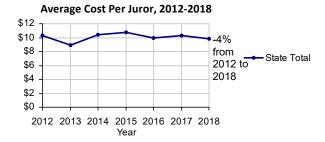
the Number of Jurors: 242,759 Reporting for Service: Told Not to Report for Service: 207,058 Sent to Courtroom for Jury Selection (Voir Dire): 187,273 Utilized in incomplete jury selection: 34,378 Impaneled or Sworn (jurors/alternates): 40,392



Removed for Cause/Hardship: 34,310 Removed by Peremptory Challenge: 31,955

Jury Costs

Total Annual Budget for Juror Operations:	\$12,058,789.00	J
Average Cost Per Juror:	\$9.82	K
K=J/A		

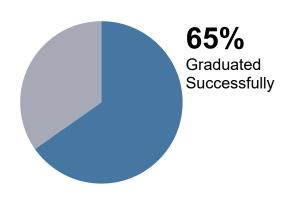


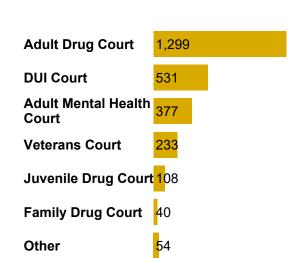
Page 19 Last Modified: September 27, 2019

2018 Problem Solving Courts



Of All Court Participants Discharged:





2,642 Admissions

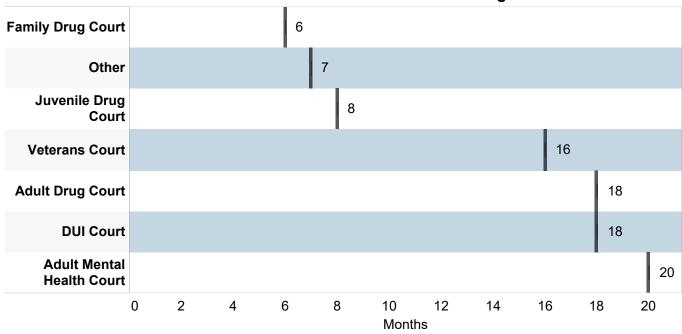
Discharge Reason

		Unsuccessful /New Offense	Unsuccessful /Non- Compliant	Voluntarily Withdrew	Unsuccessful /Absconded	Other	Total Discharges
Adult Drug	759	63	312	53	34	42	1,263
Court	(60.1%)	<i>(5.0%)</i>	<i>(24.7%)</i>	<i>(4.2%)</i>	(2.7%)	(3.3%)	<i>(100.0%)</i>
DUI Court	394	24	47	8	1	28	502
	(78.5%)	(4.8%)	(9.4%)	(1.6%)	(0.2%)	(5.6%)	(100.0%)
Adult Mental	224	27	65	11	5	17	349
Health Court	(64.2%)	(7.7%)	(18.6%)	<i>(</i> 3.2%)	(1.4%)	<i>(4.9%)</i>	(100.0%)
Veterans	207	7	22	6	1	11	254
Court	(81.5%)	(2.8%)	(8.7%)	(2.4%)	(0.4%)	<i>(4.3%)</i>	(100.0%)
Juvenile	55	13	19	4	30	7	128
Drug Court	(43.0%)	<i>(10.2%)</i>	<i>(14.8%)</i>	(3.1%)	(23.4%)	(5.5%)	<i>(100.0%)</i>
Family Drug	12	1	13	1		2	29
Court	<i>(41.4%)</i>	(3.4%)	<i>(44.8%)</i>	(3.4%)		(6.9%)	(100.0%)
Other	24 (58.5%)	3 (7.3%)	11 <i>(26.8%)</i>			3 (7.3%)	41 (100.0%)

Last Modified: September 3, 2019

2018 Problem Solving Courts





Among successful graduates, there was a 80% increase in employment.

Employed (N=1,663)

At 43.7%
Admission (729)

At 78.8%
Discharge (1,310)

16% (422) of all participants have improved in **education level** at discharge.

81% of the employed successful graduates were employed full time:

