20.8%

21.5% 15.0%

> 6.4% 4.1%

8.8% 23.5%

100.0%

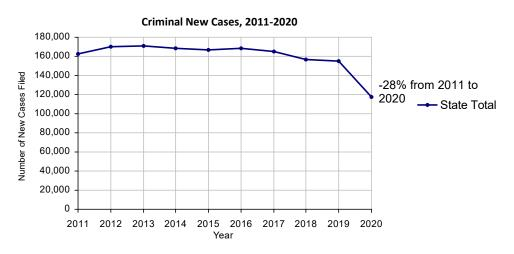
2020 Population: 13,002,700 No. of Common Pleas Court Judgeships: 458

2020 Criminal	No. of Cases			
Cases Pending 1/1/2020	77,166	(R)	-	
New Cases Filed in 2020	117,136			
Reopened Cases	10,043			
Cases Available for Processing	204,345		Age of Pending Cas as of 12/31/2020	es
Processed by:			0-60 Days 18,168	
Withdrawn/Dismissed	8,285	7.1%	61-120 Days 18,748	
Diversionary Disposition*	21,933	18.8%		
Guilty Plea	74,542	63.7%	121-180 Days 13,083	
Non-Jury Trial	1,110	0.9%	181-240 Days 5,586	
Jury Trial	744	0.6%	241-300 Days 3,558	
Inactive	9,311	8.0%	301-360 Days 7,694	
Other	1,050	0.9%	Over 360 Days 20,533	
Total Cases Processed	116,975	100.0%	Total 87,370	
Cases Pending 12/31/2020	87,370			
Cases Awaiting Sentencing	11,587			

	- Revised	ł
(1),	- 17641960	J.

Data provided by CPCMS

* Includes other diversionary programs such as Veterans Court.



2020 Population: 13,002,700 No. of Common Pleas Judgeships: 458

2020 Criminal - New Cases by Offense Type

Case Type	Felony	Misdemeanor	Summary	Total	
Person	10,763	9,741	40	20,544	17.5%
Property	13,665	10,562	81	24,308	20.8%
Drug	7,759	18,190	14	25,963	22.2%
Weapon	3,199	770	10	3,979	3.4%
Public Order	3,275	6,876	119	10,270	8.8%
Motor Vehicle - DWI/DUI	1,475	28,652	12	30,139	25.7%
Motor Vehicle - Other	118	1,270	85	1,473	1.3%
Other	440	14	6	460	0.4%
Total	40,694	76,075	367	117,136	100.0%
	34.7%	64.9%	0.3%	100.0%	

Data provided by CPCMS

Criminal New Cases by Offense	Type, 2011-2020 % Change from
	2011 to 2020
Person	-20.8%
Property	-44.0%
Drug	-7.3%
Weapon	9.3%
Public Order	-35.8%
Motor Vehicle - DWI/DUI	-31.9%
Motor Vehicle - Other	101.8%
Other	95.7%
	2012 2016 2016 2018 2020

Last Modified: August 19, 2021

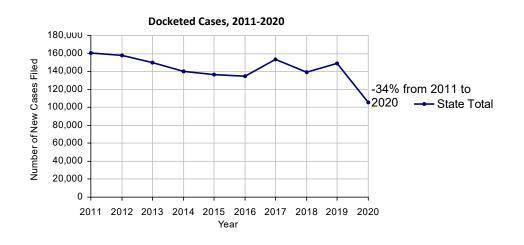
2020 Population: 13,002,700

No. of Common Pleas Court Judgeships: 458

2020 Civil	Civil Action	Other	Total			
Cases Pending 1/1/2020	120,712 ^(R)	84,412 ^{(F}	^{R)} 205,124 ^{(R})		
Docketed Cases	76,617	29,190	105,807			
Arbitration Appeals	788	89	877 '			
Transferred In	552	53	605	Age of Pend	•	S
Returned to Active	2,616	1,096	3,712	as of 12/3		
Cases Available for Processing	201,285	114,840	316,125	(Civil Acti	on Only)	
-		,	••••,•=•	0-6 months	35,791	29.6%
Processed By:				7-12 months	20,601	<mark>17.1%</mark>
Default Judgments	15,068	5,872	20,940	13-18 months	18,330	15.2%
Cases Decided by Arbitration Boar	d 2,794	346	<mark>3,140</mark>	19-24 months	12,525	10.4%
Dispositive Motions	2,382	3,415	5,797	25-30 months	7,259	6.0%
Settlements	23,879	5,806	29,685	31-36 months	5,001	4.1%
Moved to Inactive Status	2,300	1,157	3,457	37-42 months	3,826	3.2%
Transferred/Withdrawn	5,125	1,635	6,760	43-48 months	5,916	4.9%
Dismissed/Discontinued	13,325	7,838	21,163	49-54 months	2,065	1.7%
Administrative Purge	4,225	2,078	6,303	55-60 months	1,579	1.3%
Other	2,873	4,504	7,377	61-66 months	1,519	1.3%
Jury Trial	181	17	198	67-72 months	1,240	1.0%
Non-Jury Trial	404	359	763	Over 72 months	5,168	4.3%
Total Cases Processed	72,556	33,027	105,583	Total	120,820*	100.0%
Cases Pending 12/31/2020	128,729	81,813		*Cumberland and Dela Pending Civil Actions u		

(R) - Revised

*Cumberland and Delaware Counties Age of Pending Civil Actions unavailable at time of publication.



2020 Population:13,002,700No. of Common Pleas Court Judgeships: 458

2020 Civil - Docketed Cases Listed by Case Type

TORT	31,201	29.5%
(does not include mass tort)		
Intentional	711	
Malicious Prosecution	<mark>63</mark>	
Motor Vehicle	18,777	
Nuisance	<mark>92</mark>	
Premise Liability	5,805	
Product Liability	<mark>445</mark>	
Slander/Libel/Defamation	194	
Other	<mark>5,114</mark>	
MASS TORT	1,980	1.9%
Asbestos	329	
Tobacco	0	
Toxic Tort - DES	0	
Toxic Tort - Implant	0	
Toxic Waste	0	
Other	1,651	
PROFESSIONAL LIABILITY	1,959	1.9%
Dental	57	
Legal	<mark>145</mark>	
Medical Malpractice	1,476	
Other	281	
CONTRACT	39,726	37.5%
(does not include judgments)		
Buyer Plaintiff	4,301	
Debt Collection: Credit Card	<mark>18,750</mark>	
Debt Collection: Other	8,539	
Employment Dispute:Discrimination	<mark>123</mark>	
Employment Dispute: Other	392	
Other	7,621	
Of the Docketed Cases:		
Pro Se Filings: 4,825 4.6%	Class	Action Suits

REAL PROPERTY	14,290	13.5%
Ejectment*	1,547	
Eminent Domain/Condemnation*	<mark>473</mark>	
Ground Rent	15	
Landlord/Tenant Dispute	1,736	
Mortgage Foreclosure:		
Residential*	6,715	
Commercial*	479	
Partition of Real Property*	<mark>310</mark>	
Quiet Title*	1,712	
Other*	<mark>1,303</mark>	
CIVIL APPEALS	8,899	8.4%
- Administrative Agencies		
Board of Assessment*	3,848	
Board of Elections*	271	
Dept. of Transportation*	2,808	
Zoning Board*	206	
Statutory Appeal - Other*	272	
Other*	1,494	
MISCELLANEOUS	7,752	7.3%
Common Law/		
Statutory Arbitration*	155	
Declaratory Judgment*	590	
Mandamus*	72	
Non-Domestic Relations		
Restraining Order*	<mark>368</mark>	
Quo Warranto*	6	
Replevin*	<mark>553</mark>	
Other*	6,008	
TOTAL DOCKETED CASES:	105,807	100.0%
190 0.2% MDJ Appea	als: 4,70	2 4.4%

*Civil Other

2020 Population: 13,002,700

No. of Common Pleas Court Judgeships: 458

2020 Protection From Abuse	No. of Petitions	6
Cases Pending 1/1/2020	9,836	R)
New Cases Filed in 2020	35,993	
Of these, Petitions Requesting Temporary Orders: 35,526* (98.7%)		
Temporary Orders DENIED: 3,861 (10.9%), Temporary Orders GRANTED: 31,615 (89.0%	6)	
Cases Available for Processing	45,829	
Processed By:		
Temporary Order DENIED After Ex Parte Hearing and No Evidentiary Hearing Scheduled	1,753	5.1%
Temporary Order DISMISSED After Evidentiary Hearing and No Final Order Entered	2,191	6.3%
Final Order DENIED After Evidentiary Hearing Before a Judge or a Judicial Officer	1,691	4.9%
Final Order GRANTED After Evidentiary Hearing Before a Judge or a Judicial Officer	6,254	18.1%
Plaintiff Did Not Appear For Evidentiary Hearing	8,705	25.2%
Final Order by STIPULATION OR AGREEMENT Between the Parties	5,495	15.9%
Petition WITHDRAWN by Plaintiff	8,255	23.9%
TRANSFERRED to Another Jurisdiction	17	<0.1%
Other	149	0.4%
Cases Processed	34,510	100.0%
Cases Pending 12/31/2020	11,319	

(R) - Revised

*Mercer and Huntingdon Counties: The combined number of Temporary Orders Denied and Granted does NOT equal the number of Petitions Requesting Temporary Orders due to petitions that decide not to proceed prior to an initial hearing.



2020 Population: 13,002,700 No. of Common Pleas Court Judgeships: 458

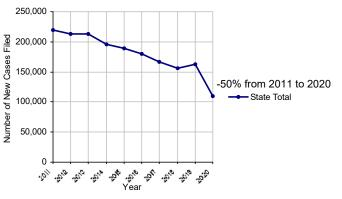
2020 Spousal & Child Support	No. of Petition	s
Cases Pending 1/1/2020	49,799	
New Cases Filed in 2020	109,522	
Dockets Transferred In (+)	2,113	
Dockets Transferred Out (-)	1,554	
Cases Available for Processing	159,880	
Processed By:		
Judge	4,182	3.7%
Intake Officer	98,867	87.2%
Hearing Officer	10,238	9.0%
Other	79	0.1%
Cases Processed	113,366	100.0%
Cases Pending 12/31/2020	46,514	

Data provided by PACSES

2020 Paternity	No. of Cases	
Acknowledgements Filed:		
Non-Domestic Relations Section	11,290	82.4%
During Conference	1,566	11.4%
Non-Stipulated (post genetic test)	135	1.0%
Pre-Trial Conference	716	5.2%
Total	13,707	100.0%
Established:		
Stipulated by Genetic Tests	1,364	27.5%
Default - Father Failed to Appear	880	17.8%
Adjudication by Court Proceeding	71	1.4%
Out of State	2,639	53.3%
Total	4,954	100.0%
Cases Pending 12/31/2020	13,225	

Data provided by PACSES

Spousal & Child Support New Cases Filed, 2011-2020



DEFINITIONS:

ACKNOWLEDGEMENTS FILED:

NON-DOMESTIC RELATIONS SECTION: The voluntary Acknowledgement of Paternity by the alleged father. DURING CONFERENCE: The alleged father signed the Acknowledgement of Paternity-Waiver of Trial (PE-010) at the initial child support conference.

NON-STIPULATED (POST GENETIC TEST): The alleged father signed the Acknowledgement of Paternity-Waiver of Trial after genetic tests were conducted and resulted in the alleged father being determined to be the biological father. PRE-TRIAL CONFERENCE: The alleged father signed the Acknowledgement of Paternity-Waiver of Trial at the pre-trial conference.

ESTABLISHED:

STIPULATED BY GENETIC TESTS: The alleged father requested genetic tests and signed a stipulation that if the test results had a 99% or higher probability of paternity then the alleged father would be stipulated as the biological father of the child.

DEFAULT - FATHER FAILED TO APPEAR: The alleged father failed to appear after being served for either a support conference, hearing, or genetic test and a default paternity order was entered by the court.

ADJUDICATION BY COURT PROCEEDING: The alleged father was determined to be the biological father of the child through a court proceeding.

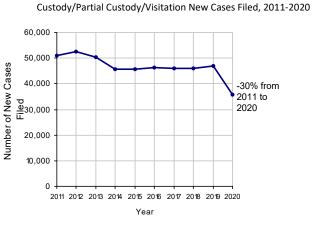
OUT OF STATE: Paternity was established in another state, "Out of state only".

2020 Population: 13,002,700

No. of Common Pleas Court Judgeships: 458

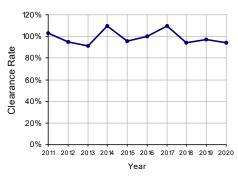
2020 Custody/Partial Custody/Visitation	No. of Petitions	
Cases Pending 1/1/2020	37,490 ^(R)	
New Cases Filed in 2020	35,767	
Cases Available for Processing	73,257	
Processed By:		
Judge	11,955	35.5%
Non-Judicial Officer	15,971	47.4%
Other	5,744	17.1%
Cases Processed	33,670	100.0%
Cases Pending 12/31/2020	39,587	

(R) - Revised

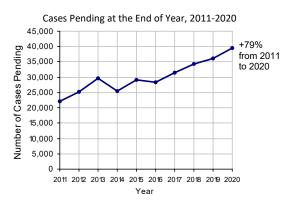


---- State Total

Clearance Rate, 2011-2020



Note: Clearance Rate = Cases Processed / New Cases Filed

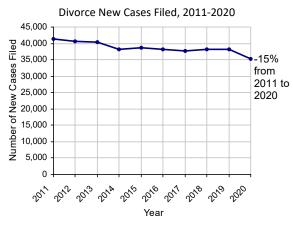


2020 Population: 13,002,700

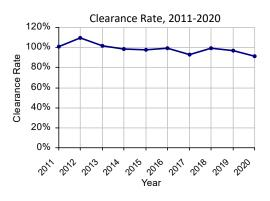
No. of Common Pleas Court Judgeships: 458

2020 Divorce	No. of Petitions	
Cases Pending 1/1/2020	75,091 ^(R)	
New Cases Filed in 2020	35,232	
Cases Available for Processing	110,323	
Processed By:		
Contested Before a Judge	1,730	5.4%
Contested Before a Non-Judicial Officer	1,078	3.3%
Uncontested	26,410	82.1%
Other	2,782	8.6%
Cases Processed	32,185	100.0%
Cases Pending 12/31/2020	78,138	

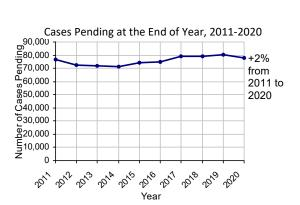
(R) - Revised



- State Total



Note: Clearance Rate = Cases Processed / New Cases Filed

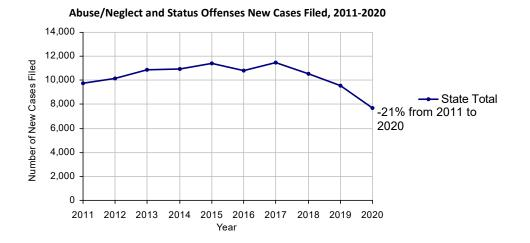


2020 Population: 13,002,700

No. of Common Pleas Court Judgeships: 458

2020 Juvenile Dependency - Petitions Pending Adjudication						
	Abuse/ Neglect	Status Offenses	Total			
Cases Pending 1/1/2020	1,162	60	1,222 ^{(F}			
New Petitions Filed in 2020	7,402	281	7,683			
Other	1,498	40	1,538			
Total Petitions Available for Processing	10,062	381	10,443			
Processed by:						
Adjudicated Dependent						
Judge	4,924	143	5,067			
Juvenile Court Hearing Officer	1,739	67	1,806			
Adjudicated NOT Dependent						
Judge	451	6	457			
Juvenile Court Hearing Officer	98	6	104			
Withdrawn/Dismissed/Inactive	998	82	1,080			
Other	394	25	419			
Total Petitions Processed	8,604	329	8,933			
Cases Pending 12/31/2020	1,458	52	1,510			

(R) - Revised Data provided by CPCMS



2020 Population:13,002,700No. of Common Pleas Court Judgeships: 458

2020 Juvenile Dependency - Adjudicated Dependent Inventory						
	Abuse/ Neglect		Status Offenses	i	Total	
Cases Pending 1/1/2020	18,357		504		18,861	R)
New Adjudicated Dependent Cases	6,663		210		6,873	
Other	149		6		155	
Total Adjudicated Dependent Cases	25,169		720		25,889	
Court Supervision Terminated:						
Family Reunification	2,303	29.0%	75	26.6%	2,378	28.9%
Adoption	1,930	24.3%	12	4.3%	1,942	23.6%
Placement with a Relative/Guardian	2,363	29.8%	124	44.0%	2,487	30.3%
Aged Out	933	11.8%	58	20.6%	991	12.1%
Other Permanency Outcomes*	136	1.7%	6	2.1%	142	1.7%
Other**	271	3.4%	7	2.5%	278	3.4%
Total Adjudicated Dependent Cases Terminated	7,936	100.0%	282	100.0%	8,218	100.0%
Cases Pending 12/31/2020	17,233		438		17,671	

(R) - Revised

Data provided by CPCMS

* Other Permanency Outcomes include: adjudicated delinquent, death due to natural causes, emancipation, permanent living arrangement, and parent has come forward.

** Other includes cases where court supervision is terminated due to transfer out of jurisdiction, withdrawal and administrative closure.

2020 Population: 13,002,700

No. of Common Pleas Court Judgeships: 458

2020 Juvenile Delinquency - Cases Pending Disposition

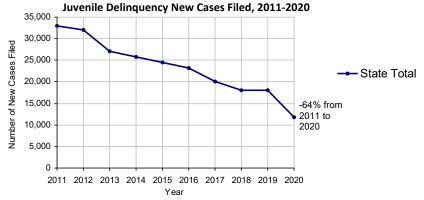
Begin Pending	6,873 ^(R)
New Cases	11,862
Consent Decree Revoked	358
Informal Adjustment Program Revoked	59
Alternative Program Revoked	0
Warrant Returned	957
Other	1,551
Total Cases Available for Disposition	21,660
Warrant Issued	1,168
Disposed by:	
Adjudicated Delinquent by a Judge	4,178
Adjudicated Delinquent by a Juvenile	640
Court Hearing Officer	613
Consent Decree Entered	2,943
Informal Adjustment Program Entered*	2,043
Warned and Counseled (Pre-Petition)	487
Dismissed/Withdrawn/Transferred	3,303
Transferred to Criminal Court	32
Other	938
Total Cases Disposed*	14,537

End Pending

5,955

Data provided by CPCMS (R) - Revised

*Includes cases disposed pre-petition due to juveniles' participation in Alternative Programs, including Youth Aid Panels.



2020 Population: 13,002,700 No. of Common Pleas Judgeships: 458

2020 Delinquency - New Cases by Offense Type

Case Type	Felony	Misdemeanor	Summary	Total	
Person	1,787	2,148	6	3,941	33.2%
Property	1,960	1,592	10	3,562	30.0%
Drug	423	1,586	0	2,009	16.9%
Weapon	331	250	0	581	4.9%
Public Order	247	879	277	1,403	11.8%
Motor Vehicle - DWI/DUI	0	221	0	221	1.9%
Motor Vehicle - Other	4	8	3	15	0.1%
Other	97	18	15	130	1.1%
Total	4,849 <i>40.9%</i>	6,702 56.5%	311 2.6%	11,862 <i>100.0%</i>	100.0%

Data provided by CPCMS

Delinquency New Cases by Offense Type,					
2017-2020				Change fro 017 to 2020	m
Person				-44.3%	
Property				-38.0%	
Drug				-44.0%	
Weapon				-34.4%	
Public Order				-32.0%	
Motor Vehicle - DWI/DUI				-39.8%	
Motor Vehicle - Other				<u>-79</u> .7%	
Other		<u> </u>		-56.2%	
	2017	2018	2019	2020	

Last Modified: August 19, 2021

2020 Population: 13,002,700

No. of Common Pleas Court Judgeships: 458

2020 Juvenile Delinquency - Formal Dispositions

Begin Pending	12,911 (R
Adjudicated Delinquent by a Judge	4,178
Adjudicated Delinquent by a Juvenile	
Court Hearing Officer	613
Warrant Returned	1,706
Other	313
Total Adjudicated Delinquent Cases	19,721
Warrant Issued	1,920
Court Supervision Terminated:	
Conditions Satisfied	5,240
Compelling Reasons	765
Reached Age 21	486
Transferred to Another Juvenile Court	12
Other	427
Total Adjudicated Delinquent Cases	
Terminated	6,930
End Pending	10,871
(R) - Revised	
Other Total Adjudicated Delinquent Cases Terminated End Pending	427 6,930

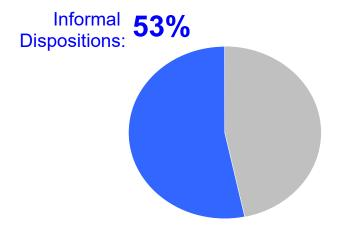
Data provided by CPCMS

2020 Population: 13,002,700

No. of Common Pleas Court Judgeships: 458

2020 Juvenile Delinquency - Informal Dispositions			
Pending Consent Decrees	2,882 (F		
Pending Informal Adjustments	1,743 ^{(F}		
New Consent Decrees	2,943		
New Informal Adjustments	1,784		
Warrant Returned	46		
Other	316		
Cases Informally Disposed	9,714		
Warrant Issued	123		
Terminated by:			
Consent Decree Completed	2,696		
Informal Adjustment Completed	1,643		
Consent Decree Revoked	358		
Informal Adjustment Program Revoked	59		
Other	648		
Total Informally Disposed Cases Terminated	5,404		
End Pending	4,187		

(R) - Revised Data provided by CPCMS



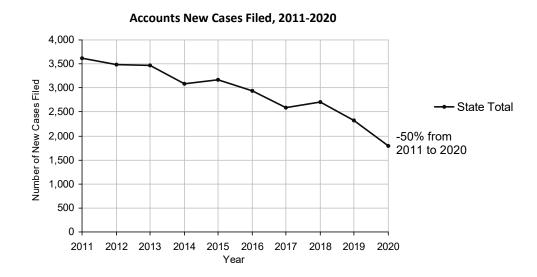
Delinquency Cases are disposed either formally, at a proceeding held before a judge or hearing officer, or informally without a proceeding. Informal dispositions include informal adjustments supervised by a juvenile probation officer; consent decrees agreed upon with the District Attorney after a petition is filed; or other prepetition process by the juvenile probation department.

2020 Population: 13,002,700

No. of Common Pleas Court Judgeships: 458

2020 Accounts	No. of Cases	
Cases Pending 1/1/2020	1,178 ^{(R}	.)
New Cases Filed in 2020	1,796	
Cases Available for Processing 2,974		
Processed By:		
Contested before a Judge	166	9.2%
Contested before a Non-Judicial Officer	6	0.3%
Uncontested	1,565	86.4%
Other	75	4.1%
Cases Processed	1,812	100.0%
Cases Pending 12/31/2020	1,162	

(R) - Revised

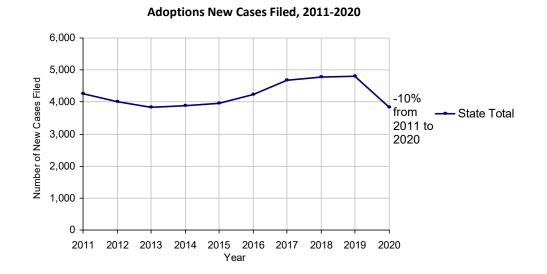


2020 Population: 13,002,700

No. of Common Pleas Court Judgeships: 458

2020 Adoptions	No. of Cases		
Cases Pending 1/1/2020		1,162 ^{(R}	.)
New Cases Filed in 2020		3,830	
Cases Available for Processing		4,992	
Processed By:			
Contested before a Judge	Granted	58	1.6%
	Denied	4	0.1%
Uncontested	Granted	3,481	96.1%
	Denied	4	0.1%
Other		76	2.1%
Cases Processed		3,623	100.0%
Cases Pending 12/31/2020		1,369	

(R) - Revised

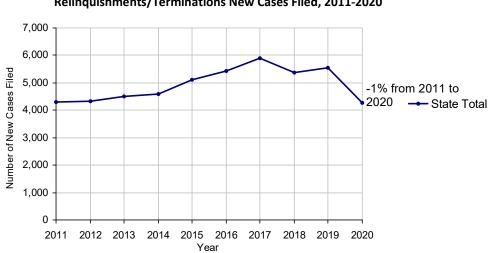


Last Modified: October 5, 2021

2020 Population: 13,002,700 No. of Common Pleas Court Judgeships: 458

2020 Relinquishments/Terminations	No. of Cases	
Cases Pending 1/1/2020	3,081 ^{(R})
New Cases Filed in 2020	4,272	
Cases Available for Processing 7,353		
Processed By:		
Contested before a Judge	881	22.6%
Uncontested	2,688	69.0%
Other	327	8.4%
Cases Processed	3,896	100.0%
Cases Pending 12/31/2020	3,457	

(R) - Revised



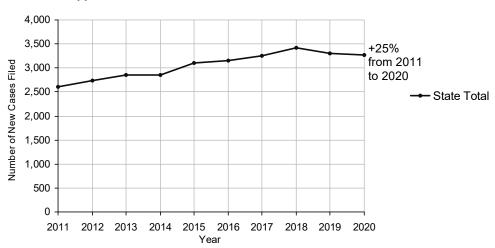
Relinquishments/Terminations New Cases Filed, 2011-2020

2020 Population: 13,002,700

No. of Common Pleas Court Judgeships: 458

2020 Appointment of Guardians	No. of Cases		
Cases Pending 1/1/2020	966 ^{(R})	
New Cases Filed in 2020	3,263		
Cases Available for Processing 4,229			
Processed By:			
Contested before a Judge	391	13.0%	
Uncontested	2,259	75.4%	
Other	348	11.6%	
Cases Processed	2,998	100.0%	
Cases Pending 12/31/2020	1,231		

(R) - Revised

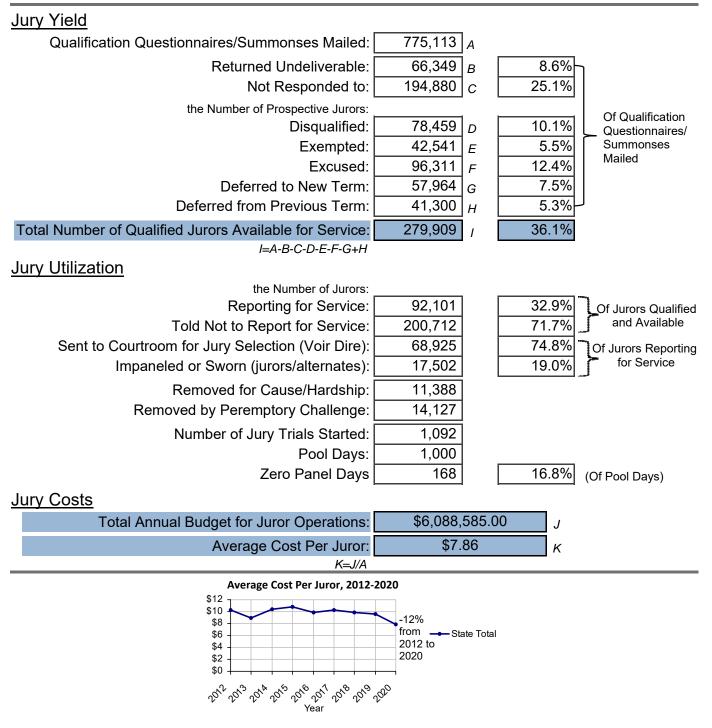


Appointment of Guardians New Cases Filed, 2011-2020

2020 Population: 13,002,700

No. of Common Pleas Court Judgeships: 458

2020 Jury Yield and Utilization

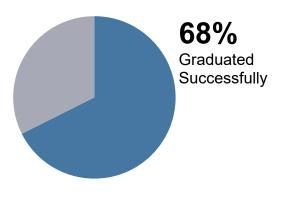


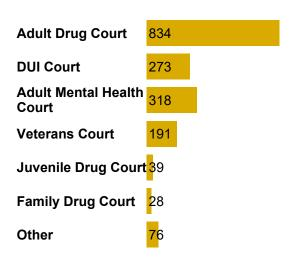
2020 Problem Solving Courts

2,192 Discharges



Of All Court Participants Discharged:



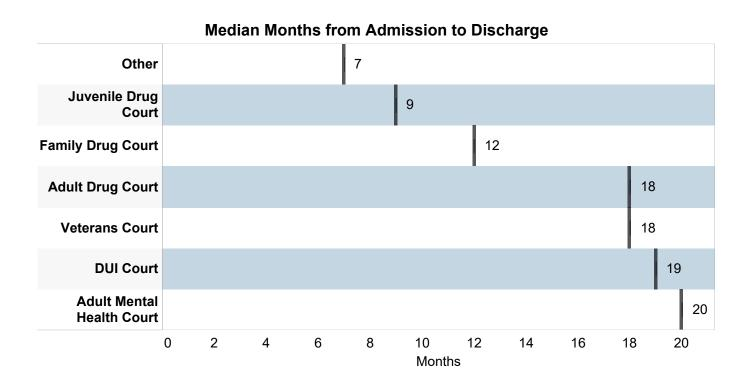


1,759 Admissions

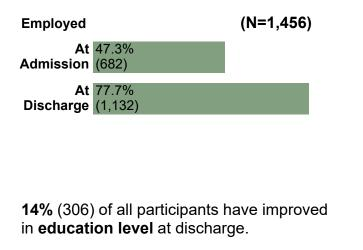
Discharge Reason

		Unsuccessful /New Offense	Unsuccessful /Non- Compliant	Voluntarily Withdrew	Unsuccessful /Absconded	Other	Total Discharges
Adult Drug	695	40	187	38	65	65	1,090
Court	(63.8%)	(3.7%)	(17.2%)	<i>(3.5%)</i>	(6.0%)	(6.0%)	<i>(100.0%)</i>
DUI Court	276	4	27	4	3	24	338
	(81.7%)	(1.2%)	(8.0%)	(1.2%)	(0.9%)	(7.1%)	(100.0%)
Adult Mental	221	8	45	6	7	37	324
Health Court	(68.2%)	(2.5%)	(13.9%)	(1.9%)	(2.2%)	(11.4%)	(100.0%)
Veterans	204	6	25	13	3	17	268
Court	(76.1%)	(2.2%)	(9.3%)	<i>(4.9%)</i>	(1.1%)	(6.3%)	(100.0%)
Juvenile	41	1	10	1	7	12	72
Drug Court	(56.9%)	(1.4%)	<i>(13.9%)</i>	(1.4%)	(9.7%)	(16.7%)	(100.0%)
Family Drug	7	1	14	4		1	27
Court	(25.9%)	<i>(3.7%)</i>	<i>(51.9%)</i>	(14.8%)		(3.7%)	(100.0%)
Other	38	4	14	1	11	5	73
	(52.1%)	(5.5%)	(19.2%)	<i>(1.4%)</i>	(15.1%)	(6.8%)	(100.0%)

2020 Problem Solving Courts



Among successful graduates, there was a 66% increase in employment.



82% of the employed successful graduates were employed full time:

