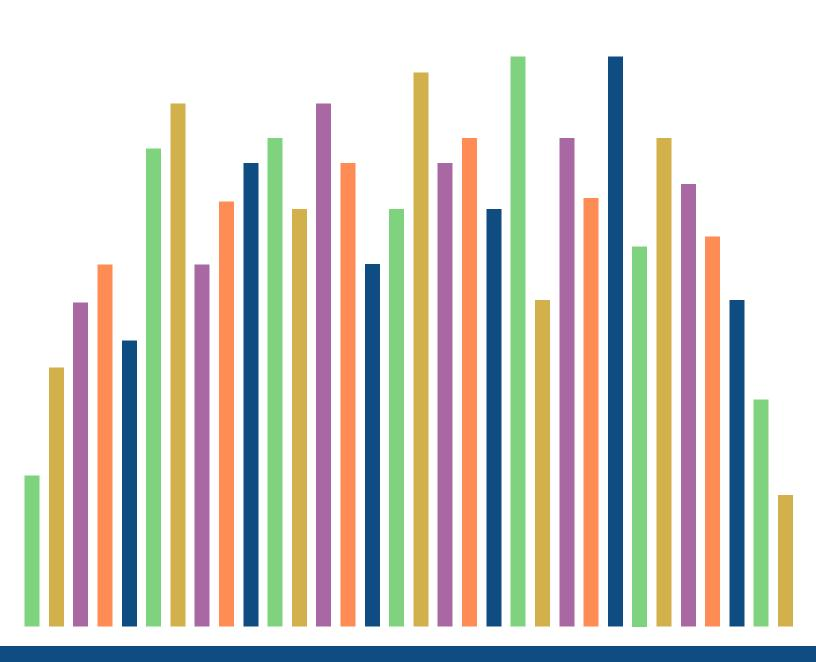
2021 Court of Common Pleas Caseload Statistics for

Pennsylvania Caseload Statistics





We are pleased to provide you with a copy of the 2020 Statewide Caseload Display pages. They can also be viewed on the AOPC webpage at www.pacourts.us in the *News & Statistics* section under *Research & Statistics*.

Should you have any questions or comments, please do not hesitate to contact me at 717.231.3300.

Sincerely,

Andrew Ginder

Caseload Statistics Analyst

Department of Research and Statistics

Table of Contents

CPCMS Criminal	Page 1
CPCMS Criminal - New Cases by Case Type	Page 2
Civil	Page 3
Civil - Docketed Cases Listed by Case Type	Page 4
Protection From Abuse	Page 5
Spousal & Child Support and Paternity	Page 6
Custody/Partial Custody/Visitation	Page 7
Divorce	Page 8
Juvenile Dependency - Active Dependent Inventory	Page 9
Juvenile Dependency - Adjudicated Dependent Inventory	Page 10
Juvenile Delinquency - Cases Pending Disposition	Page 11
Juvenile Delinquency - New Cases by Case Type	Page 12
Juvenile Delinquency - Formal Dispositions	Page 13
Juvenile Delinquency - Informal Dispositions	Page 14
Accounts	Page 15
Adoptions	Page 16
Relinquishments/Terminations	Page 17
Appointment of Guardians	Page 18
Jury Yield and Utilization	Page 19
Problem Solving Courts	Pages 20-2

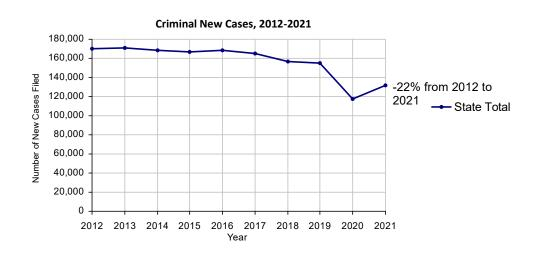
2021 Population estimate: 12,964,056

No. of Common Pleas Court Judgeships: 458

2021 Criminal	No. of Cases	
Cases Pending 1/1/2021	87,108	R)
New Cases Filed in 2021	131,869	
Reopened Cases	10,417	
Cases Available for Processing	229,394	
Processed by:		
Withdrawn/Dismissed	10,604	7.7%
Diversionary Disposition	21,626	15.7%
Guilty Plea	89,635	64.9%
Non-Jury Trial	1,618	1.2%
Jury Trial	1,151	0.8%
Inactive	12,265	8.9%
Other	1,178	0.9%
Total Cases Processed	138,077	100.0%
Cases Pending 12/31/2021	91,317	
Cases Awaiting Sentencing	6,832	

Age of Per as of 12	nding Case 2/31/2021	es
0-60 Days	20,614	22.6%
61-120 Days	16,124	17.7%
121-180 Days	11,744	12.9%
181-240 Days	9,528	10.4%
241-300 Days	8,032	8.8%
301-360 Days	4,861	5.3%
Over 360 Days	20,414	22.4%
Total	91,317	100.0%

(R) - Revised Data provided by CPCMS



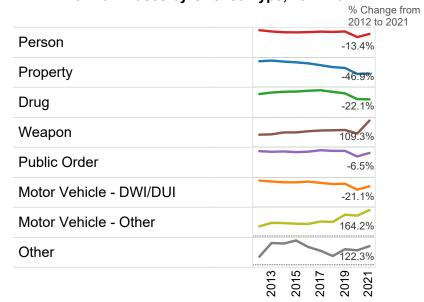
2021 Population Estimate: 12,964,056 No. of Common Pleas Judgeships: 458

2021 Criminal - New Cases by Offense Type

Case Type	Felony	Misdemeanor	Summary	Total	
Person	13,234	10,336	42	23,612	17.9%
Property	14,687	10,074	63	24,824	18.8%
Drug	8,781	16,829	13	25,623	19.4%
Weapon	6,622	1,048	6	7,676	5.8%
Public Order	4,048	7,807	77	11,932	9.0%
Motor Vehicle - DWI/DUI	1,873	33,864	10	35,747	27.1%
Motor Vehicle - Other	176	1,580	112	1,868	1.4%
Other	572	10	5	587	0.4%
Total	49,993 37.9%	81,548 <i>61.8%</i>	328 0.2%	131,869 <i>100.0%</i>	100.0%

Data provided by CPCMS

Criminal New Cases by Offense Type, 2012-2021



Last Modified: August 10, 2022 Page 2

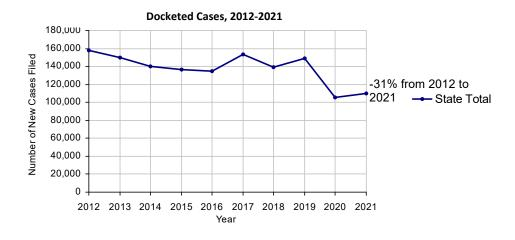
2021 Population estimate: 12,964,056

No. of Common Pleas Court Judgeships: 458

2021 Civil	Civil Action	Other	Total			
Cases Pending 1/1/2021	129,199 ^(R)	82,387 (F	R) 211,586 (R)		
Docketed Cases	81,258	28,495	109,753			
Arbitration Appeals	1,026	116	1,142		l: 0	
Transferred In	537	84	621	Age of Pend	•	es
Returned to Active	3,374	1,350	4,724	as of 12/3		
Cases Available for Processing	215,394	112,432	327,826	(Civil Acti	on Only)	
Dragged Dry	•	·	·	0-6 months	33,624	27.3%
Processed By:				7-12 months	20,667	<mark>16.8%</mark>
Default Judgments	20,227	5,199	25,426	13-18 months	16,456	13.4%
Cases Decided by Arbitration Boar	d 4,052	512	4,564	19-24 months	11,867	9.6%
Dispositive Motions	2,780	3,228	6,008	25-30 months	10,095	8.2%
Settlements	28,299	7,495	35,794	31-36 months	6,876	5.6%
Moved to Inactive Status	1,065	349	1,414	37-42 months	3,979	3.2%
Transferred/Withdrawn	6,044	1,384	7,428	43-48 months	3,152	2.6%
Dismissed/Discontinued	15,006	5,761	20,767	49-54 months	2,640	2.1%
Administrative Purge	6,696	5,062	11,758	55-60 months	5,307	4.3%
Other	4,613	4,211	8,824	61-66 months	1,669	1.4%
Jury Trial	265	22	287	67-72 months	1,142	0.9%
Non-Jury Trial	422	643	1,065	Over 72 months	5,743	4.7%
Total Cases Processed	89,469	33,866	123,335	Total	123,217 [*]	100.0%
Cases Pending 12/31/2021	125,925	78,566		*Butler and Monroe Co Pending Civil Actions u		

(R) - Revised

*Butler and Monroe Counties Age of Pending Civil Actions unavailable at time or publication.



2021 Population estimate: 12,964,056

Toxic Waste

Other

No. of Common Pleas Court Judgeships: 458

2021 Civil - Docketed Cases Listed by Case Type

TORT	29,657	27.0%	REAL PROPERTY	13,135	12.0%
(does not include mass tort)			Ejectment*	1,649	
Intentional	633		Eminent Domain/Condemnation*	616	
Malicious Prosecution	58		Ground Rent	10	
Motor Vehicle	18,113		Landlord/Tenant Dispute	2,771	
Nuisance	70		Mortgage Foreclosure:	2,111	
Premise Liability	5,304		Residential*	4,230	
Product Liability	524		Commercial*	430	
Slander/Libel/Defamation	220		Partition of Real Property*	374	
Other	4,735		Quiet Title*	1,709	
MASS TORT	1,441	1.3%	Other*	1,346	
Asbestos	363		CIVIL APPEALS	11,217	10.2%
Tobacco	1		- Administrative Agencies		
Toxic Tort - DES	0		Board of Assessment*	5,237	
Toxic Tort - Implant	1		Board of Elections*	196	

1

1,075

Zoning Board*

Other*

Replevin*

Other*

Dept. of Transportation*

Statutory Appeal - Other*

PROFESSIONAL LIABILITY	1,924	1.8%
Dental	45	
Legal	141	
Medical Malpractice	1,460	
Other	278	
CONTRACT	45,455	41.4%
(does not include judgments)		
Puvor Dlointiff	1 105	

PROFESSIONAL LIABILITY

CONTRACT	
CONTRACT	45,455
(does not include judgments)	
Buyer Plaintiff	1,185
Debt Collection: Credit Card	26,068
Debt Collection: Other	9,727
Employment Dispute:Discrimination	143
Employment Dispute: Other	339
Other	7,993

MISCELLANEOUS	6,924	6.3%
Common Law/		
Statutory Arbitration*	118	
Declaratory Judgment*	619	
Mandamus*	97	
Non-Domestic Relations		
Restraining Order*	456	
Quo Warranto*	6	

196

332

378

560 5,068

1,769

3,305

TOTAL DOCKETED CASES: 109,753 100.0%

Of the Docketed Cases:

Pro Se Filings: Class Action Suits 6,610 6.0% 338 0.3% MDJ Appeals: 6,237 5.7%

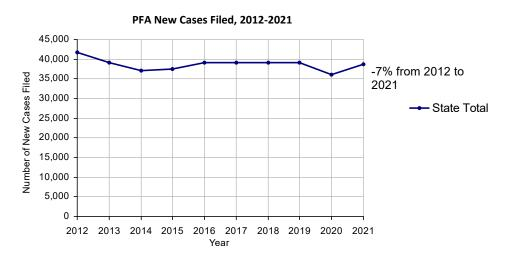
^{*}Civil Other

2021 Population estimate: 12,964,056

No. of Common Pleas Court Judgeships: 458

2021 Protection From Abuse	No. of Petitions	s
Cases Pending 1/1/2021	11,276	R)
New Cases Filed in 2021	38,765	
Of these, Petitions Requesting Temporary Orders: 38,321* (98.9%)		
Temporary Orders DENIED: 3,981 (10.4%), Temporary Orders GRANTED: 34,340 (89.6%)	6)	
Cases Available for Processing	50,041	
Processed By:		
Temporary Order DENIED After Ex Parte Hearing and No Evidentiary Hearing Scheduled	1,957	5.2%
Temporary Order DISMISSED After Evidentiary Hearing and No Final Order Entered	2,394	6.3%
Final Order DENIED After Evidentiary Hearing Before a Judge or a Judicial Officer	1,962	5.2%
Final Order GRANTED After Evidentiary Hearing Before a Judge or a Judicial Officer	7,165	18.9%
Plaintiff Did Not Appear For Evidentiary Hearing	9,469	25.0%
Final Order by STIPULATION OR AGREEMENT Between the Parties	6,183	16.3%
Petition WITHDRAWN by Plaintiff	8,544	22.5%
TRANSFERRED to Another Jurisdiction	25	0.1%
Other	206	0.5%
Cases Processed	37,905	100.0%
Cases Pending 12/31/2021	12,136	

(R) - Revised



Page 5

2021 Population estimate: 12,964,056

No. of Common Pleas Court Judgeships: 458

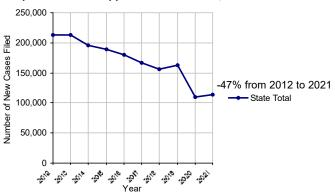
2021 Spousal & Child Support	No. of Petitions	5
Cases Pending 1/1/2021	46,514	
New Cases Filed in 2021	113,351	
Dockets Transferred In (+)	2,156	
Dockets Transferred Out (-)	1,831	
Cases Available for Processing	160,190	
Processed By:		
Judge	4,208	3.7%
Intake Officer	97,172	85.1%
Hearing Officer	12,633	11.1%
Other	110	0.1%
Cases Processed	114,123	100.0%
Cases Pending 12/31/2021	46,067	

Data provided by PACSES

2021 Paternity	No. of Cases	
Acknowledgements Filed:		
Non-Domestic Relations Section	12,302	82.1%
During Conference	1,528	10.2%
Non-Stipulated (post genetic test)	124	0.8%
Pre-Trial Conference	1,038	6.9%
Total	14,992	100.0%
Established:		
Stipulated by Genetic Tests	1,797	28.3%
Default - Father Failed to Appear	1,294	20.3%
Adjudication by Court Proceeding	118	1.9%
Out of State	3,152	49.6%
Total	6,361	100.0%
Cases Pending 12/31/2021	11,480	

Data provided by PACSES





DEFINITIONS:

ACKNOWLEDGEMENTS FILED:

NON-DOMESTIC RELATIONS SECTION: The voluntary Acknowledgement of Paternity by the alleged father. DURING CONFERENCE: The alleged father signed the Acknowledgement of Paternity-Waiver of Trial (PE-010) at the initial child support conference.

NON-STIPULATED (POST GENETIC TEST): The alleged father signed the Acknowledgement of Paternity-Waiver of Trial after genetic tests were conducted and resulted in the alleged father being determined to be the biological father. PRE-TRIAL CONFERENCE: The alleged father signed the Acknowledgement of Paternity-Waiver of Trial at the pre-trial conference.

ESTABLISHED:

STIPULATED BY GENETIC TESTS: The alleged father requested genetic tests and signed a stipulation that if the test results had a 99% or higher probability of paternity then the alleged father would be stipulated as the biological father of the child.

DEFAULT - FATHER FAILED TO APPEAR: The alleged father failed to appear after being served for either a support conference, hearing, or genetic test and a default paternity order was entered by the court.

ADJUDICATION BY COURT PROCEEDING: The alleged father was determined to be the biological father of the child through a court proceeding.

OUT OF STATE: Paternity was established in another state, "Out of state only".

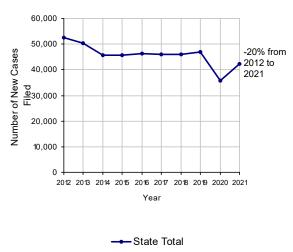
2021 Population Estimate: 12,964,056

No. of Common Pleas Court Judgeships: 458

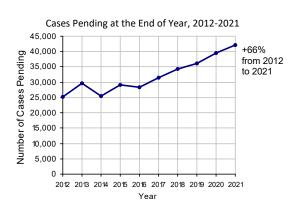
2021 Custody/Partial Custody/Visitation	No. of Petitions	
Cases Pending 1/1/2021	39,607 (R)	
New Cases Filed in 2021	42,240	
Cases Available for Processing	81,847	
Processed By:		
Judge	14,189	35.7%
Non-Judicial Officer	18,463	46.5%
Administrative Review/Purge	311	0.8%
Other	6,738	17.0%
Cases Processed	39,701	100.0%
Cases Pending 12/31/2021	42,146	

(R) - Revised





Note: Clearance Rate = Cases Processed / New Cases Filed

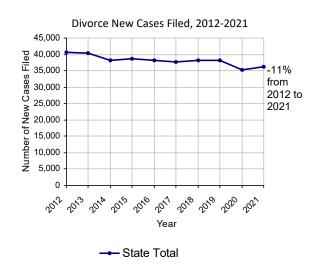


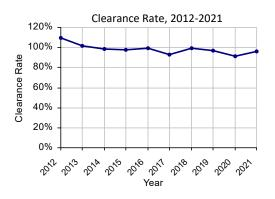
2021 Population estimate: 12,964,056

No. of Common Pleas Court Judgeships: 458

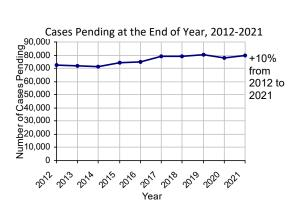
2021 Divorce	No. of Petitions	
Cases Pending 1/1/2021	78,141 ^(R)	
New Cases Filed in 2021	36,319	
Cases Available for Processing	114,460	
Processed By:		
Contested Before a Judge	2,016	5.8%
Contested Before a Non-Judicial Officer	1,315	3.8%
Uncontested	28,761	82.6%
Administrative Review/Purge	1,298	3.7%
Other	1,444	4.1%
Cases Processed	34,834	100.0%
Cases Pending 12/31/2021	79,626	

(R) - Revised





Note: Clearance Rate = Cases Processed / New Cases Filed



Last Modified: September 23, 2022 Page 8

2021 Population estimate: 12,964,056

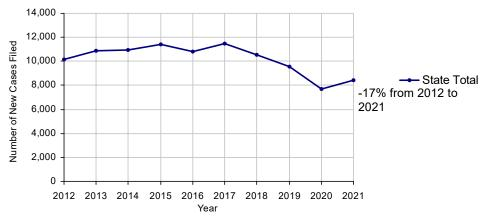
No. of Common Pleas Court Judgeships: 458

2021 Juvenile Dependency - Petitions Pending Adjudication

	Abuse/ Neglect	Status Offenses	Total
Cases Pending 1/1/2021	1,353	51	1,404 ^{(F}
New Petitions Filed in 2021	8,024	433	8,457
Other	1,572	57	1,629
Total Petitions Available for Processing	10,949	541	11,490
Processed by:			
Adjudicated Dependent			
Judge	5,250	130	5,380
Juvenile Court Hearing Officer	2,191	124	2,315
Adjudicated NOT Dependent			
Judge	548	15	563
Juvenile Court Hearing Officer	106	13	119
Withdrawn/Dismissed/Inactive	1,183	128	1,311
Other	306	18	324
Total Petitions Processed	9,584	428	10,012
Cases Pending 12/31/2021	1,365	113	1,478

(R) - Revised Data provided by CPCMS

Abuse/Neglect and Status Offenses New Cases Filed, 2012-2021



Last Modified: August 20, 2022 Page 9

2021 Population estimate: 12,964,056

No. of Common Pleas Court Judgeships: 458

2021 Juvenile Dependency - Adjudicated Dependent Inventory

	Abuse/ Neglect		Status offenses	;	Total	
Cases Pending 1/1/2021	17,106		421		17,527	R)
New Adjudicated Dependent Cases	7,441		254		7,695	
Other	204		12		216	
Total Adjudicated Dependent Cases	24,751		687		25,438	
Court Supervision Terminated:						
Family Reunification	2,683	32.1%	83	29.7%	2,766	32.0%
Adoption	1,975	23.6%	17	6.1%	1,992	23.1%
Placement with a Relative/Guardian	2,383	28.5%	93	33.3%	2,476	28.7%
Aged Out	964	11.5%	58	20.8%	1,022	11.8%
Other Permanency Outcomes*	137	1.6%	17	6.1%	154	1.8%
Other**	214	2.6%	11	3.9%	225	2.6%
Total Adjudicated Dependent Cases Terminated	8,356	100.0%	279	100.0%	8,635	100.0%
Cases Pending 12/31/2021	16,395		408		16,803	

⁽R) - Revised

Data provided by CPCMS

Last Modified: August 10, 2022 Page 10

^{*} Other Permanency Outcomes include: adjudicated delinquent, death due to natural causes, emancipation, permanent living arrangement, and parent has come forward.

^{**} Other includes cases where court supervision is terminated due to transfer out of jurisdiction, withdrawal and administrative closure.

2021 Population estimate: 12,964,056

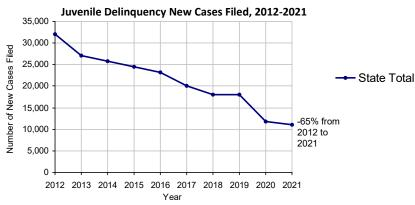
No. of Common Pleas Court Judgeships: 458

2021 Juvenile Delinquency - Cases Pending Disposition

Begin Pending	5,912 (
New Cases	11,053
Consent Decree Revoked	300
Informal Adjustment Program Revoked	35
Alternative Program Revoked	0
Warrant Returned	771
Other	1,282
Total Cases Available for Disposition	19,353
Warrant Issued	839
Disposed by:	
Adjudicated Delinquent by a Judge	3,585
Adjudicated Delinquent by a Juvenile	
Court Hearing Officer	501
Consent Decree Entered	2,294
Informal Adjustment Program Entered*	1,651
Warned and Counseled (Pre-Petition)	316
Dismissed/Withdrawn/Transferred	3,290
Transferred to Criminal Court	47
Other	1,022
Total Cases Disposed*	12,706
End Pending	5,808

Data provided by CPCMS (R) - Revised

^{*}Includes cases disposed pre-petition due to juveniles' participation in Alternative Programs, including Youth Aid Panels.



2021 Population: 12,964,056

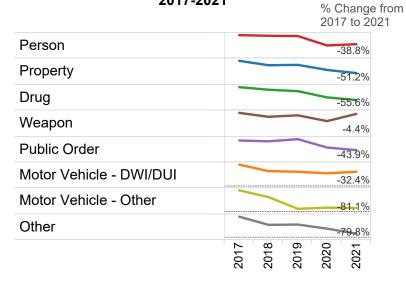
No. of Common Pleas Judgeships: 458

2021 Delinquency - New Cases by Offense Type

Case Type	Felony	Misdemeanor	Summary	Total	
Person	1,872	2,455	2	4,329	39.2%
Property	1,529	1,267	7	2,803	25.4%
Drug	310	1,284	0	1,594	14.4%
Weapon	440	407	0	847	7.7%
Public Order	244	763	151	1,158	10.5%
Motor Vehicle - DWI/DUI	2	246	0	248	2.2%
Motor Vehicle - Other	6	7	1	14	0.1%
Other	38	16	6	60	0.5%
Total	4,441 40.2%	6,445 58.3%	167 <i>1.5%</i>	11,053 <i>100.0%</i>	100.0%

Data provided by CPCMS

Delinquency New Cases by Offense Type, 2017-2021



Last Modified: August 10, 2022 Page 12

2021 Population estimate: 12,964,056

No. of Common Pleas Court Judgeships: 458

2021 Juvenile Delinquency - Formal Dispositions

Begin Pending	10,777 (R)
Adjudicated Delinquent by a Judge	3,585
Adjudicated Delinquent by a Juvenile	504
Court Hearing Officer	501
Warrant Returned	1,226
Other	239
Total Adjudicated Delinquent Cases	16,328
Warrant Issued	1,345
Court Supervision Terminated:	
Conditions Satisfied	4,478
Compelling Reasons	819
Reached Age 21	472
Transferred to Another Juvenile Court	10
Other	412
Total Adjudicated Delinquent Cases	
Terminated	6,191
End Pending	8,792

(R) - Revised

Data provided by CPCMS

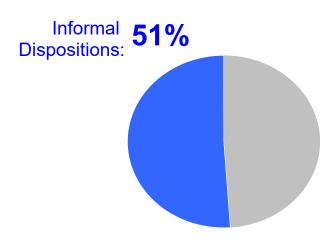
2021 Population estimate: 12,964,056

No. of Common Pleas Court Judgeships: 458

2021 Juvenile Delinguency - Informal Dispositions

ZUZ I Juvernie Dennquency	- Illioilliai Disposition
Pending Consent Decrees	2,390 (R)
Pending Informal Adjustments	1,462 (R)
New Consent Decrees	2,294
New Informal Adjustments	1,362
Warrant Returned	26
Other	290
Cases Informally Disposed	7,824
Warrant Issued	67
Terminated by:	
Consent Decree Completed	2,246
Informal Adjustment Completed	1,155
Consent Decree Revoked	300
Informal Adjustment Program Revoked	35
Other	809
Total Informally Disposed Cases Termin	ated 4,545
End Pending	3,212

(R) - Revised Data provided by CPCMS



Delinquency Cases are disposed either formally, at a proceeding held before a judge or hearing officer, or informally without a proceeding. Informal dispositions include informal adjustments supervised by a juvenile probation officer; consent decrees agreed upon with the District Attorney after a petition is filed; or other prepetition process by the juvenile probation department.

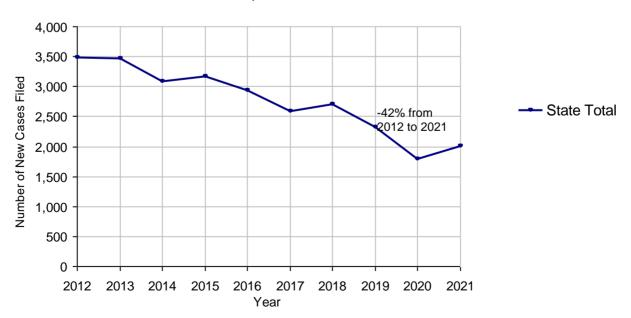
2021 Population estimate: 12,964,056

No. of Common Pleas Court Judgeships: 458

2021 Accounts	No. of Cases	
Cases Pending 1/1/2021	1,126 ^{(R})
New Cases Filed in 2021	2,014	
Cases Available for Processing	3,140	
Processed By:		
Contested before a Judge	191	9.9%
Contested before a Non-Judicial Officer	5	0.3%
Uncontested	1,668	86.6%
Other	62	3.2%
Cases Processed	1,926	100.0%
Cases Pending 12/31/2021	1,214	

(R) - Revised

Accounts New Cases Filed, 2012-2021



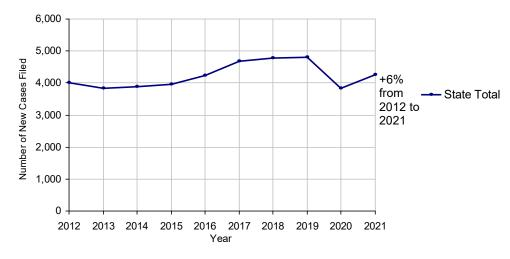
2021 Population estimate: 12,964,056

No. of Common Pleas Court Judgeships: 458

2021 Adoptions		No. of Cases	
Cases Pending 1/1/2021		1,375 ^{(R})
New Cases Filed in 2021		4,260	
Cases Available for Processing		5,635	
Processed By:			
Contested before a Judge	Granted	73	1.7%
	Denied	3	0.1%
Uncontested	Granted	4,195	96.4%
	Denied	5	0.1%
Other		77	1.8%
Cases Processed		4,353	100.0%
Cases Pending 12/31/2021		1,282	

(R) - Revised

Adoptions New Cases Filed, 2012-2021



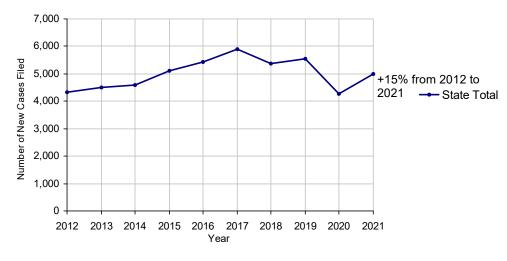
2021 Population estimate: 12,964,056

No. of Common Pleas Court Judgeships: 458

2021 Relinquishments/Terminations	No. of Cases		
Cases Pending 1/1/2021	3,429 (R)	
New Cases Filed in 2021	4,982		
Cases Available for Processing	8,411		
Processed By:			
Contested before a Judge	1,237	25.9%	
Uncontested	3,134	65.6%	
Other	410	8.6%	
Cases Processed	4,781	100.0%	
Cases Pending 12/31/2021	3,630		

(R) - Revised

Relinquishments/Terminations New Cases Filed, 2012-2021



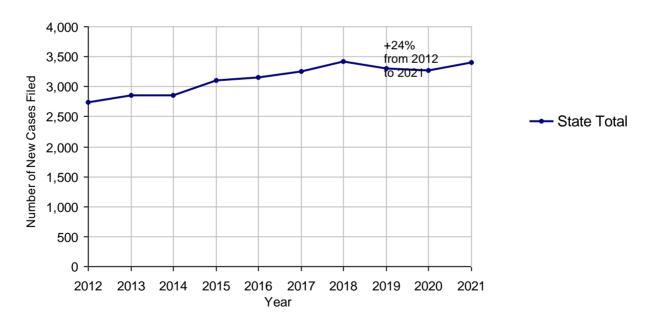
2021 Population estimate: 12,964,056

No. of Common Pleas Court Judgeships: 458

2021 Appointment of Guardians	No. of Cases		
Cases Pending 1/1/2021	1,177 ^(R)		
New Cases Filed in 2021	3,402		
Cases Available for Processing	4,579		
Processed By:			
Contested before a Judge	636	19.5%	
Uncontested	2,156	66.2%	
Other	467	14.3%	
Cases Processed	3,259	100.0%	
Cases Pending 12/31/2021	1,320		

(R) - Revised

Appointment of Guardians New Cases Filed, 2012-2021



2021 Population estimate: 12,964,056

No. of Common Pleas Court Judgeships: 458

2021 Jury Yield and Utilization

Jury Yield Qualification Questionnaires/Summonses Mailed: $1,177,504 \mid_{A}$ 91,138 | _B 7.7% Returned Undeliverable: 316,894 26.9% Not Responded to: the Number of Prospective Jurors: Of Qualification 10.1% 118,682 | D Disqualified: Questionnaires/ 77,372 6.6% Summonses Exempted: Mailed 108,305 | F 9.2% Excused: 103,185 G 8.8% Deferred to New Term: Deferred from Previous Term: 68,098 | H 5.8% Total Number of Qualified Jurors Available for Service: 430,026 36.5% I=A-B-C-D-E-F-G+H

Jury Utilization

the	Number	of Jurors:
-----	--------	------------

Reporting for Service:	140,836
Told Not to Report for Service:	351,986
Sent to Courtroom for Jury Selection (Voir Dire):	102,783
Impaneled or Sworn (jurors/alternates):	25,454
Removed for Cause/Hardship:	18,002

Removed by Peremptory Challenge: 21,036

Number of Jury Trials Started: 1,740

Peol Days: 1,542

Pool Days: 1,542
Zero Panel Days 253

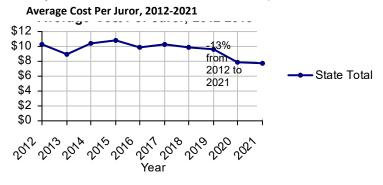
Of Jurors Qualified	32.8%
and Available	81.9%
T FOLDWING REPORTING	73.0%
for Service	18.1%

16.4% (Of Pool Days)

Jury Costs

Total Annual Budget for Juror Operations	\$9,155,101.00	J
Average Cost Per Juror	\$7.78	Κ
K=J/A		

Note. Data for Carbon, Juniata and Perry counties are not available at time of publication

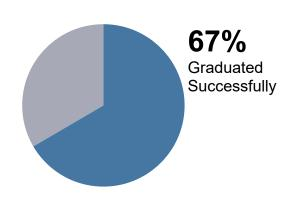


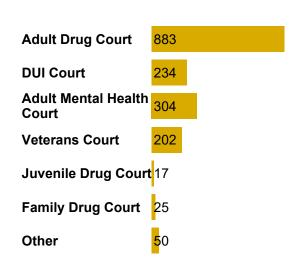
Last Modified: September 23, 2022 Page 19

2021 Problem Solving Courts



Of All Court Participants Discharged:





1,715 Admissions

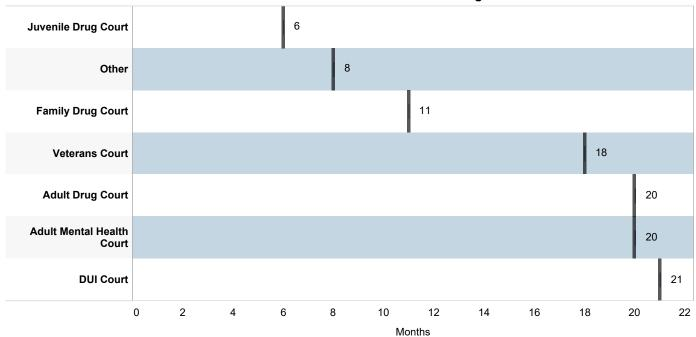
Discharge Reason

		Unsuccessful /New Offense	Unsuccessful /Non- Compliant	Voluntarily Withdrew	Unsuccessful /Absconded	Other	Total Discharges
Adult Drug	663	50	184	28	64	59	1,048
Court	(63.3%)	<i>(4.8%)</i>	<i>(17.6%)</i>	(2.7%)	(6.1%)	(5.6%)	<i>(100.0%)</i>
DUI Court	293	18	47	5	4	24	391
	(74.9%)	<i>(4</i> .6%)	(12.0%)	(1.3%)	(1.0%)	(6.1%)	<i>(100.0%)</i>
Adult Mental	233	17	63	3	12	37	365
Health Court	(63.8%)	<i>(4.7%)</i>	(17.3%)	(0.8%)	(3.3%)	(10.1%)	(100.0%)
Veterans	179	2	32	4	2	3	222
Court	(80.6%)	(0.9%)	(14.4%)	(1.8%)	(0.9%)	(1.4%)	(100.0%)
Juvenile	17	2	8		7	1	35
Drug Court	<i>(48.6%)</i>	(5.7%)	(22.9%)		(20.0%)	(2.9%)	(100.0%)
Family Drug Court	17 <i>(47.2%)</i>		11 <i>(30.6%)</i>	2 (5.6%)		6 (16.7%)	36 (100.0%)
Other	51 (60.0%)	6 (7.1%)	14 <i>(16.5%)</i>		9 (10.6%)	5 (5.9%)	85 (100.0%)

Last Modified: October 7, 2022

2021 Problem Solving Courts





Page 21

Among successful graduates, there was a 72% increase in employment.

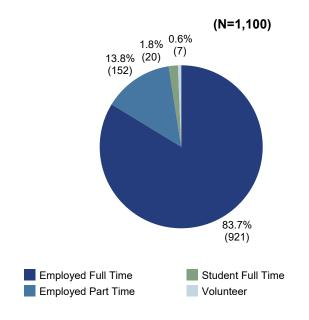
Employed (N=1,410)

At Admission 45.0% (638)

At Discharge 78.0% (1,100)

12% (268) of all participants have improved in **education level** at discharge.

84% of the employed successful graduates were employed full time:



DEPARTMENT OF RESEARCH & STATISTICS

KIM NIEVES, Ph.D.

DIRECTOR

ANDREW GINDER, MPA
ASSISTANT DIRECTOR

YAN LIU, M.S.
Senior Statistical Analyst

Amanda Pereira Research Assistant