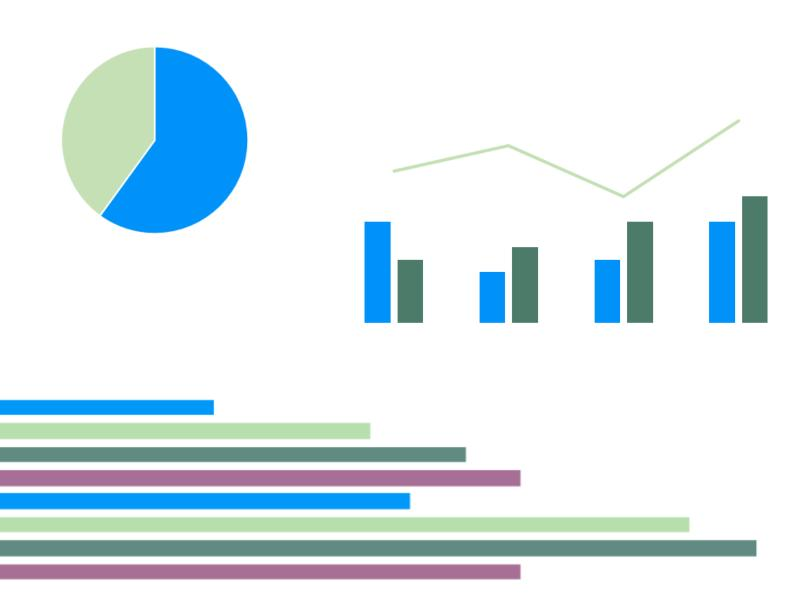
2022 Allegheny Court of Common Pleas Caseload Statistics for





We are pleased to provide you with a copy of the 2022 County Caseload Display pages. They can also be viewed on the AOPC webpage at www.pacourts.us in the *News & Statistics* section under *Research & Statistics*.

Should you have any questions or comments, please do not hesitate to contact me at 717.231.3300.

Sincerely,

Sasanka Adikari, Ph.D.

Data Scientist

Department of Research and Statistics

Table of Contents

CPCMS Criminal	Page 1
CPCMS Criminal - New Cases by Case Type	Page 2
Civil	Page 3
Civil - Docketed Cases Listed by Case Type	Page 4
Protection From Abuse	Page 5
Spousal & Child Support and Paternity	Page 6
Custody/Partial Custody/Visitation	Page 7
Divorce	Page 8
Juvenile Dependency - Active Dependent Inventory	Page 9
Juvenile Dependency - Adjudicated Dependent Inventory	Page 10
Juvenile Delinquency - Cases Pending Disposition	Page 11
Juvenile Delinquency - New Cases by Case Type	Page 12
Juvenile Delinquency - Formal Dispositions	Page 13
Juvenile Delinquency - Informal Dispositions	Page 14
Accounts	Page 15
Adoptions	Page 16
Relinquishments/Terminations	Page 17
Appointment of Guardians	Page 18
Jury Yield and Utilization	Page 19
Problem Solving Courts	Pages 20-2

2022 Population estimate: 1,233,253

Class of County: 2nd

No. of Common Pleas Court Judgeships: 43



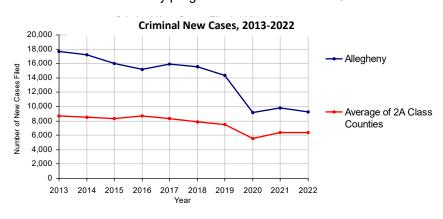
Age of Pen as of 12	ding Case: /31/2022	8
0-60 Days	1,548	27.9%
61-120 Days	1,191	21.4%
121-180 Days	841	15.1%
181-240 Days	523	9.4%
241-300 Days	360	6.5%
301-360 Days	237	4.3%
Over 360 Days	855	15 4%

5,555

100.0%

Total

^{*} Includes other diversionary programs such as Veterans Court.

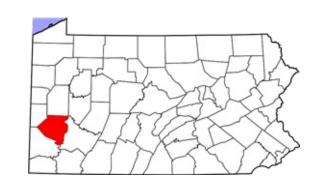


Data provided by CPCMS

2022 Population: 1,233,253

Class of County: 2nd

No. of Common Pleas Judgeships: 43

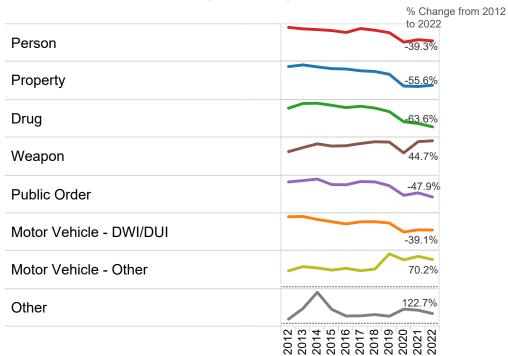


2022 Criminal - New Cases by Offense Type

Case Type	Felony	Misdemeanor	Summary	Total	
Person	1,051	749	3	1,803	19.5%
Property	1,233	507	20	1,760	19.0%
Drug	466	692	0	1,158	12.5%
Weapon	673	67	4	744	8.0%
Public Order	267	449	7	723	7.8%
Motor Vehicle - DWI/DUI	167	2,698	0	2,865	31.0%
Motor Vehicle - Other	18	122	3	143	1.5%
Other	49	0	0	49	0.5%
Total	3,924	5,284	37	9,245	100.0%
	42.4%	57.2%	0.4%	100.0%	

Data provided by CPCMS

Criminal New Cases by Offense Type, 2012-2022



Last Modified: August 21, 2023

Page 2

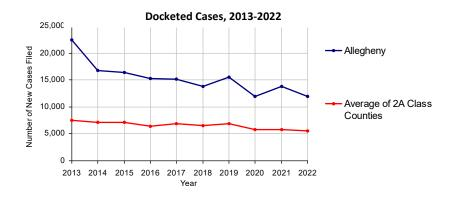
2022 Population estimate: 1,233,253

Class of County: 2nd

No. of Common Pleas Court Judgeships: 43



2022 Civil	Civil Action	Other	Total			
Cases Pending 1/1/2022	11,538	2,615	14,153			
Docketed Cases	9,045	2,902	11,947			
Arbitration Appeals	247	0	247			
Transferred In	0	0	0	Age of Pend	•	es
Returned to Active	190	49	239	as of 12/3		
Cases Available for Processing	21,020	5,566	26,586	(Civil Actio	on Only)	
_	•	,	,	0-6 months	4,112	35.6%
Processed By:				7-12 months	1,684	14.6%
Default Judgments	1,479	596	2,075	13-18 months	1,391	12.1%
Cases Decided by Arbitration Boar	d 1,392	2	1,394	19-24 months	1,228	10.6%
Dispositive Motions	1,041	462	1,503	25-30 months	811	7.0%
Settlements	2,487	2,807	5,294	31-36 months	457	4.0%
Moved to Inactive Status	72	66	138	37-42 months	368	3.2%
Transferred/Withdrawn	127	110	237	43-48 months	296	2.6%
Dismissed/Discontinued	1,682	688	2,370	49-54 months	249	2.2%
Administrative Purge	869	231	1,100	55-60 months	193	1.7%
Other	26	46	72	61-66 months	135	1.2%
Jury Trial	36	1	37	67-72 months	142	1.2%
Non-Jury Trial	267	6	273	Over 72 months	476	4.1%
Total Cases Processed	9,478	5,015	14,493	Total	11,542	100.0%
Cases Pending 12/31/2022	11,542	551	12,093			



2022 Population estimate: 1,233,253

Class of County: 2nd

No. of Common Pleas Court Judgeships: 43



2022 Civil - Docketed Cases Listed by Case Type

TORT	2,474	20.7%	REAL PROPERTY	3,803	31.8%
(does not include mass tort)			Ejectment*	151	
Intentional	89		Eminent Domain/Condemnation*	167	
Malicious Prosecution	13		Ground Rent	0	
Motor Vehicle	1,065		Landlord/Tenant Dispute	1,907	
Nuisance	5		Mortgage Foreclosure:	.,	
Premise Liability	285		Residential*	1,268	
Product Liability	32		Commercial*	29	
Slander/Libel/Defamation	36		Partition of Real Property*	32	
Other	949		Quiet Title*	249	
MASS TORT	70	0.6%	Other*	0	
Asbestos	69		CIVIL APPEALS	887	7.4%
Tobacco	0		- Administrative Agencies		
Toxic Tort - DES	0		Board of Assessment*	168	
Toxic Tort - Implant	0		Board of Elections*	6	
Toxic Waste	1		Dept. of Transportation*	647	
Other	0		Zoning Board*	7	
PROFESSIONAL LIABILITY	005	0.50/	Statutory Appeal - Other*	59	
Dental Dental	295	2.5%	Other*	0	
	23		MISCELLANEOUS	440	4.00/
Legal Malaractica			Common Law/	119	1.0%
Medical Malpractice Other	236 29		Statutory Arbitration*	10	
Other	29		Declaratory Judgment*	56	
CONTRACT	4,299	36.0%	Mandamus*	10	
(does not include judgments)			Non-Domestic Relations	10	
Buyer Plaintiff	124			0	
Debt Collection: Credit Card	1,354		Restraining Order* Quo Warranto*	0	
Debt Collection: Other	1,572			43	
Employment Dispute:Discrimination	47		Replevin*		
Employment Dispute: Other	46		Other*	0	
Other	1,15 <mark>6</mark>		TOTAL DOCKETED CASES.	11 047	100 00/
Of the Docketed Cases:			TOTAL DOCKETED CASES:	11,947	100.0%

*Civil Other

Class Action Suits:

31

0.3%

MDJ Appeals:

1,863 15.6%

Pro Se Filings: 3,091 25.9%

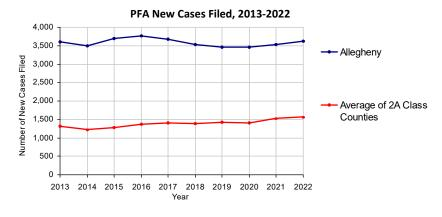
2022 Population estimate: 1,233,253

Class of County: 2nd

No. of Common Pleas Court Judgeships: 43



2022 Protection From Abuse	No. of Petitions	3
Cases Pending 1/1/2022	98	
New Cases Filed in 2022	3,630	
Of these, Petitions Requesting Temporary Orders: 3,630 (100.0%)		
Temporary Orders DENIED: 457 (12.6%), Temporary Orders GRANTED: 3,173 (87.4%)		
Cases Available for Processing	3,728	
Processed By:		
Temporary Order DENIED After Ex Parte Hearing and No Evidentiary Hearing Scheduled	258	7.1%
Temporary Order DISMISSED After Evidentiary Hearing and No Final Order Entered	0	
Final Order DENIED After Evidentiary Hearing Before a Judge or a Judicial Officer	93	2.6%
Final Order GRANTED After Evidentiary Hearing Before a Judge or a Judicial Officer	642	17.7%
Plaintiff Did Not Appear For Evidentiary Hearing	661	18.2%
Final Order by STIPULATION OR AGREEMENT Between the Parties	564	15.6%
Petition WITHDRAWN by Plaintiff	1,402	38.7%
TRANSFERRED to Another Jurisdiction	2	0.1%
Other	0	
Cases Processed	3,622	100.0%
Cases Pending 12/31/2022	106	



2022 Population estimate: 1,233,253

Class of County: 2nd

No. of Common Pleas Court Judgeships: 43



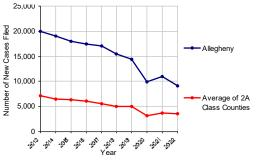
2022 Spousal & Child Support	No. of Petitions	5
Cases Pending 1/1/2022	4,269	
New Cases Filed in 2022	9,084	
Dockets Transferred In (+)	61	
Dockets Transferred Out (-)	79	
Cases Available for Processing	13,335	
Processed By:		
Judge	91	1.0%
Intake Officer	7,316	78.0%
Hearing Officer	1,962	20.9%
Other	7	0.1%
Cases Processed	9,376	100.0%
Cases Pending 12/31/2022	3,959	

Data provided by PACSES

2022 Paternity	No. of Cases	
Acknowledgements Filed:		
Non-Domestic Relations Section	607	62.3%
During Conference	294	30.2%
Non-Stipulated (post genetic test)	64	6.6%
Pre-Trial Conference	9	0.9%
Total	974	100.0%
Established:		
Stipulated by Genetic Tests	45	19.7%
Default - Father Failed to Appear	115	50.4%
Adjudication by Court Proceeding	0	
Out of State	68	29.8%
Total	228	100.0%
Cases Pending 12/31/2022	547	

Data provided by PACSES





DEFINITIONS:

ACKNOWLEDGEMENTS FILED:

NON-DOMESTIC RELATIONS SECTION: The voluntary Acknowledgement of Paternity by the alleged father. DURING CONFERENCE: The alleged father signed the Acknowledgement of Paternity-Waiver of Trial (PE-010) at the initial child support conference.

NON-STIPULATED (POST GENETIC TEST): The alleged father signed the Acknowledgement of Paternity-Waiver of Trial after genetic tests were conducted and resulted in the alleged father being determined to be the biological father. PRE-TRIAL CONFERENCE: The alleged father signed the Acknowledgement of Paternity-Waiver of Trial at the pre-trial conference.

ESTABLISHED:

STIPULATED BY GENETIC TESTS: The alleged father requested genetic tests and signed a stipulation that if the test results had a 99% or higher probability of paternity then the alleged father would be stipulated as the biological father of

DEFAULT - FATHER FAILED TO APPEAR: The alleged father failed to appear after being served for either a support conference, hearing, or genetic test and a default paternity order was entered by the court.

ADJUDICATION BY COURT PROCEEDING: The alleged father was determined to be the biological father of the child through a court proceeding.

OUT OF STATE: Paternity was established in another state, "Out of state only".

No of

2022 Population Estimate: 1,233,253

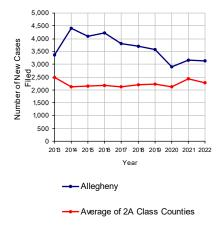
Class of County: 2nd

No. of Common Pleas Court Judgeships: 43



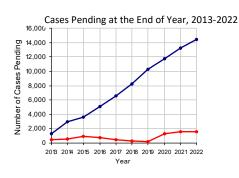
2022 Custody/Partial Custody/Visitation	No. of Petitions	
Cases Pending 1/1/2022	13,236	
New Cases Filed in 2022	3,125	
Cases Available for Processing	16,361	
Processed By:		
Judge	629	32.8%
Non-Judicial Officer	733	38.2%
Administrative Review/Purge	0	
Other	555	29.0%
Cases Processed	1,917	100.0%
Cases Pending 12/31/2022	14,444	





Clearance Rate, 2013-2022

Note: Clearance Rate = Cases Processed / New Cases Filed



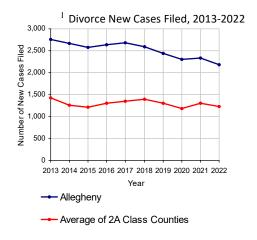
2022 Population estimate: 1,233,253

Class of County: 2nd

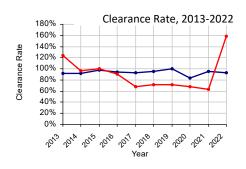
No. of Common Pleas Court Judgeships: 43



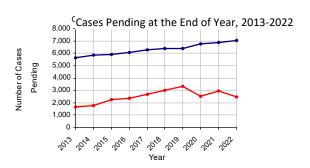
2022 Divorce	No. of Petitions	
Cases Pending 1/1/2022	6,883	
New Cases Filed in 2022	2,188	
Cases Available for Processing	9,071	
Processed By:		
Contested Before a Judge	87	4.3%
Contested Before a Non-Judicial Officer	230	11.3%
Uncontested	1,715	84.3%
Administrative Review/Purge	0	
Other	2	0.1%
Cases Processed	2,034	100.0%
Cases Pending 12/31/2022	7,037	



Last Modified: October 9, 2023



Note: Clearance Rate = Cases Processed / New Cases Filed



2022 Population estimate: 1,233,253

Class of County: 2nd

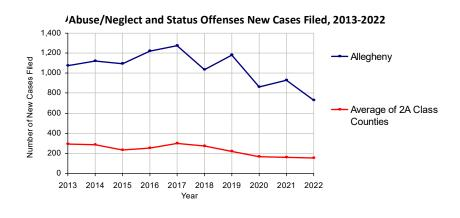
No. of Common Pleas Court Judgeships: 43



2022 Juvenile Dependency - Petitions Pending Adjudication

	Abuse/ Neglect	Status Offenses	Total
Cases Pending 1/1/2022	202	6	208
New Petitions Filed in 2022	692	41	733
Other	187	4	191
Total Petitions Available for Processing	Petitions Available for Processing 1,081 51		1,132
Processed by:			
Adjudicated Dependent			
Judge	682	36	718
Juvenile Court Hearing Officer	0	0	0
Adjudicated NOT Dependent			
Judge	73	0	73
Juvenile Court Hearing Officer	0	0	0
Withdrawn/Dismissed/Transferred	160	8	168
Other	44	3	47
Total Petitions Processed	959	47	1,006
Cases Pending 12/31/2022	122	4	126

Data provided by CPCMS



Last Modified: August 30, 2023 Page 9

2022 Population estimate: 1,233,253

Class of County: 2nd

No. of Common Pleas Court Judgeships: 43



2022 Juvenile Dependency - Adjudicated Dependent Inventory

	Abuse/ Neglect		Status Offenses	;	Total	
Cases Pending 1/1/2022	1,831		66		1,897	
New Adjudicated Dependent Cases	682		36		718	
Other	2		1		3	
Total Adjudicated Dependent Cases	2,515		103		2,618	
Court Supervision Terminated:						
Family Reunification	344	38.4%	7	17.9%	351	37.5%
Adoption	209	23.3%	1	2.6%	210	22.5%
Placement with a Relative/Guardian	223	24.9%	7	17.9%	230	24.6%
Aged Out	94	10.5%	21	53.8%	115	12.3%
Other Permanency Outcomes*	6	0.7%	1	2.6%	7	0.7%
Other**	20	2.2%	2	5.1%	22	2.4%
Total Adjudicated Dependent Cases Terminated	896	100.0%	39	100.0%	935	100.0%
Cases Pending 12/31/2022	1,619		64		1,683	

Data provided by CPCMS

Last Modified: August 30, 2023 Page 10

^{*} Other Permanency Outcomes include: adjudicated delinquent, death due to natural causes, emancipation, permanent living arrangement, and parent has come forward.

^{**} Other includes cases where court supervision is terminated due to transfer out of jurisdiction, withdrawal and administrative closure.

2022 Population estimate: 1,233,253

Class of County: 2nd

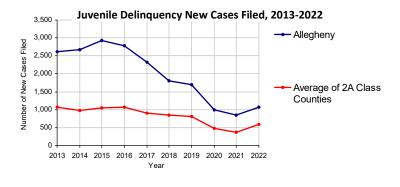
No. of Common Pleas Court Judgeships: 43



2022 Juvenile Delinquency - Cases Pending Disposition

Begin Pending	553
New Cases	1,070
Consent Decree Revoked	27
Informal Adjustment Program Revoked	1
Alternative Program Revoked	0
Warrant Returned	121
Other	147
Total Cases Available for Disposition	1,919
Warrant Issued	169
Disposed by:	
Adjudicated Delinquent by a Judge	328
Adjudicated Delinquent by a Juvenile	
Court Hearing Officer	8
Consent Decree Entered	222
Informal Adjustment Program Entered	200
Warned and Counseled (Pre-Petition)	140
Dismissed/Withdrawn/Transferred	237
Transferred to Criminal Court	0
Other	54
Total Cases Disposed	1,189
End Pending	561
Data provided by CDCMS	

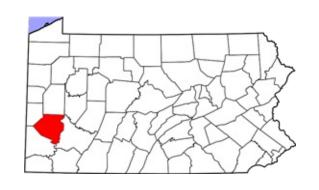
Data provided by CPCMS



2022 Population: 1,233,253

Class of County: 2nd

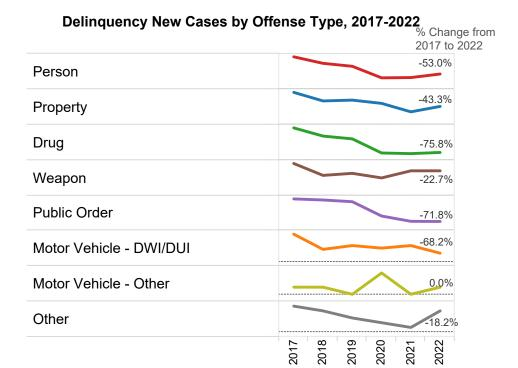
No. of Common Pleas Judgeships: 43



2022 Delinquency - New Cases by Offense Type

Case Type	Felony	Misdemeanor	Summary	Total	
Person	214	271	0	485	45.3%
Property	204	111	0	315	29.4%
Drug	14	73	0	87	8.1%
Weapon	73	36	0	109	10.2%
Public Order	10	46	1	57	5.3%
Motor Vehicle - DWI/DUI	0	7	0	7	0.7%
Motor Vehicle - Other	1	0	0	1	0.1%
Other	8	1	0	9	0.8%
Total	524	545	1	1,070	100.0%
	49.0%	50.9%	0.1%	100.0%	

Data provided by CPCMS



Last Modified: August 21, 2023

Page 12

2022 Population estimate: 1,233,253

Class of County: 2nd

No. of Common Pleas Court Judgeships: 43



2022 Juvenile Delinquency - Formal Dispositions

Begin Pending	612
Adjudicated Delinquent by a Judge	328
Adjudicated Delinquent by a Juvenile	
Court Hearing Officer	8
Warrant Returned	144
Other	21
Total Adjudicated Delinquent Cases	1,113
Warrant Issued	158
Court Supervision Terminated:	
Conditions Satisfied	177
Compelling Reasons	17
Reached Age 21	15
Transferred to Another Juvenile Court	0
Other	56
Total Adjudicated Delinquent Cases	
Terminated	265
End Pending	690
(D) Davised	

(R) - Revised

Data provided by CPCMS

Page 13

2022 Population estimate: 1,233,253

Class of County: 2nd

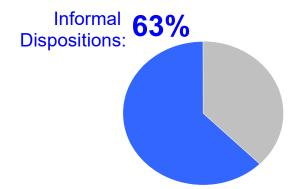
No. of Common Pleas Court Judgeships: 43



2022 Juvenile Delinquency - Informal Dispositions

Pending Consent Decrees	83
Pending Informal Adjustments	39
New Consent Decrees	222
New Informal Adjustments	200
Warrant Returned	10
Other	7
Cases Informally Disposed	561
Warrant Issued	34
Terminated by:	
Consent Decree Completed	74
Informal Adjustment Completed	95
Consent Decree Revoked	27
Informal Adjustment Program Revoked	1
Other	89
Total Informally Disposed Cases Terminated	286
End Pending	241
(D) D : 1	

(R) - Revised Data provided by CPCMS



Delinquency Cases are disposed either formally, at a proceeding held before a judge or hearing officer, or informally without a proceeding. Informal dispositions include informal adjustments supervised by a juvenile probation officer; consent decrees agreed upon with the District Attorney after a petition is filed; or other prepetition process by the juvenile probation department.

2022 Population estimate: 1,233,253

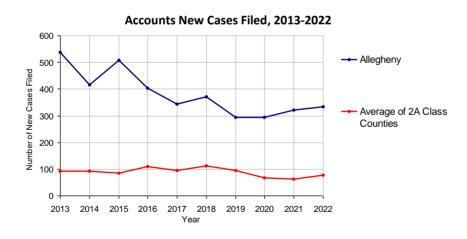
Class of County: 2nd

No. of Common Pleas Court Judgeships: 43



2022 Accounts	No. of Cases 234 ^(R)		
Cases Pending 1/1/2022			
New Cases Filed in 2022	334		
Cases Available for Processing	568		
Processed By:			
Contested before a Judge	0		
Contested before a Non-Judicial Officer	0		
Uncontested	336	100.0%	
Other	0		
Cases Processed	336	100.0%	
Cases Pending 12/31/2022	232		

(R) - Revised



Last Modified: October 9, 2023 Page 15

2022 Population estimate: 1,233,253

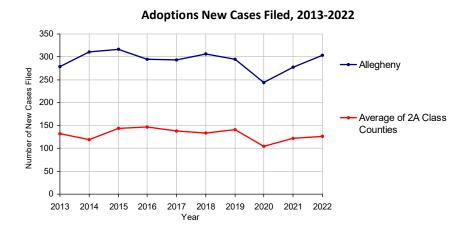
Class of County: 2nd

No. of Common Pleas Court Judgeships: 43



2022 Adoptions		No. of Cases		
Cases Pending 1/1/2022		53 ^(R)		
New Cases Filed in 2022		303		
Cases Available for Processing		356		
Processed By:				
Contested before a Judge	Granted	0		
	Denied	0		
Uncontested	Granted	302	100.0%	
	Denied	0		
Other		0		
Cases Processed		302	100.0%	
Cases Pending 12/31/2022		54		

(R) - Revised



2022 Population estimate: 1,233,253

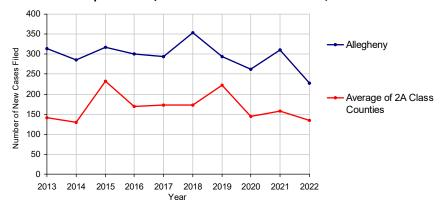
Class of County: 2nd

No. of Common Pleas Court Judgeships: 43



2022 Relinquishments/Terminations	No. of Cases	
Cases Pending 1/1/2022	223	
New Cases Filed in 2022	228	
Cases Available for Processing	451	
Processed By:		
Contested before a Judge	133	51.8%
Uncontested	87	33.9%
Other	37	14.4%
Cases Processed	257	100.0%
Cases Pending 12/31/2022	194	

Relinquishments/Terminations New Cases Filed, 2013-2022



2022 Population estimate: 1,233,253

Class of County: 2nd

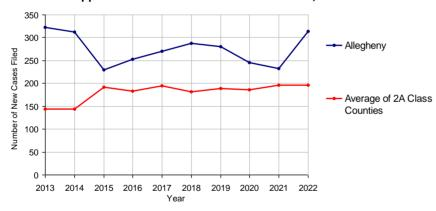
No. of Common Pleas Court Judgeships: 43



2022 Appointment of Guardians	No. of Cases	
Cases Pending 1/1/2022	107 ^(R)	
New Cases Filed in 2022	314	
Cases Available for Processing	421	
Processed By:		
Contested before a Judge	55	16.5%
Uncontested	278	83.5%
Other	0	
Cases Processed	333	100.0%
Cases Pending 12/31/2022	88	

(R) - Revised

Appointment of Guardians New Cases Filed, 2013-2022



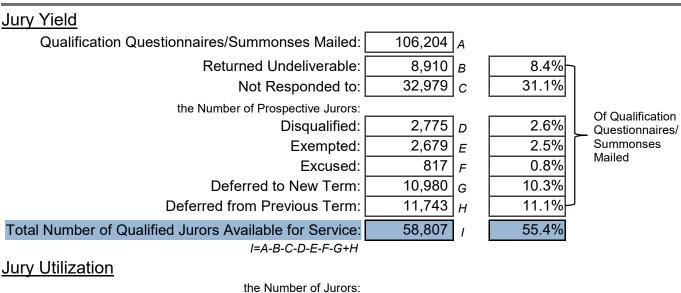
2022 Population estimate: 1,233,253

Class of County: 2nd

No. of Common Pleas Court Judgeships: 43




2022 Jury Yield and Utilization



Reporting for Service:	14,895
Told Not to Report for Service:	18,834
Sent to Courtroom for Jury Selection (Voir Dire):	11,646
Impaneled or Sworn (jurors/alternates):	1,926
Removed for Cause/Hardship:	2,755
Removed by Peremptory Challenge:	1,294
•	

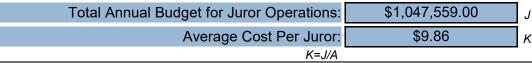
119 Number of Jury Trials Started: Pool Days: 166

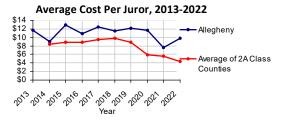
Zero Panel Days 27



16.3% (Of Pool Days)

Jury Costs



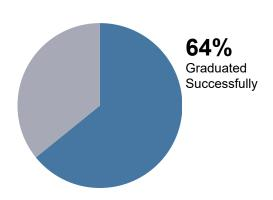


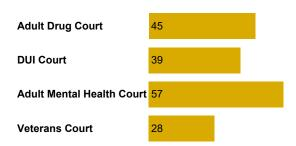
Page 19 Last Modified: October 9, 2023

2022 Problem Solving Courts

134 Discharges

Of All Court Participants Discharged:





169 Admissions

Discharge Reason

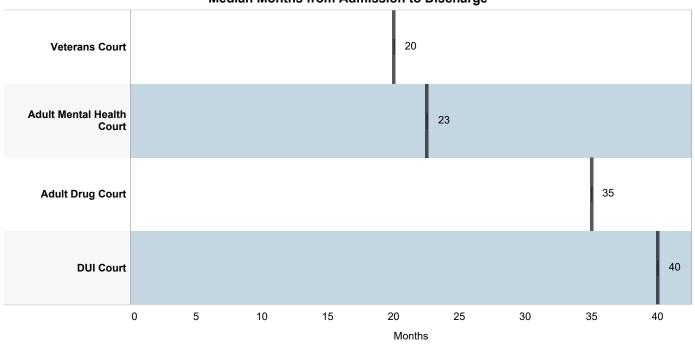
scharges	Total D	Other	Unsuccessful /Absconded	Unsuccessful /Non-Compliant	Successfully Completed	
55 100.0%)		12 (21.8%)	1 <i>(1.8%)</i>	11 (20.0%)	31 (56.4%)	Adult Drug Court
25 100.0%)		7 (28.0%)			18 (72.0%)	DUI Court
30 100.0%)		7 (23.3%)		6 (20.0%)	17 (56.7%)	Adult Mental Health Court
24 100.0%)				4 (16.7%)	20 (83.3%)	Veterans Court

Page 20

Last Modified: October 9, 2023

2022 Problem Solving Courts





Among successful graduates, there was a 78% increase in employment.

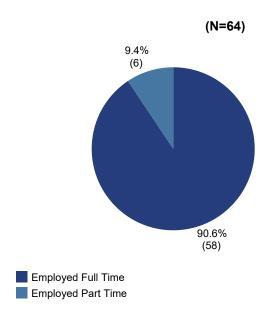
Employed (N=80)

At Admission 42.4% (36)

At Discharge 80.0% (64)

2% (3) of all participants have improved in **education level** at discharge.

91% of the employed successful graduates were employed full time:



Last Modified: October 9, 2023

DEPARTMENT OF RESEARCH & STATISTICS

KIM NIEVES, PH.D.
DIRECTOR

ANDREW GINDER, MPA
ASSISTANT DIRECTOR

YAN LIU, M.S.
SENIOR STATISTICAL ANALYST

SASANKA ADIKARI, PH.D DATA SCIENTIST

AMANDA PEREIRA RESEARCH ASSISTANT