



SUPREME COURT OF PENNSYLVANIA

ANDREA B. TUOMINEN COURT ADMINISTRATOR OF PENNSYLVANIA



We are pleased to provide you with a copy of the 2022 County Caseload Display pages. They can also be viewed on the AOPC webpage at <u>www.pacourts.us</u> in the *News & Statistics* section under *Research & Statistics*.

Should you have any questions or comments, please do not hesitate to contact me at 717.231.3300.

Sincerely,

Sasanka Adikari, Ph.D. Data Scientist Department of Research and Statistics

Table of Contents

CPCMS Criminal	Page 1
CPCMS Criminal - New Cases by Case Type	Page 2
Civil	Page 3
Civil - Docketed Cases Listed by Case Type	Page 4
Protection From Abuse	Page 5
Spousal & Child Support and Paternity	Page 6
Custody/Partial Custody/Visitation	Page 7
Divorce	Page 8
Juvenile Dependency - Active Dependent Inventory	Page 9
Juvenile Dependency - Adjudicated Dependent Inventory	Page 10
Juvenile Delinquency - Cases Pending Disposition	Page 11
Juvenile Delinquency - New Cases by Case Type	Page 12
Juvenile Delinquency - Formal Dispositions	Page 13
Juvenile Delinquency - Informal Dispositions	Page 14
Accounts	Page 15
Adoptions	Page 16
Relinquishments/Terminations	Page 17
Appointment of Guardians	Page 18
Jury Yield and Utilization	Page 19
Problem Solving Courts	Pages 20-21

2022 Population estimate: 64,747 Class of County: 6th No. of Common Pleas Court Judgeships: 2

2022 Criminal	No. of Cases	
Cases Pending 1/1/2022	898	
New Cases Filed in 2022	995	
Reopened Cases	88	
Cases Available for Processing	1,981	
Processed by:		
Withdrawn/Dismissed	90	7.4%
Diversionary Disposition*	234	19.2%
Guilty Plea	736	60.3%
Non-Jury Trial	11	0.9%
Jury Trial	9	0.7%
Inactive	129	10.6%
Other	12	1.0%
Total Cases Processed	1,221	100.0%
Cases Pending 12/31/2022	760	

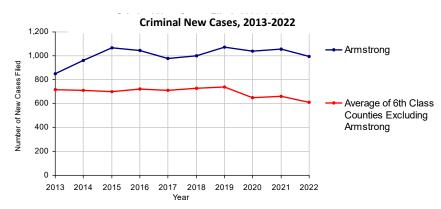


Age of Pend as of 12/3	0	es
0-60 Days	152	20.0%
61-120 Days	154	20.3%
121-180 Days	132	17.4%
181-240 Days	93	12.2%
241-300 Days	65	8.6%
301-360 Days	42	5.5%
Over 360 Days	122	16.1%
Total	760	100.0%

Data provided by CPCMS

Cases Awaiting Sentencing

* Includes other diversionary programs such as Veterans Court.



289

2022 Population: 64,747 Class of County: 6th No. of Common Pleas Judgeships: 2



2022 Criminal - New Cases by Offense Type

Case Type	Felony	Misdemeanor	Summary	Total	
Person	79	83	0	162	16.3%
Property	74	52	2	128	12.9%
Drug	65	117	0	182	18.3%
Weapon	15	6	0	21	2.1%
Public Order	30	53	0	83	8.3%
Motor Vehicle - DWI/DUI	24	375	0	399	40.1%
Motor Vehicle - Other	1	14	1	16	1.6%
Other	4	0	0	4	0.4%
Total	292	700	3	995	100.0%
	29.3%	70.4%	0.3%	100.0%	

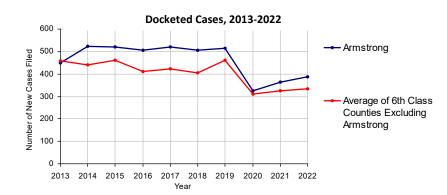
Data provided by CPCMS

Criminal New Cases by Offense Type, 2012-2022

	% Change from 2012 to 2022
Person	50.0%
Property	-53.8%
Drug	35.8%
Weapon	200.0%
Public Order	23.9%
Motor Vehicle - DWI/DUI	50.6%
Motor Vehicle - Other	100.0%
Other	
	2012 2013 2015 2015 2019 2019 2021 2022 2022



2022 Civil	Civil Action	Other	Total			
Cases Pending 1/1/2022	278	177	455			
Docketed Cases	231	157	388			
Arbitration Appeals	0	0	0		-	
Transferred In	0	0	0	Age of Pendin	•) S
Returned to Active	0	0	0	as of 12/31		
Cases Available for Processing	509	334	843	(Civil Action	Only)	
-				0-6 months	102	39.7%
Processed By:				7-12 months	37	<mark>14.4%</mark>
Default Judgments	92	60	152	13-18 months	26	10.1%
Cases Decided by Arbitration Boar	d 7	1	8	19-24 months	30	11.7%
Dispositive Motions	10	47	57	25-30 months	27	10.5%
Settlements	5	2	7	31-36 months	15	5.8%
Moved to Inactive Status	1	0	1	37-42 months	8	3.1%
Transferred/Withdrawn	4	4	8	43-48 months	5	1.9%
Dismissed/Discontinued	100	44	144	49-54 months	1	0.4%
Administrative Purge	30	16	46	55-60 months	0	
Other	0	18	18	61-66 months	4	1.6%
Jury Trial	3	0	3	67-72 months	0	
Non-Jury Trial	0	0	0	Over 72 months	2	0.8%
Total Cases Processed	252	192	444	Total	257	100.0%
Cases Pending 12/31/2022	257	142	399			



2022 Population estimate: 64,747 Class of County: 6th No. of Common Pleas Court Judgeships: 2



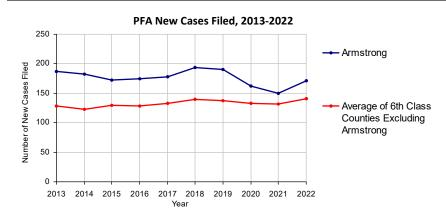
2022 Civil - Docketed Cases Listed by Case Type

TORT	30	7.7%	REAL PROPERTY	123	31.7%
(does not include mass tort)			Ejectment*	10	
Intentional	1		Eminent Domain/Condemnation*	2	
Malicious Prosecution	0		Ground Rent	0	
Motor Vehicle	10		Landlord/Tenant Dispute	19 19	
Nuisance	2		Mortgage Foreclosure:		
Premise Liability	8		Residential*	78	
Product Liability	1		Commercial*	0	
Slander/Libel/Defamation	0		Partition of Real Property*	5	
Other	8		Quiet Title*	6	
MASS TORT	0		Other*	3	
Asbestos	0		CIVIL APPEALS	29	7.5%
Tobacco	0		- Administrative Agencies		
Toxic Tort - DES	0		Board of Assessment*	1	
Toxic Tort - Implant	0		Board of Elections*	0	
Toxic Waste	0		Dept. of Transportation*	20	
Other	0		Zoning Board*	1	
PROFESSIONAL LIABILITY	•	0.40/	Statutory Appeal - Other*	4	
Dental	8	2.1%	Other*	3	
Legal	0		MISCELLANEOUS	24	6.2%
Medical Malpractice	7		Common Law/	24	0.270
Other	/ 1		Statutory Arbitration*	0	
	•		Declaratory Judgment*	1	
CONTRACT	174	44.8%	Mandamus*	0	
(does not include judgments)			Non-Domestic Relations	Ū	
Buyer Plaintiff	4		Restraining Order*	7	
Debt Collection: Credit Card	<mark>89</mark>		Quo Warranto*	0	
Debt Collection: Other	65		Replevin*	7	
Employment Dispute:Discrimination	1		Other*	9	
Employment Dispute: Other	5			Ũ	
Other	<mark>10</mark>		TOTAL DOCKETED CASES:	388	100.0%
Of the Docketed Cases:					
Pro Se Filings: 21 5.4%	Class	Action Suits:	0 MDJ Appeals:	3	4 8.8%

*Civil Other



2022 Protection From Abuse	No. of Petitions	j
Cases Pending 1/1/2022	23	
New Cases Filed in 2022	171	
Of these, Petitions Requesting Temporary Orders: 171 (100.0%) Temporary Orders DENIED: 0 (0.0%), Temporary Orders GRANTED: 171 (100.0%)		
Cases Available for Processing	194	
Processed By:		
Temporary Order DENIED After Ex Parte Hearing and No Evidentiary Hearing Scheduled	0	
Temporary Order DISMISSED After Evidentiary Hearing and No Final Order Entered	5	3.0%
Final Order DENIED After Evidentiary Hearing Before a Judge or a Judicial Officer	1	0.6%
Final Order GRANTED After Evidentiary Hearing Before a Judge or a Judicial Officer	33	19.8%
Plaintiff Did Not Appear For Evidentiary Hearing	3	1.8%
Final Order by STIPULATION OR AGREEMENT Between the Parties	71	42.5%
Petition WITHDRAWN by Plaintiff	54	32.3%
TRANSFERRED to Another Jurisdiction	0	
Other	0	
Cases Processed	167	100.0%
Cases Pending 12/31/2022	27	



2022 Population estimate: 64,747 Class of County: 6th No. of Common Pleas Court Judgeships: 2

No. of etitions	;
76	
472	
11	
10	
549	
2	0.4%
438	88.1%
56	11.3%
1	0.2%
497	100.0%
52	
	52

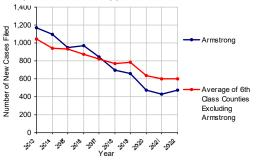
Data provided by PACSES

2022 Paternity	No. of Cases	
Acknowledgements Filed:		
Non-Domestic Relations Section	59	84.3%
During Conference	10	14.3%
Non-Stipulated (post genetic test)	1	1.4%
Pre-Trial Conference	0	
Total	70	100.0%
Established:		
Stipulated by Genetic Tests	7	36.8%
Default - Father Failed to Appear	6	31.6%
Adjudication by Court Proceeding	0	
Out of State	6	31.6%
Total	19	100.0%
Cases Pending 12/31/2022	6	

Data provided by PACSES



Spousal & Child Support New Cases Filed, 2013-2022



DEFINITIONS:

ACKNOWLEDGEMENTS FILED:

NON-DOMESTIC RELATIONS SECTION: The voluntary Acknowledgement of Paternity by the alleged father. DURING CONFERENCE: The alleged father signed the Acknowledgement of Paternity-Waiver of Trial (PE-010) at the initial child support conference.

NON-STIPULATED (POST GENETIC TEST): The alleged father signed the Acknowledgement of Paternity-Waiver of Trial after genetic tests were conducted and resulted in the alleged father being determined to be the biological father. PRE-TRIAL CONFERENCE: The alleged father signed the Acknowledgement of Paternity-Waiver of Trial at the pre-trial conference.

ESTABLISHED:

STIPULATED BY GENETIC TESTS: The alleged father requested genetic tests and signed a stipulation that if the test results had a 99% or higher probability of paternity then the alleged father would be stipulated as the biological father of the child.

DEFAULT - FATHER FAILED TO APPEAR: The alleged father failed to appear after being served for either a support conference, hearing, or genetic test and a default paternity order was entered by the court.

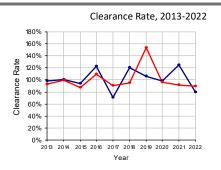
ADJUDICATION BY COURT PROCEEDING: The alleged father was determined to be the biological father of the child through a court proceeding.

OUT OF STATE: Paternity was established in another state, "Out of state only".

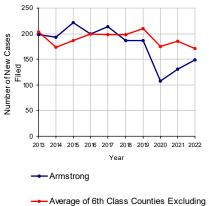
2022 Population Estimate: 64,747 Class of County: 6th No. of Common Pleas Court Judgeships: 2



2022 Custody/Partial Custody/Visitation	No. of Petitions	
Cases Pending 1/1/2022	59	
New Cases Filed in 2022	149	
Cases Available for Processing	208	
Processed By:		
Judge	14	11.9%
Non-Judicial Officer	35	29.7%
Administrative Review/Purge	7	5.9%
Other	62	52.5%
Cases Processed	118	100.0%
Cases Pending 12/31/2022	90	



^C Custody/Partial Custody/Visitation New Cases Filed, 2013-2022



 Average of 6th Class Counties Exclud Armstrong Note: Clearance Rate = Cases Processed / New Cases Filed



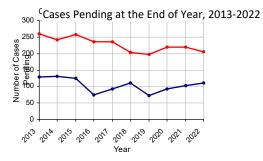
2022 Population estimate: 64,747 Class of County: 6th No. of Common Pleas Court Judgeships: 2

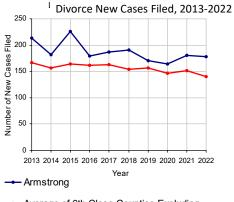


2022 Divorce	No. of Petitions	
Cases Pending 1/1/2022	102	
New Cases Filed in 2022	178	
Cases Available for Processing	280	
Processed By:		
Contested Before a Judge	0	
Contested Before a Non-Judicial Officer	3	1.8%
Uncontested	139	82.2%
Administrative Review/Purge	27	16.0%
Other	0	
Cases Processed	169	100.0%
Cases Pending 12/31/2022	111	



Note: Clearance Rate = Cases Processed / New Cases Filed





 Average of 6th Class Counties Excluding Armstrong

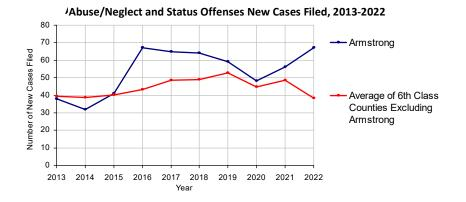
2022 Population estimate: 64,747 Class of County: 6th No. of Common Pleas Court Judgeships: 2



2022 Juvenile Dependency - Petitions Pending Adjudication

	Abuse/ Neglect	Status Offenses	Total
Cases Pending 1/1/2022	5	0	5
New Petitions Filed in 2022	67	0	67
Other	9	0	9
Total Petitions Available for Processing	81	0	81
Processed by:			
Adjudicated Dependent			
Judge	71	0	71
Juvenile Court Hearing Officer	0	0	0
Adjudicated NOT Dependent			
Judge	7	0	7
Juvenile Court Hearing Officer	0	0	0
Withdrawn/Dismissed/Transferred	1	0	1
Other	0	0	0
Total Petitions Processed	79	0	79
Cases Pending 12/31/2022	2	0	2

Data provided by CPCMS



2022 Population estimate: 64,747 Class of County: 6th No. of Common Pleas Court Judgeships: 2



2022 Juvenile Dependency - Adjudicated Dependent Inventory

	Abuse/ Neglect		Status Offenses	;	Total	
Cases Pending 1/1/2022	68		5		73	
New Adjudicated Dependent Cases	71		0		71	
Other	1		1		2	
Total Adjudicated Dependent Cases	140		6		146	
Court Supervision Terminated:						
Family Reunification	8	17.4%	0		8	15.7%
Adoption	4	8.7%	0		4	7.8%
Placement with a Relative/Guardian	29	63.0%	3	60.0%	32	62.7%
Aged Out	1	2.2%	1	20.0%	2	3.9%
Other Permanency Outcomes*	4	8.7%	0		4	7.8%
Other**	0		1	20.0%	1	2.0%
Total Adjudicated Dependent Cases Terminated	46	100.0%	5	100.0%	51	100.0%
Cases Pending 12/31/2022	94		1		95	

Data provided by CPCMS

* Other Permanency Outcomes include: adjudicated delinquent, death due to natural causes, emancipation, permanent living arrangement, and parent has come forward.

** Other includes cases where court supervision is terminated due to transfer out of jurisdiction, withdrawal and administrative closure.

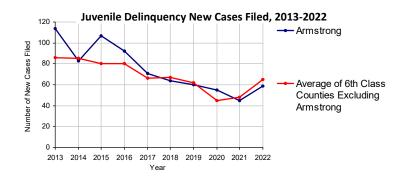
2022 Population estimate: 64,747 Class of County: 6th No. of Common Pleas Court Judgeships: 2



2022 Juvenile Delinquency - Cases Pending Disposition

Begin Pending	17
New Cases	59
Consent Decree Revoked	0
Informal Adjustment Program Revoked	0
Alternative Program Revoked	0
Warrant Returned	0
Other	8
Total Cases Available for Disposition	84
Warrant Issued	0
Disposed by:	
Adjudicated Delinquent by a Judge	36
Adjudicated Delinquent by a Juvenile	
Court Hearing Officer	0
Consent Decree Entered	14
Informal Adjustment Program Entered	7
Warned and Counseled (Pre-Petition)	1
Dismissed/Withdrawn/Transferred	9
Transferred to Criminal Court	0
Other	3
Total Cases Disposed	70
End Pending	14

Data provided by CPCMS



2022 Population: 64,747 Class of County: 6th No. of Common Pleas Judgeships: 2



2022 Delinquency - New Cases by Offense Type

Case Type	Felony	Misdemeanor	Summary	Total	
Person	13	22	0	35	59.3%
Property	4	9	0	13	22.0%
Drug	1	5	0	6	10.2%
Weapon	0	0	0	0	0.0%
Public Order	0	4	0	4	6.8%
Motor Vehicle - DWI/DUI	0	0	0	0	0.0%
Motor Vehicle - Other	0	1	0	1	1.7%
Other	0	0	0	0	0.0%
Total	18	41	0	59	100.0%
	30.5%	69.5%	0.0%	100.0%	

Data provided by CPCMS

Delinquency New Cases by Off	ense Type, 2017-2022 % Change from 2017 to 2022
Person	66.7%
Property	61.8%
Drug	44.3%
Weapon	-160.0%
Public Order	100.0%
Motor Vehicle - DWI/DUI	-100.0%
Motor Vehicle - Other	0.0%
Other	-100.0%
	2017 2018 2019 2020 2021 2021 2022

2022 Population estimate: 64,747 Class of County: 6th No. of Common Pleas Court Judgeships: 2



2022 Juvenile Delinquency - Formal Dispositions

Begin Pending	33
Adjudicated Delinquent by a Judge	36
Adjudicated Delinquent by a Juvenile Court Hearing Officer	0
Warrant Returned	0
Other	0
Total Adjudicated Delinquent Cases	69
Warrant Issued	2
Court Supervision Terminated:	
Conditions Satisfied	20
Compelling Reasons	2
Reached Age 21	0
Transferred to Another Juvenile Court	0
Other	0
Total Adjudicated Delinquent Cases Terminated	22
End Pending	45

(R) - Revised Data provided by CPCMS

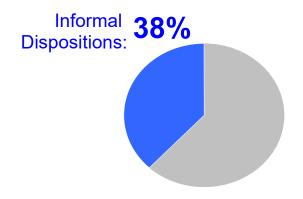
2022 Population estimate: 64,747 Class of County: 6th No. of Common Pleas Court Judgeships: 2



2022 Juvenile Delinquency - Informal Dispositions

Pending Consent Decrees	10
Pending Informal Adjustments	2
New Consent Decrees	14
New Informal Adjustments	7
Warrant Returned	0
Other	3
Cases Informally Disposed	36
Warrant Issued	0
Terminated by:	
Consent Decree Completed	10
Informal Adjustment Completed	6
Consent Decree Revoked	0
Informal Adjustment Program Revoked	0
Other	4
Total Informally Disposed Cases Terminated	20
End Pending	16

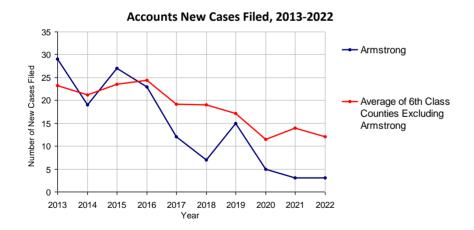
(R) - Revised Data provided by CPCMS



Delinquency Cases are disposed either formally, at a proceeding held before a judge or hearing officer, or informally without a proceeding. Informal dispositions include informal adjustments supervised by a juvenile probation officer; consent decrees agreed upon with the District Attorney after a petition is filed; or other prepetition process by the juvenile probation department.

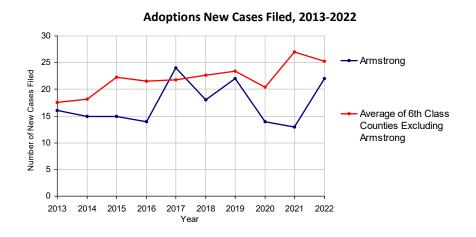


2022 Accounts	No. of Cases	
Cases Pending 1/1/2022	11	
New Cases Filed in 2022	3	
Cases Available for Processing	14	
Processed By:		
Contested before a Judge	11	84.6%
Contested before a Non-Judicial Officer	0	
Uncontested	2	15.4%
Other	0	
Cases Processed	13	100.0%
Cases Pending 12/31/2022	1	



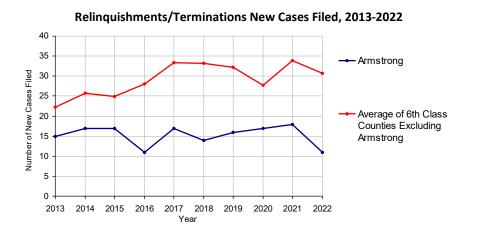


2022 Adoptions		No. of Cases	
Cases Pending 1/1/2022		4	
New Cases Filed in 2022		22	
Cases Available for Processing		26	
Processed By:			
Contested before a Judge	Granted	7	31.8%
	Denied	0	
Uncontested	Granted	15	68.2%
	Denied	0	
Other		0	
Cases Processed		22	100.0%
Cases Pending 12/31/2022		4	





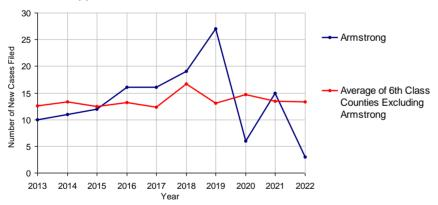
2022 Relinquishments/Terminations	No. of Cases	
Cases Pending 1/1/2022	13	
New Cases Filed in 2022	11	
Cases Available for Processing	24	
Processed By:		
Contested before a Judge	14	66.7%
Uncontested	7	33.3%
Other	0	
Cases Processed	21	100.0%
Cases Pending 12/31/2022	3	



2022 Population estimate: 64,747 Class of County: 6th No. of Common Pleas Court Judgeships: 2



2022 Appointment of Guardians	No. of Cases	
Cases Pending 1/1/2022	8	
New Cases Filed in 2022	3	
Cases Available for Processing	11	
Processed By:		
Contested before a Judge	0	
Uncontested	8	100.0%
Other	0	
Cases Processed	8	100.0%
Cases Pending 12/31/2022	3	

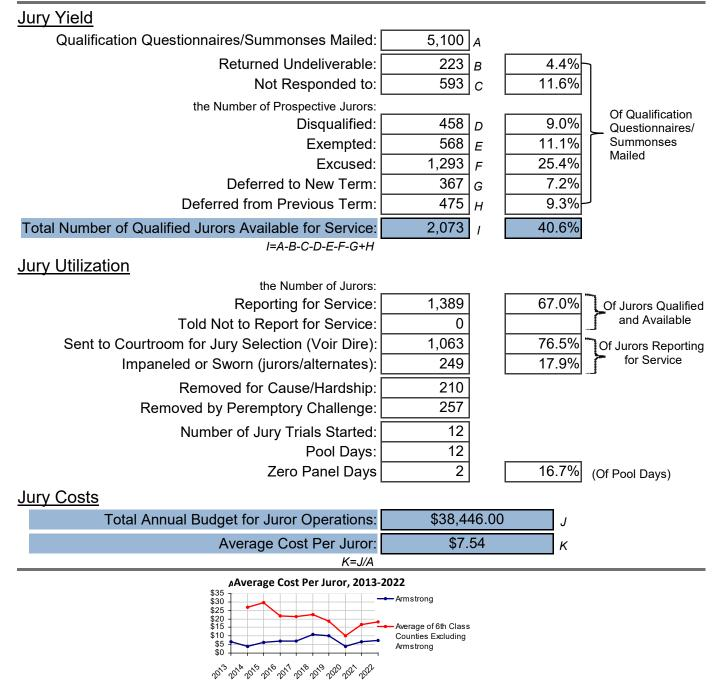


Appointment of Guardians New Cases Filed, 2013-2022

2022 Population estimate: 64,747 Class of County: 6th No. of Common Pleas Court Judgeships: 2



2022 Jury Yield and Utilization



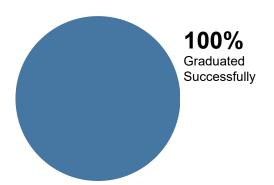
Year

2022 Problem Solving Courts

6 Discharges

4 Admissions

Of All Court Participants Discharged:

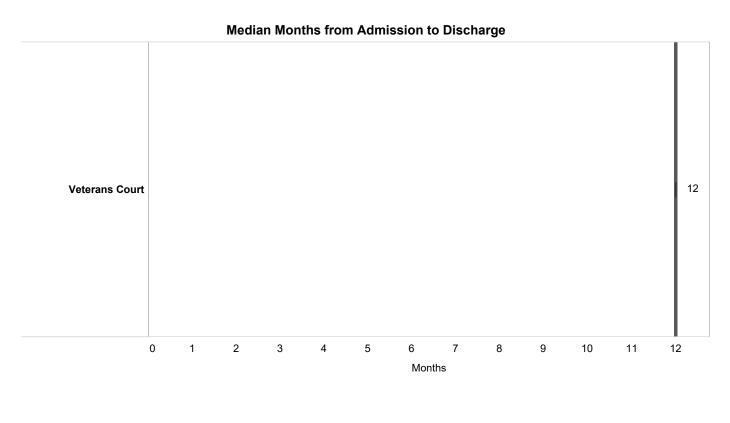


Veterans Court 4

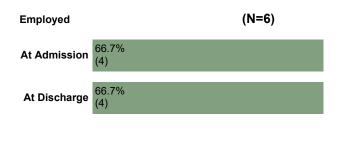
Discharge Reason

	Successfully Completed	Total Discharges
Veterans Court	6 (100.0%)	6 (100.0%)

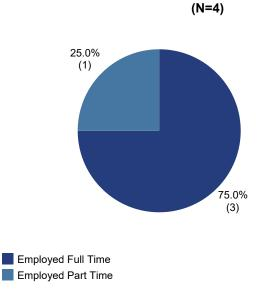
2022 Problem Solving Courts



Among successful graduates, there was a 0% increase in employment.



75% of the employed successful graduates were employed full time:



DEPARTMENT OF RESEARCH & STATISTICS

KIM NIEVES, PH.D. DIRECTOR

ANDREW GINDER, MPA ASSISTANT DIRECTOR

YAN LIU, M.S. SENIOR STATISTICAL ANALYST

SASANKA ADIKARI, PH.D DATA SCIENTIST

AMANDA PEREIRA RESEARCH ASSISTANT