





ANDREA B. TUOMINEN COURT ADMINISTRATOR OF PENNSYLVANIA



We are pleased to provide you with a copy of the 2022 County Caseload Display pages. They can also be viewed on the AOPC webpage at <u>www.pacourts.us</u> in the *News & Statistics* section under *Research & Statistics*.

Should you have any questions or comments, please do not hesitate to contact me at 717.231.3300.

Sincerely,

Sasanka Adikari, Ph.D. Data Scientist Department of Research and Statistics

# **Table of Contents**

CPCMS Criminal	Page 1
CPCMS Criminal - New Cases by Case Type	Page 2
Civil	Page 3
Civil - Docketed Cases Listed by Case Type	Page 4
Protection From Abuse	Page 5
Spousal & Child Support and Paternity	Page 6
Custody/Partial Custody/Visitation	Page 7
Divorce	Page 8
Juvenile Dependency - Active Dependent Inventory	Page 9
Juvenile Dependency - Adjudicated Dependent Inventory	Page 10
Juvenile Delinquency - Cases Pending Disposition	Page 11
Juvenile Delinquency - New Cases by Case Type	Page 12
Juvenile Delinquency - Formal Dispositions	Page 13
Juvenile Delinquency - Informal Dispositions	Page 14
Accounts	Page 15
Adoptions	Page 16
Relinquishments/Terminations	Page 17
Appointment of Guardians	Page 18
Jury Yield and Utilization	Page 19
Problem Solving Courts	Pages 20-21

2022 Population estimate: 430,449 Class of County: 3rd No. of Common Pleas Court Judgeships: 13

2022 Criminal	No. of Cases	
Cases Pending 1/1/2022	2,615	
New Cases Filed in 2022	4,004	
Reopened Cases	337	
Cases Available for Processing	6,956	
Processed by:		
Withdrawn/Dismissed	266	5.8%
Diversionary Disposition*	1,167	25.6%
Guilty Plea	2,753	60.4%
Non-Jury Trial	45	1.0%
Jury Trial	41	0.9%
Inactive	236	5.2%
Other	47	1.0%
Total Cases Processed	4,555	100.0%
Cases Pending 12/31/2022	2,401	

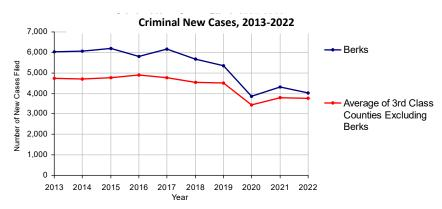


Age of Pen as of 12/	0	es
0-60 Days	649	27.0%
61-120 Days	549	22.9%
121-180 Days	323	13.5%
181-240 Days	209	8.7%
241-300 Days	175	7.3%
301-360 Days	105	4.4%
Over 360 Days	391	16.3%
Total	2,401	100.0%

#### Data provided by CPCMS

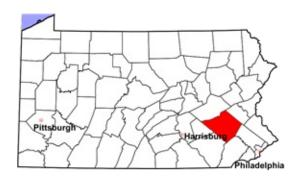
**Cases Awaiting Sentencing** 

\* Includes other diversionary programs such as Veterans Court.



70

2022 Population: 430,449 Class of County: 3rd No. of Common Pleas Judgeships: 13



### 2022 Criminal - New Cases by Offense Type

Case Type	Felony	Misdemeanor	Summary	Total	
Person	316	354	0	670	16.7%
Property	518	548	3	1,069	26.7%
Drug	130	471	0	601	15.0%
Weapon	162	46	0	208	5.2%
Public Order	105	343	0	448	11.2%
Motor Vehicle - DWI/DUI	25	904	3	932	23.3%
Motor Vehicle - Other	10	55	1	66	1.6%
Other	10	0	0	10	0.2%
Total	1,276	2,721	7	4,004	100.0%
	31.9%	68.0%	0.2%	100.0%	

Data provided by CPCMS

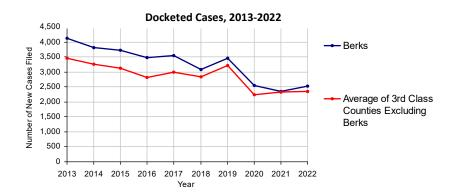
#### Criminal New Cases by Offense Type, 2012-2022

	% Change from 2012 to 2022
Person	-25.3%
Property	30.2%
Drug	57.6%
Weapon	74.8%
Public Order	-15.2%
Motor Vehicle - DWI/DUI	31.2%
Motor Vehicle - Other	106.3%
Other	
	2012 2015 2015 2016 2019 2019 2021 2022 2022

Last Modified: August 21, 2023



2022 Civil	<b>Civil Action</b>	Other	Total			
Cases Pending 1/1/2022	2,280	1,343	3,623			
Docketed Cases	1,587	930	2,517			
Arbitration Appeals	5	1	6		_	
Transferred In	12	1	13	Age of Pendi	•	)S
Returned to Active	27	13	40	as of 12/3		
Cases Available for Processing	3,911	2,288	6,199	(Civil Actio	n Only)	
-	- / -	,	-,	0-6 months	600	29.5%
Processed By:				7-12 months	343	<mark>16.8%</mark>
Default Judgments	443	241	684	13-18 months	281	13.8%
Cases Decided by Arbitration Boar	d 60	9	69	19-24 months	234	<mark>11.5%</mark>
Dispositive Motions	78	158	236	25-30 months	153	7.5%
Settlements	620	129	749	31-36 months	95	4.7%
Moved to Inactive Status	15	6	21	37-42 months	89	4.4%
Transferred/Withdrawn	63	43	106	43-48 months	69	3.4%
Dismissed/Discontinued	415	105	520	49-54 months	35	1.7%
Administrative Purge	153	94	247	55-60 months	34	1.7%
Other	13	10	23	61-66 months	23	1.1%
Jury Trial	9	0	9	67-72 months	18	0.9%
Non-Jury Trial	6	4	10	Over 72 months	62	3.0%
Total Cases Processed	1,875	799	2,674	Total	2,036	100.0%
Cases Pending 12/31/2022	2,036	1,489	3,525			



2022 Population estimate: 430,449 Class of County: 3rd No. of Common Pleas Court Judgeships: 13



### 2022 Civil - Docketed Cases Listed by Case Type

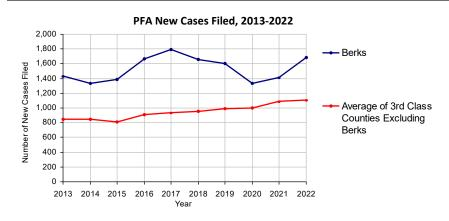
TORT	461	18.3%
(does not include mass tort)	40	
Intentional	13	
Malicious Prosecution	1	
Motor Vehicle	282	
Nuisance	0	
Premise Liability	62	
Product Liability	5	
Slander/Libel/Defamation	0	
Other	<mark>98</mark>	
MASS TORT	1	<0.1%
Asbestos	0	
Tobacco	0	
Toxic Tort - DES	0	
Toxic Tort - Implant	0	
Toxic Waste	0	
Other	1	
PROFESSIONAL LIABILITY	32	1.3%
Dental	0	
Legal	2	
Medical Malpractice	24	
Other	6	
CONTRACT	1,055	41.9%
(does not include judgments)	,	
Buyer Plaintiff	16	
Debt Collection: Credit Card	<mark>473</mark>	
Debt Collection: Other	136	
Employment Dispute:Discrimination	9	
Employment Dispute: Other	1	
Other	420	
Of the Docketed Cases:		
Pro Se Filings: 66 2.6%	Class	Action Suits:

0 1 9 9 0			
REAL PROPERTY		630	25.0%
Ejectment*		41	
Eminent Domain/Cor	ndemnation*	13	
Ground Rent		0	
Landlord/Tenant Dis	oute	<mark>38</mark>	
Mortgage Foreclosur	e:		
Residential*		464	
Commercial*		6	
Partition of Real Prop	perty*	14	
Quiet Title*		28	
Other*		26	
CIVIL APPEALS		267	10.6%
- Administrative A	gencies		
Board of Assessmen	t*	46	
Board of Elections*		1	
Dept. of Transportati	on*	48	
Zoning Board*		<mark>16</mark>	
Statutory Appeal - Of	ther*	0	
Other*		<mark>156</mark>	
MISCELLANEOUS	5	71	2.8%
Common Law/			
Statutory Arbitra	ation*	0	
<b>Declaratory Judgmer</b>	nt*	12	
Mandamus*		1	
Non-Domestic Relati	ons		
Restraining Or	der*	7	
Quo Warranto*		0	
Replevin*		<mark>13</mark>	
Other*		38	
TOTAL DOCKETED	CASES:	2,517	100.0%
5 0.2%	MDJ Appeals:	15	9 6.3%

\*Civil Other



2022 Protection From Abuse	No. of Petitions	<b>i</b>
Cases Pending 1/1/2022	197	
New Cases Filed in 2022	1,682	
Of these, Petitions Requesting Temporary Orders: 1,682 (100.0%) Temporary Orders DENIED: 344 (20.5%), Temporary Orders GRANTED: 1,338 (79.5%)		
Cases Available for Processing	1,879	
Processed By:		
Temporary Order DENIED After Ex Parte Hearing and No Evidentiary Hearing Scheduled	344	20.4%
Temporary Order DISMISSED After Evidentiary Hearing and No Final Order Entered	283	16.8%
Final Order DENIED After Evidentiary Hearing Before a Judge or a Judicial Officer	1	0.1%
Final Order GRANTED After Evidentiary Hearing Before a Judge or a Judicial Officer	227	13.5%
Plaintiff Did Not Appear For Evidentiary Hearing	282	16.8%
Final Order by STIPULATION OR AGREEMENT Between the Parties	258	15.3%
Petition WITHDRAWN by Plaintiff	288	17.1%
TRANSFERRED to Another Jurisdiction	0	
Other	0	
Cases Processed	1,683	100.0%
Cases Pending 12/31/2022	196	



2022 Population estimate: 430,449 Class of County: 3rd No. of Common Pleas Court Judgeships: 13

2022 Spousal & Child Support	No. of Petition	s
Cases Pending 1/1/2022	1,282	
New Cases Filed in 2022	5,146	
Dockets Transferred In (+)	51	
Dockets Transferred Out (-)	71	
Cases Available for Processing	6,408	
Processed By:		
Judge	13	0.3%
Intake Officer	4,556	87.6%
Hearing Officer	623	12.0%
Other	7	0.1%
Cases Processed	5,199	100.0%
Cases Pending 12/31/2022	1,209	
Data previded by DACCEC		



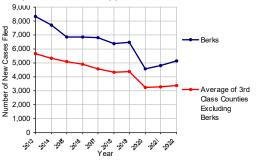
Data provided by PACSES

2022 Paternity	No. of Cases	
Acknowledgements Filed:		
Non-Domestic Relations Section	790	89.9%
During Conference	28	3.2%
Non-Stipulated (post genetic test)	0	
Pre-Trial Conference	61	6.9%
Total	879	100.0%
Established:		
Stipulated by Genetic Tests	100	29.9%
Default - Father Failed to Appear	19	5.7%
Adjudication by Court Proceeding	0	
Out of State	215	64.4%
Total	334	100.0%
Cases Pending 12/31/2022	230	

Data provided by PACSES



Spousal & Child Support New Cases Filed, 2013-2022



#### **DEFINITIONS:**

#### ACKNOWLEDGEMENTS FILED:

NON-DOMESTIC RELATIONS SECTION: The voluntary Acknowledgement of Paternity by the alleged father. DURING CONFERENCE: The alleged father signed the Acknowledgement of Paternity-Waiver of Trial (PE-010) at the initial child support conference.

NON-STIPULATED (POST GENETIC TEST): The alleged father signed the Acknowledgement of Paternity-Waiver of Trial after genetic tests were conducted and resulted in the alleged father being determined to be the biological father. PRE-TRIAL CONFERENCE: The alleged father signed the Acknowledgement of Paternity-Waiver of Trial at the pre-trial conference.

#### ESTABLISHED:

STIPULATED BY GENETIC TESTS: The alleged father requested genetic tests and signed a stipulation that if the test results had a 99% or higher probability of paternity then the alleged father would be stipulated as the biological father of the child.

DEFAULT - FATHER FAILED TO APPEAR: The alleged father failed to appear after being served for either a support conference, hearing, or genetic test and a default paternity order was entered by the court.

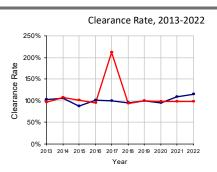
ADJUDICATION BY COURT PROCEEDING: The alleged father was determined to be the biological father of the child through a court proceeding.

OUT OF STATE: Paternity was established in another state, "Out of state only".

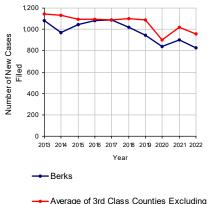
2022 Population Estimate: 430,449 Class of County: 3rd No. of Common Pleas Court Judgeships: 13



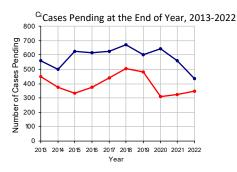
2022 Custody/Partial Custody/Visitation	No. of Petitions	
Cases Pending 1/1/2022	560	
New Cases Filed in 2022	825	
Cases Available for Processing	1,385	
Processed By:		
Judge	482	50.6%
Non-Judicial Officer	335	35.2%
Administrative Review/Purge	31	3.3%
Other	104	10.9%
Cases Processed	952	100.0%
Cases Pending 12/31/2022	433	



<sup>C</sup> Custody/Partial Custody/Visitation New Cases Filed, 2013-2022



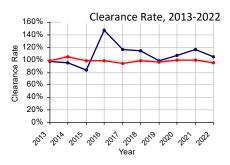
 Average of 3rd Class Counties Excluding Berks Note: Clearance Rate = Cases Processed / New Cases Filed



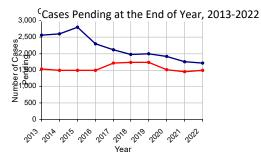
2022 Population estimate: 430,449 Class of County: 3rd No. of Common Pleas Court Judgeships: 13

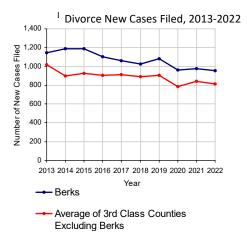


2022 Divorce	No. of Petitions	
Cases Pending 1/1/2022	1,752	
New Cases Filed in 2022	954	
Cases Available for Processing	2,706	
Processed By:		
Contested Before a Judge	49	4.9%
Contested Before a Non-Judicial Officer	0	
Uncontested	719	72.0%
Administrative Review/Purge	101	10.1%
Other	129	12.9%
Cases Processed	998	100.0%
Cases Pending 12/31/2022	1,708	



Note: Clearance Rate = Cases Processed / New Cases Filed





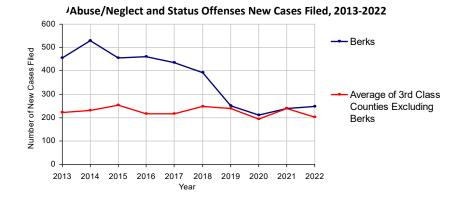
2022 Population estimate: 430,449 Class of County: 3rd No. of Common Pleas Court Judgeships: 13



# 2022 Juvenile Dependency - Petitions Pending Adjudication

	Abuse/ Neglect	Status Offenses	Total
Cases Pending 1/1/2022	48	0	48
New Petitions Filed in 2022	247	1	248
Other	20	0	20
Total Petitions Available for Processing	315	1	316
Processed by:			
Adjudicated Dependent			
Judge	222	0	222
Juvenile Court Hearing Officer	0	0	0
Adjudicated NOT Dependent			
Judge	24	0	24
Juvenile Court Hearing Officer	0	0	0
Withdrawn/Dismissed/Transferred	36	1	37
Other	1	0	1
Total Petitions Processed	283	1	284
Cases Pending 12/31/2022	32	0	32

Data provided by CPCMS



2022 Population estimate: 430,449 Class of County: 3rd No. of Common Pleas Court Judgeships: 13



### 2022 Juvenile Dependency - Adjudicated Dependent Inventory

	Abuse/ Neglect		Status Offenses	•	Total	
Cases Pending 1/1/2022	392		0		392	
New Adjudicated Dependent Cases	222		0		222	
Other	2		0		2	
Total Adjudicated Dependent Cases	616		0		616	
Court Supervision Terminated:						
Family Reunification	54	25.5%	0		54	25.5%
Adoption	74	34.9%	0		74	34.9%
Placement with a Relative/Guardian	55	25.9%	0		55	25.9%
Aged Out	18	8.5%	0		18	8.5%
Other Permanency Outcomes*	1	0.5%	0		1	0.5%
Other**	10	4.7%	0		10	4.7%
Total Adjudicated Dependent Cases Terminated	212	100.0%	0	100.0%	212	100.0%
Cases Pending 12/31/2022	404		0		404	

Data provided by CPCMS

\* Other Permanency Outcomes include: adjudicated delinquent, death due to natural causes, emancipation, permanent living arrangement, and parent has come forward.

\*\* Other includes cases where court supervision is terminated due to transfer out of jurisdiction, withdrawal and administrative closure.

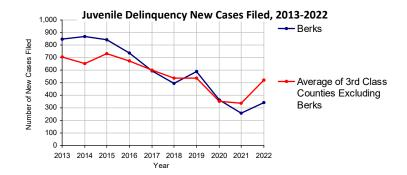
2022 Population estimate: 430,449 Class of County: 3rd No. of Common Pleas Court Judgeships: 13



### 2022 Juvenile Delinquency - Cases Pending Disposition

Begin Pending	155
New Cases	343
Consent Decree Revoked	15
Informal Adjustment Program Revoked	6
Alternative Program Revoked	0
Warrant Returned	10
Other	24
Total Cases Available for Disposition	553
Warrant Issued	14
Disposed by:	
Adjudicated Delinquent by a Judge	94
Adjudicated Delinquent by a Juvenile	
Court Hearing Officer	0
Consent Decree Entered	120
Informal Adjustment Program Entered	35
Warned and Counseled (Pre-Petition)	2
Dismissed/Withdrawn/Transferred	80
Transferred to Criminal Court	2
Other	26
Total Cases Disposed	359
End Pending	180

Data provided by CPCMS



2022 Population: 430,449 Class of County: 3rd No. of Common Pleas Judgeships: 13



### 2022 Delinquency - New Cases by Offense Type

Case Type	Felony	Misdemeanor	Summary	Total	
Person	59	85	0	144	42.0%
Property	54	52	0	106	30.9%
Drug	2	32	0	34	9.9%
Weapon	9	26	0	35	10.2%
Public Order	5	17	0	22	6.4%
Motor Vehicle - DWI/DUI	0	2	0	2	0.6%
Motor Vehicle - Other	0	0	0	0	0.0%
Other	0	0	0	0	0.0%
Total	129	214	0	343	100.0%
	37.6%	62.4%	0.0%	100.0%	

Data provided by CPCMS

Delinquency New Cases b	<b>by Offense Type, 2017-2022</b> % Change fro 2017 to 2022
Person	26.2%
Property	43.9%
Drug	-69.4%
Weapon	25.0%
Public Order	62.1%
Motor Vehicle - DWI/DUI	84.6%
Motor Vehicle - Other	
Other	-100.0%
	2017 2018 2019 2020 2021 2022

2022 Population estimate: 430,449 Class of County: 3rd No. of Common Pleas Court Judgeships: 13



### **2022 Juvenile Delinquency - Formal Dispositions**

Begin Pending	308
Adjudicated Delinquent by a Judge	94
Adjudicated Delinquent by a Juvenile Court Hearing Officer	0
Warrant Returned	15
Other	11
Total Adjudicated Delinquent Cases	428
Warrant Issued	14
Court Supervision Terminated:	
Conditions Satisfied	182
Compelling Reasons	6
Reached Age 21	8
Transferred to Another Juvenile Court	0
Other	6
Total Adjudicated Delinguent Cases	
•	202
End Pending	212

(R) - Revised Data provided by CPCMS

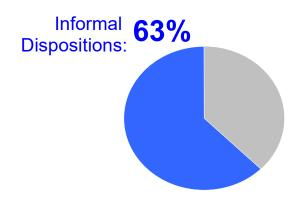
2022 Population estimate: 430,449 Class of County: 3rd No. of Common Pleas Court Judgeships: 13



### **2022 Juvenile Delinquency** - Informal Dispositions

Pending Consent Decrees	69
Pending Informal Adjustments	128
New Consent Decrees	120
New Informal Adjustments	25
Warrant Returned	1
Other	1
Cases Informally Disposed	344
Warrant Issued	4
Terminated by:	
Consent Decree Completed	90
Informal Adjustment Completed	24
Consent Decree Revoked	15
Informal Adjustment Program Revoked	6
Other	82
Total Informally Disposed Cases Terminated	217
End Pending	123

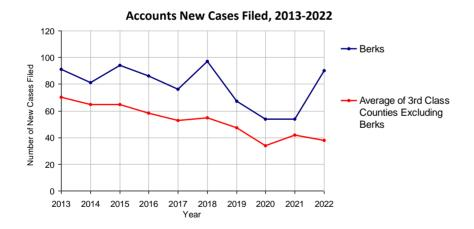
(R) - Revised Data provided by CPCMS



Delinquency Cases are disposed either formally, at a proceeding held before a judge or hearing officer, or informally without a proceeding. Informal dispositions include informal adjustments supervised by a juvenile probation officer; consent decrees agreed upon with the District Attorney after a petition is filed; or other prepetition process by the juvenile probation department.

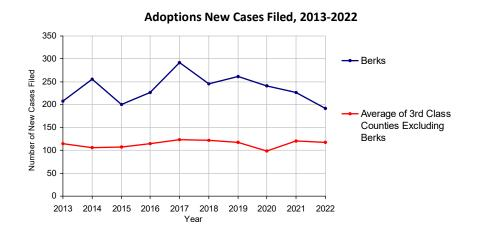


2022 Accounts	No. of Cases	
Cases Pending 1/1/2022	22	
New Cases Filed in 2022	90	
Cases Available for Processing	112	
Processed By:		
Contested before a Judge	0	
Contested before a Non-Judicial Officer	0	
Uncontested	69	94.5%
Other	4	5.5%
Cases Processed	73	100.0%
Cases Pending 12/31/2022	39	



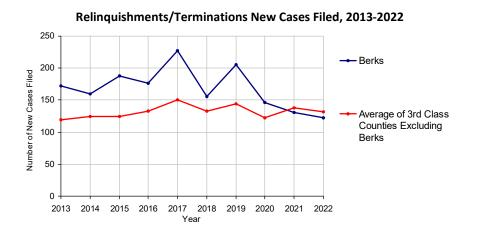


2022 Adoptions		No. of Cases	
Cases Pending 1/1/2022		55	
New Cases Filed in 2022		191	
Cases Available for Processing		246	
Processed By:			
Contested before a Judge	Granted	0	
	Denied	0	
Uncontested	Granted	207	96.3%
	Denied	1	0.5%
Other		7	3.3%
Cases Processed		215	100.0%
Cases Pending 12/31/2022		31	





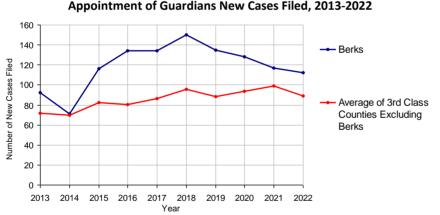
2022 Relinquishments/Terminations	No. of Cases	
Cases Pending 1/1/2022	57	
New Cases Filed in 2022	122	
Cases Available for Processing	179	
Processed By:		
Contested before a Judge	14	10.2%
Uncontested	114	83.2%
Other	9	6.6%
Cases Processed	137	100.0%
Cases Pending 12/31/2022	42	



2022 Population estimate: 430,449 Class of County: 3rd No. of Common Pleas Court Judgeships: 13



2022 Appointment of Guardians	No. of Cases	
Cases Pending 1/1/2022	17	
New Cases Filed in 2022	112	
Cases Available for Processing	129	
Processed By:		
Contested before a Judge	6	5.1%
Uncontested	101	86.3%
Other	10	8.5%
Cases Processed	117	100.0%
Cases Pending 12/31/2022	12	



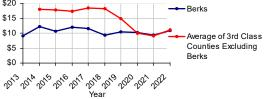
Appointment of Guardians New Cases Filed, 2013-2022

2022 Population estimate: 430,449 Class of County: 3rd No. of Common Pleas Court Judgeships: 13



### 2022 Jury Yield and Utilization

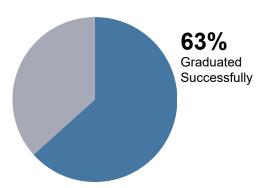
Jury Yield									
Qualification Questionnaires/Summonses Mailed:	45,145 A	A							
Returned Undeliverable:	1,700 E	3.8%							
Not Responded to:	2,045	4 = 0 (							
the Number of Prospective Jurors:									
Disqualified:	3,301 <sub>L</sub>	D 7.3% Of Qualification Questionnaires/							
Exempted:	1,805 E	4.0% Summonses							
Excused:	10,667 <sub>F</sub>	= 23.6% Mailed							
Deferred to New Term:	1,629	3.6%							
Deferred from Previous Term:	1,586 <i><sub>F</sub></i>	4 3.5%							
Total Number of Qualified Jurors Available for Service:	25,584	, 56.7%							
I=A-B-C-D-E-F-G+H									
Jury Utilization									
the Number of Jurors:		1100 A							
Reporting for Service:	4,429	17.3% Of Jurors Qualified							
Told Not to Report for Service:	18,388								
Sent to Courtroom for Jury Selection (Voir Dire):	3,189	72.0% Of Jurors Reporting							
Impaneled or Sworn (jurors/alternates):	858	19.4% for Service							
Removed for Cause/Hardship:	712								
Removed by Peremptory Challenge:	659								
Number of Jury Trials Started:	59								
Pool Days:	75								
Zero Panel Days	21	28.0% (Of Pool Days)							
Jury Costs									
Total Annual Budget for Juror Operations:	\$489,27	'б.00 J							
Average Cost Per Juror:	\$10.8	34 к							
K=J/A									
Average Cost Per Juror, 2013-2022									
\$15 Berks									

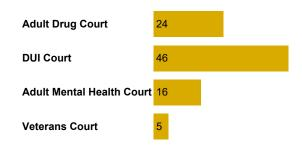


### **2022 Problem Solving Courts**

### 101 Discharges

Of All Court Participants Discharged:



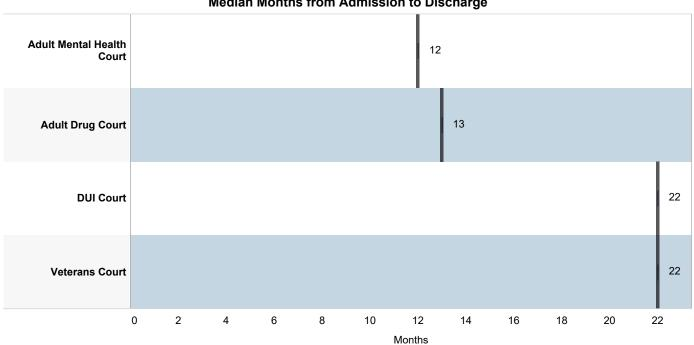


91 Admissions

#### **Discharge Reason**

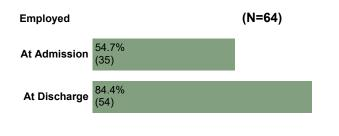
	Successfully Completed	Unsuccessful/ New Offense	Unsuccessful /Non-Compliant	Voluntarily Withdrew	Unsuccessful /Absconded	Other	Total Discharges
Adult Drug Court	10 (50.0%)		2 (10.0%)	4 (20.0%)	1 (5.0%)	3 (15.0%)	20 (100.0%)
DUI Court	36 (80.0%)	1 (2.2%)	6 (13.3%)		1 (2.2%)	1 (2.2%)	45 (100.0%)
Adult Mental Health Court	12 (52.2%)	1 <i>(4.3%)</i>	2 (8.7%)	2 (8.7%)	3 (13.0%)	3 (13.0%)	23 (100.0%)
Veterans Court	6 (46.2%)		3 (23.1%)	3 (23.1%)	1 (7.7%)		13 <i>(100.0%)</i>

### 2022 Problem Solving Courts



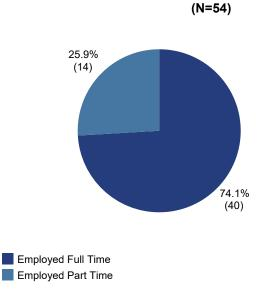
#### Median Months from Admission to Discharge

Among successful graduates, there was a 54% increase in employment.



17% (17) of all participants have improved in education level at discharge.

74% of the employed successful graduates were employed full time:



DEPARTMENT OF RESEARCH & STATISTICS

KIM NIEVES, PH.D. DIRECTOR

ANDREW GINDER, MPA ASSISTANT DIRECTOR

YAN LIU, M.S. SENIOR STATISTICAL ANALYST

SASANKA ADIKARI, PH.D DATA SCIENTIST

AMANDA PEREIRA RESEARCH ASSISTANT