2022 Crawford Court of Common Pleas Caseload Statistics for County





We are pleased to provide you with a copy of the 2022 County Caseload Display pages. They can also be viewed on the AOPC webpage at www.pacourts.us in the *News & Statistics* section under *Research & Statistics*.

Should you have any questions or comments, please do not hesitate to contact me at 717.231.3300.

Sincerely,

Sasanka Adikari, Ph.D.

Data Scientist

Department of Research and Statistics

Table of Contents

CPCMS Criminal	Page 1
CPCMS Criminal - New Cases by Case Type	Page 2
Civil	Page 3
Civil - Docketed Cases Listed by Case Type	Page 4
Protection From Abuse	Page 5
Spousal & Child Support and Paternity	Page 6
Custody/Partial Custody/Visitation	Page 7
Divorce	Page 8
Juvenile Dependency - Active Dependent Inventory	Page 9
Juvenile Dependency - Adjudicated Dependent Inventory	Page 10
Juvenile Delinquency - Cases Pending Disposition	Page 11
Juvenile Delinquency - New Cases by Case Type	Page 12
Juvenile Delinquency - Formal Dispositions	Page 13
Juvenile Delinquency - Informal Dispositions	Page 14
Accounts	Page 15
Adoptions	Page 16
Relinquishments/Terminations	Page 17
Appointment of Guardians	Page 18
Jury Yield and Utilization	Page 19

2022 Population estimate: 82,670

Class of County: 6th

No. of Common Pleas Court Judgeships: 3

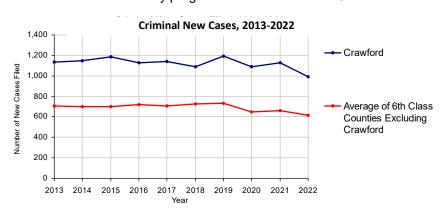


2022 Criminal	No. of Cases	
Cases Pending 1/1/2022	547	
New Cases Filed in 2022	993	
Reopened Cases	61	
Cases Available for Processing	1,601	
Processed by:		
Withdrawn/Dismissed	30	2.7%
Diversionary Disposition*	73	6.6%
Guilty Plea	936	85.2%
Non-Jury Trial	8	0.7%
Jury Trial	1	0.1%
Inactive	49	4.5%
Other	2	0.2%
Total Cases Processed	1,099	100.0%
Cases Pending 12/31/2022	502	
Cases Awaiting Sentencing	269	

Age of Pend as of 12/3	_	es
0-60 Days	167	33.3%
61-120 Days	157	31.3%
121-180 Days	64	12.7%
181-240 Days	32	6.4%
241-300 Days	19	3.8%
301-360 Days	10	2.0%
Over 360 Days	53	10.6%
Total	502	100.0%

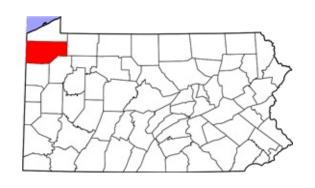
Data provided by CPCMS

^{*} Includes other diversionary programs such as Veterans Court.



2022 Population: 82,670 Class of County: 6th

No. of Common Pleas Judgeships: 3

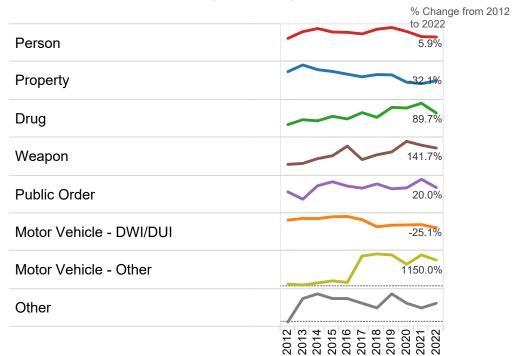


2022 Criminal - New Cases by Offense Type

Case Type	Felony	Misdemeanor	Summary	Total	
Person	83	59	1	143	14.4%
Property	104	92	3	199	20.0%
Drug	61	161	0	222	22.4%
Weapon	17	12	0	29	2.9%
Public Order	28	52	4	84	8.5%
Motor Vehicle - DWI/DUI	13	249	0	262	26.4%
Motor Vehicle - Other	0	21	29	50	5.0%
Other	3	0	1	4	0.4%
Total	309	646	38	993	100.0%
	31.1%	65.1%	3.8%	100.0%	

Data provided by CPCMS

Criminal New Cases by Offense Type, 2012-2022



Last Modified: August 21, 2023

Page 2

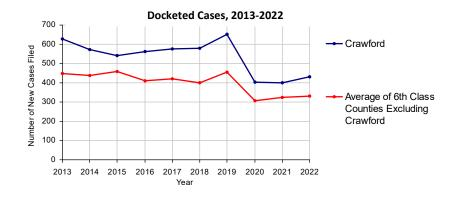
2022 Population estimate: 82,670

Class of County: 6th

No. of Common Pleas Court Judgeships: 3



2022 Civil	Civil Action	Other	Total			
Cases Pending 1/1/2022	404	160	564			
Docketed Cases	259	173	432			
Arbitration Appeals	2	0	2	A (D !!		
Transferred In	1	0	1	Age of Pendin	•	es
Returned to Active	1	4	5	as of 12/31		
Cases Available for Processing	667	337	1,004	(Civil Action	Only)	
_			-,	0-6 months	106	28.7%
Processed By:				7-12 months	46	12.5%
Default Judgments	96	49	145	13-18 months	39	10.6%
Cases Decided by Arbitration Boar	d 14	1	15	19-24 months	50	13.6%
Dispositive Motions	2	21	23	25-30 months	33	8.9%
Settlements	17	8	25	31-36 months	27	7.3%
Moved to Inactive Status	1	2	3	37-42 months	18	4.9%
Transferred/Withdrawn	1	8	9	43-48 months	16	4.3%
Dismissed/Discontinued	133	38	171	49-54 months	9	2.4%
Administrative Purge	33	17	50	55-60 months	8	2.2%
Other	1	11	12	61-66 months	7	1.9%
Jury Trial	0	0	0	67-72 months	3	0.8%
Non-Jury Trial	0	1	1	Over 72 months	7	1.9%
Total Cases Processed	298	156	454	Total	369	100.0%
Cases Pending 12/31/2022	369	181	550			



2022 Population estimate: 82,670

Class of County: 6th

No. of Common Pleas Court Judgeships: 3



2022 Civil - Docketed Cases Listed by Case Type

TORT	39	9.0%	REAL PROPERTY	131	30.3%
(does not include mass tort)			Ejectment*	9	
Intentional	4		Eminent Domain/Condemnation*	3	
Malicious Prosecution	0		Ground Rent	1	
Motor Vehicle	19		Landlord/Tenant Dispute	17	
Nuisance	0		Mortgage Foreclosure:		
Premise Liability	12		Residential*	81	
Product Liability	0		Commercial*	2	
Slander/Libel/Defamation	0		Partition of Real Property*	2	
Other	4		Quiet Title*	12	
MASS TORT	0		Other*	4	
Asbestos	0		CIVIL APPEALS	31	7.2%
Tobacco	0		- Administrative Agencies		
Toxic Tort - DES	0		Board of Assessment*	3	
Toxic Tort - Implant	0		Board of Elections*	0	
Toxic Waste	0		Dept. of Transportation*	22	
Other	0		Zoning Board*	0	
PROFESSIONAL LIABILITY	40	2 20/	Statutory Appeal - Other*	1	
Dental	10	2.3%	Other*	5	
Legal	0		MISCELLANEOUS	29	6.7%
Medical Malpractice	10		Common Law/		
Other	0		Statutory Arbitration*	1	
CONTRACT			Declaratory Judgment*	5	
CONTRACT (does not include judgments)	192	44.4%	Mandamus*	0	
Buyer Plaintiff	2		Non-Domestic Relations		
Debt Collection: Credit Card	88 88		Restraining Order*	2	
Debt Collection: Other	93		Quo Warranto*	0	
Employment Dispute:Discrimination	0		Replevin*	7	
Employment Dispute: Other	0		Other*	14	
Other	9				
			TOTAL DOCKETED CASES:	432	100.0%
Of the Docketed Cases:					
Pro Se Filings: 22 5.1%	Class	Action Suits:	0 MDJ Appeals:	2	3 5.3%

*Civil Other

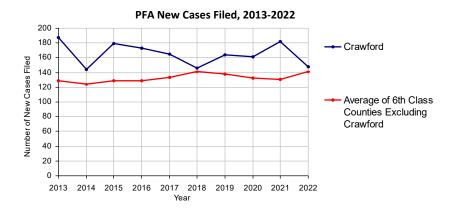
2022 Population estimate: 82,670

Class of County: 6th

No. of Common Pleas Court Judgeships: 3



2022 Protection From Abuse	No. of Petitions	.
Cases Pending 1/1/2022	9	
New Cases Filed in 2022	148	
Of these, Petitions Requesting Temporary Orders: 148 (100.0%)		
Temporary Orders DENIED: 6 (4.1%), Temporary Orders GRANTED: 142 (95.9%)		
Cases Available for Processing	157	
Processed By:		
Temporary Order DENIED After Ex Parte Hearing and No Evidentiary Hearing Scheduled	0	
Temporary Order DISMISSED After Evidentiary Hearing and No Final Order Entered	0	
Final Order DENIED After Evidentiary Hearing Before a Judge or a Judicial Officer	4	2.7%
Final Order GRANTED After Evidentiary Hearing Before a Judge or a Judicial Officer	15	10.0%
Plaintiff Did Not Appear For Evidentiary Hearing	23	15.3%
Final Order by STIPULATION OR AGREEMENT Between the Parties	68	45.3%
Petition WITHDRAWN by Plaintiff	39	26.0%
TRANSFERRED to Another Jurisdiction	0	
Other	1	0.7%
Cases Processed	150	100.0%
Cases Pending 12/31/2022	7	



2022 Population estimate: 82,670

Class of County: 6th

No. of Common Pleas Court Judgeships: 3

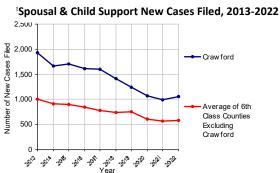


2022 Spousal & Child Support	No. of Petitions	5
Cases Pending 1/1/2022	149	
New Cases Filed in 2022	1,057	
Dockets Transferred In (+)	8	
Dockets Transferred Out (-)	13	
Cases Available for Processing	1,201	
Processed By:		
Judge	26	2.5%
Intake Officer	1,030	97.5%
Hearing Officer	0	
Other	0	
Cases Processed	1,056	100.0%
Cases Pending 12/31/2022	145	

Data provided by PACSES

2022 Paternity	No. of Cases	
Acknowledgements Filed:		
Non-Domestic Relations Section	82	87.2%
During Conference	0	
Non-Stipulated (post genetic test)	0	
Pre-Trial Conference	12	12.8%
Total	94	100.0%
Established:		
Stipulated by Genetic Tests	20	42.6%
Default - Father Failed to Appear	6	12.8%
Adjudication by Court Proceeding	0	
Out of State	21	44.7%
Total	47	100.0%
Cases Pending 12/31/2022	11	

Data provided by PACSES



DEFINITIONS:

ACKNOWLEDGEMENTS FILED:

NON-DOMESTIC RELATIONS SECTION: The voluntary Acknowledgement of Paternity by the alleged father. DURING CONFERENCE: The alleged father signed the Acknowledgement of Paternity-Waiver of Trial (PE-010) at the initial child support conference.

NON-STIPULATED (POST GENETIC TEST): The alleged father signed the Acknowledgement of Paternity-Waiver of Trial after genetic tests were conducted and resulted in the alleged father being determined to be the biological father. PRE-TRIAL CONFERENCE: The alleged father signed the Acknowledgement of Paternity-Waiver of Trial at the pre-trial conference.

ESTABLISHED:

STIPULATED BY GENETIC TESTS: The alleged father requested genetic tests and signed a stipulation that if the test results had a 99% or higher probability of paternity then the alleged father would be stipulated as the biological father of the child.

DEFAULT - FATHER FAILED TO APPEAR: The alleged father failed to appear after being served for either a support conference, hearing, or genetic test and a default paternity order was entered by the court.

ADJUDICATION BY COURT PROCEEDING: The alleged father was determined to be the biological father of the child through a court proceeding.

OUT OF STATE: Paternity was established in another state, "Out of state only".

2022 Population Estimate: 82,670

Class of County: 6th

No. of Common Pleas Court Judgeships: 3



2022 Custody/Partial Custody/Visitation	No. of Petitions	
Cases Pending 1/1/2022	290	
New Cases Filed in 2022	454	
Cases Available for Processing	744	
Processed By:		
Judge	37	7.2%
Non-Judicial Officer	299	58.1%
Administrative Review/Purge	0	
Other	179	34.8%
Cases Processed	515	100.0%
Cases Pending 12/31/2022	229	



600 500 Number of New Cases 400 <u>=</u>300 200 100 2013 2014 2015 2016 2017 2018 2019 2020 2021 2022 Year --- Crawford

> Average of 6th Class Counties Excluding Crawford

 $\ensuremath{^{\text{Ca}}\text{Cases}}$ Pending at the End of Year, 2013-2022 800 Number of Cases Pending 500 500 300 200 100

2013 2014 2015 2016 2017 2018 2019 2020 2021 2022

Year

Note: Clearance Rate = Cases Processed / New Cases Filed

Clearance Rate, 2013-2022

180% 160% 140%

Note: The unusually high clearance rate in 2014 was due to an administrative review and purge.

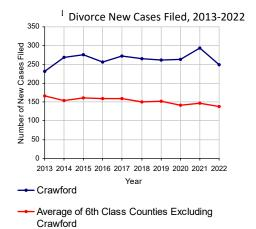
2022 Population estimate: 82,670

Class of County: 6th

No. of Common Pleas Court Judgeships: 3

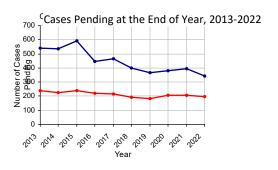


2022 Divorce	No. of Petitions	
Cases Pending 1/1/2022	395	
New Cases Filed in 2022	250	
Cases Available for Processing	645	
Processed By:		
Contested Before a Judge	0	
Contested Before a Non-Judicial Officer	7	2.3%
Uncontested	244	80.5%
Administrative Review/Purge	38	12.5%
Other	14	4.6%
Cases Processed	303	100.0%
Cases Pending 12/31/2022	342	



Last Modified: October 9, 2023

Note: Clearance Rate = Cases Processed / New Cases Filed



2022 Population estimate: 82,670

Class of County: 6th

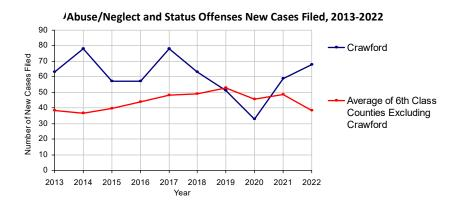
No. of Common Pleas Court Judgeships: 3



2022 Juvenile Dependency - Petitions Pending Adjudication

	Abuse/ Neglect	Status Offenses	Total
Cases Pending 1/1/2022	21	0	21
New Petitions Filed in 2022	58	10	68
Other	11	0	11
Total Petitions Available for Processing	90	10	100
Processed by:			
Adjudicated Dependent			
Judge	1	0	1
Juvenile Court Hearing Officer	39	2	41
Adjudicated NOT Dependent			
Judge	0	0	0
Juvenile Court Hearing Officer	0	0	0
Withdrawn/Dismissed/Transferred	9	1	10
Other	15	1	16
Total Petitions Processed	64	4	68
Cases Pending 12/31/2022	26	6	32

Data provided by CPCMS



Last Modified: August 30, 2023 Page 9

2022 Population estimate: 82,670

Class of County: 6th

No. of Common Pleas Court Judgeships: 3



2022 Juvenile Dependency - Adjudicated Dependent Inventory

	Abuse/ Neglect		Status Offenses	i	Total	
Cases Pending 1/1/2022	78		3		81	
New Adjudicated Dependent Cases	40		2		42	
Other	1		0		1	
Total Adjudicated Dependent Cases	119		5		124	
Court Supervision Terminated:						
Family Reunification	7	18.4%	0		7	18.4%
Adoption	6	15.8%	0		6	15.8%
Placement with a Relative/Guardian	7	18.4%	0		7	18.4%
Aged Out	3	7.9%	0		3	7.9%
Other Permanency Outcomes*	1	2.6%	0		1	2.6%
Other**	14	36.8%	0		14	36.8%
Total Adjudicated Dependent Cases Terminated	38	100.0%	0	100.0%	38	100.0%
Cases Pending 12/31/2022	81		5		86	

Data provided by CPCMS

Last Modified: August 30, 2023 Page 10

^{*} Other Permanency Outcomes include: adjudicated delinquent, death due to natural causes, emancipation, permanent living arrangement, and parent has come forward.

^{**} Other includes cases where court supervision is terminated due to transfer out of jurisdiction, withdrawal and administrative closure.

2022 Population estimate: 82,670

Class of County: 6th

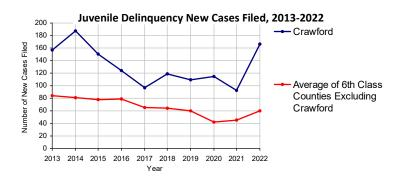
No. of Common Pleas Court Judgeships: 3



2022 Juvenile Delinquency - Cases Pending Disposition


Begin Pending	38
New Cases	166
Consent Decree Revoked	1
Informal Adjustment Program Revoked	0
Alternative Program Revoked	0
Warrant Returned	0
Other	10
Total Cases Available for Disposition	215
Warrant Issued	4
Disposed by:	
Adjudicated Delinquent by a Judge	22
Adjudicated Delinquent by a Juvenile	
Court Hearing Officer	40
Consent Decree Entered	24
Informal Adjustment Program Entered	0
Warned and Counseled (Pre-Petition)	0
Dismissed/Withdrawn/Transferred	28
Transferred to Criminal Court	0
Other	6
Total Cases Disposed	120
End Pending	91
D. / LILL ODONIO	

Data provided by CPCMS



2022 Population: 82,670 Class of County: 6th

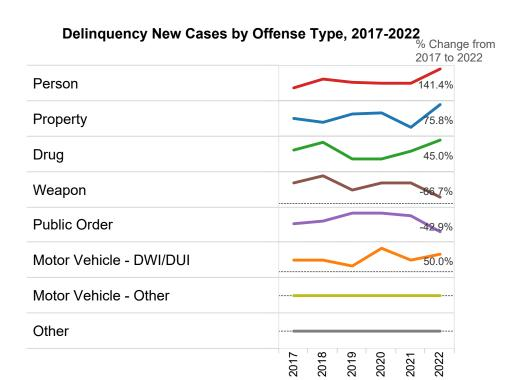
No. of Common Pleas Judgeships: 3



2022 Delinquency - New Cases by Offense Type

Case Type	Felony	Misdemeanor	Summary	Total	
Person	17	53	0	70	42.2%
Property	31	27	0	58	34.9%
Drug	0	29	0	29	17.5%
Weapon	0	2	0	2	1.2%
Public Order	0	4	0	4	2.4%
Motor Vehicle - DWI/DUI	0	3	0	3	1.8%
Motor Vehicle - Other	0	0	0	0	0.0%
Other	0	0	0	0	0.0%
Total	48	118	0	166	100.0%
	28.9%	71.1%	0.0%	100.0%	

Data provided by CPCMS



Last Modified: August 21, 2023

Page 12

2022 Population estimate: 82,670

Class of County: 6th

No. of Common Pleas Court Judgeships: 3



2022 Juvenile Delinquency - Formal Dispositions

Begin Pending	94
Adjudicated Delinquent by a Judge	22
Adjudicated Delinquent by a Juvenile	40
Court Hearing Officer	40
Warrant Returned	1
Other	3
Total Adjudicated Delinquent Cases	160
Warrant Issued	1
Court Supervision Terminated:	
Conditions Satisfied	44
Compelling Reasons	0
Reached Age 21	1
Transferred to Another Juvenile Court	0
Other	3
Total Adjudicated Delinquent Cases	
Terminated	48
End Pending	111

(R) - Revised

Data provided by CPCMS

Page 13

2022 Population estimate: 82,670

Class of County: 6th

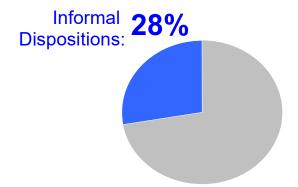
No. of Common Pleas Court Judgeships: 3



2022 Juvenile Delinquency - Informal Dispositions

Pending Consent Decrees	17
Pending Informal Adjustments	0
New Consent Decrees	24
New Informal Adjustments	0
Warrant Returned	0
Other	0
Cases Informally Disposed	41
Warrant Issued	0
Terminated by:	
Consent Decree Completed	25
Informal Adjustment Completed	0
Consent Decree Revoked	1
Informal Adjustment Program Revoked	0
Other	4
Total Informally Disposed Cases Terminated	30
End Pending	11
(D) D : 1	

(R) - Revised Data provided by CPCMS

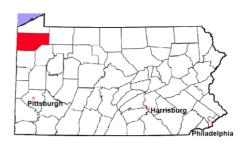


Delinquency Cases are disposed either formally, at a proceeding held before a judge or hearing officer, or informally without a proceeding. Informal dispositions include informal adjustments supervised by a juvenile probation officer; consent decrees agreed upon with the District Attorney after a petition is filed; or other prepetition process by the juvenile probation department.

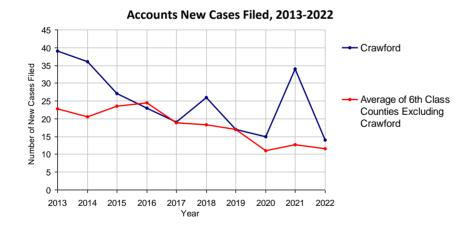
2022 Population estimate: 82,670

Class of County: 6th

No. of Common Pleas Court Judgeships: 3



2022 Accounts	No. of Cases	
Cases Pending 1/1/2022	25	
New Cases Filed in 2022	14	
Cases Available for Processing	39	
Processed By:		
Contested before a Judge	0	
Contested before a Non-Judicial Officer	0	
Uncontested	14	100.0%
Other	0	
Cases Processed	14	100.0%
Cases Pending 12/31/2022	25	



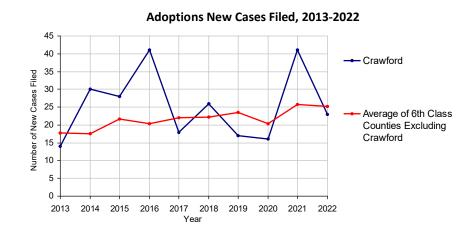
2022 Population estimate: 82,670

Class of County: 6th

No. of Common Pleas Court Judgeships: 3



2022 Adoptions		No. of Cases	
Cases Pending 1/1/2022		0	
New Cases Filed in 2022		23	
Cases Available for Processing		23	
Processed By:			
Contested before a Judge	Granted	0	
	Denied	0	
Uncontested	Granted	23	100.0%
	Denied	0	
Other		0	
Cases Processed		23	100.0%
Cases Pending 12/31/2022		0	



2022 Population estimate: 82,670

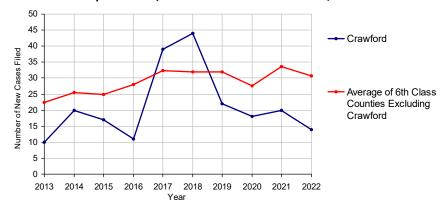
Class of County: 6th

No. of Common Pleas Court Judgeships: 3



2022 Relinquishments/Terminations	No. of Cases	
Cases Pending 1/1/2022	1	
New Cases Filed in 2022	14	
Cases Available for Processing	15	
Processed By:		
Contested before a Judge	0	
Uncontested	13	100.0%
Other	0	
Cases Processed	13	100.0%
Cases Pending 12/31/2022	2	

Relinquishments/Terminations New Cases Filed, 2013-2022



2022 Population estimate: 82,670

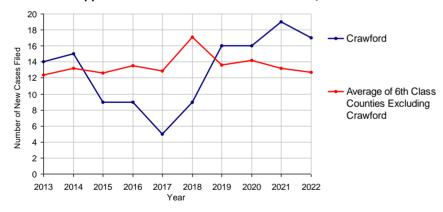
Class of County: 6th

No. of Common Pleas Court Judgeships: 3



2022 Appointment of Guardians	No. of Cases	
Cases Pending 1/1/2022	11	
New Cases Filed in 2022	17	
Cases Available for Processing	28	
Processed By:		
Contested before a Judge	0	
Uncontested	21	95.5%
Other	1	4.5%
Cases Processed	22	100.0%
Cases Pending 12/31/2022	6	

Appointment of Guardians New Cases Filed, 2013-2022



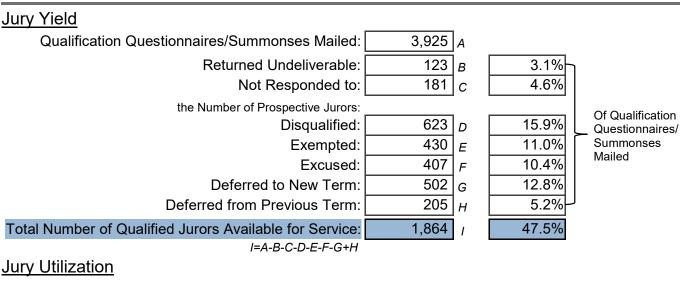
2022 Population estimate: 82,670

Class of County: 6th

No. of Common Pleas Court Judgeships: 3



2022 Jury Yield and Utilization



the Number of Juroi	rs:	Jurors	of J	ber	Num	the
---------------------	-----	--------	------	-----	-----	-----

Reporting for Service:	230
Told Not to Report for Service:	1,527
Sent to Courtroom for Jury Selection (Voir Dire):	124
Impaneled or Sworn (jurors/alternates):	28
Removed for Cause/Hardship:	10
Removed by Peremptory Challenge:	28

2 Number of Jury Trials Started: 5

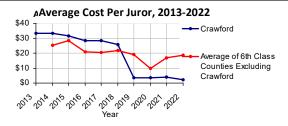
Pool Days: 2 Zero Panel Days

	12.3%	Of Jurors Qualified
Crodicio reporting	81.9%	and Available
12 2% Tor Service	53.9%	Of Jurors Reporting
12.270	12.2%	for Service

40.0% (Of Pool Days)

Jury Costs

Total Annual Budget for Juror Operations:	\$8,361.00	J
Average Cost Per Juror:	\$2.13	Κ
K=.1/A		



Page 19 Last Modified: October 9, 2023

DEPARTMENT OF RESEARCH & STATISTICS

KIM NIEVES, PH.D.
DIRECTOR

ANDREW GINDER, MPA
ASSISTANT DIRECTOR

YAN LIU, M.S.
SENIOR STATISTICAL ANALYST

SASANKA ADIKARI, PH.D DATA SCIENTIST

AMANDA PEREIRA RESEARCH ASSISTANT