2022 Cumberland Court of Common Pleas Caseload Statistics for





We are pleased to provide you with a copy of the 2022 County Caseload Display pages. They can also be viewed on the AOPC webpage at www.pacourts.us in the *News & Statistics* section under *Research & Statistics*.

Should you have any questions or comments, please do not hesitate to contact me at 717.231.3300.

Sincerely,

Sasanka Adikari, Ph.D.

Data Scientist

Department of Research and Statistics

Table of Contents

CPCMS Criminal	Page 1
CPCMS Criminal - New Cases by Case Type	Page 2
Civil	Page 3
Civil - Docketed Cases Listed by Case Type	Page 4
Protection From Abuse	Page 5
Spousal & Child Support and Paternity	Page 6
Custody/Partial Custody/Visitation	Page 7
Divorce	Page 8
Juvenile Dependency - Active Dependent Inventory	Page 9
Juvenile Dependency - Adjudicated Dependent Inventory	Page 10
Juvenile Delinquency - Cases Pending Disposition	Page 11
Juvenile Delinquency - New Cases by Case Type	Page 12
Juvenile Delinquency - Formal Dispositions	Page 13
Juvenile Delinquency - Informal Dispositions	Page 14
Accounts	Page 15
Adoptions	Page 16
Relinquishments/Terminations	Page 17
Appointment of Guardians	Page 18
Jury Yield and Utilization	Page 19
Problem Solving Courts	Pages 20-2

2022 Population estimate: 268,579

Class of County: 3rd

No. of Common Pleas Court Judgeships: 7

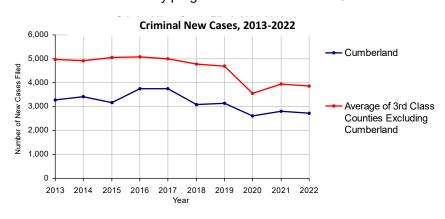


2022 Criminal	No. of Cases	
Cases Pending 1/1/2022	1,717	
New Cases Filed in 2022	2,714	
Reopened Cases	224	
Cases Available for Processing	4,655	
Processed by:		
Withdrawn/Dismissed	176	5.7%
Diversionary Disposition*	690	22.3%
Guilty Plea	1,976	63.7%
Non-Jury Trial	27	0.9%
Jury Trial	33	1.1%
Inactive	185	6.0%
Other	14	0.5%
Total Cases Processed	3,101	100.0%
Cases Pending 12/31/2022	1,554	
Cases Awaiting Sentencing	360	

Age of Pendas of 12/	-	es
0-60 Days	395	25.4%
61-120 Days	348	22.4%
121-180 Days	249	16.0%
181-240 Days	170	10.9%
241-300 Days	95	6.1%
301-360 Days	105	6.8%
Over 360 Days	192	12.4%
Total	1,554	100.0%

Data provided by CPCMS

^{*} Includes other diversionary programs such as Veterans Court.



2022 Population: 268,579 Class of County: 3rd

No. of Common Pleas Judgeships: 7

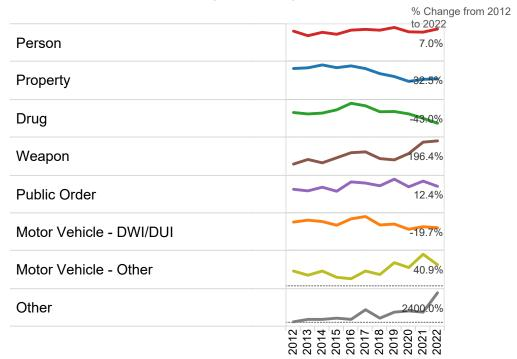


2022 Criminal - New Cases by Offense Type

Case Type	Felony	Misdemeanor	Summary	Total	
Person	277	244	0	521	19.2%
Property	385	235	0	620	22.8%
Drug	105	123	0	228	8.4%
Weapon	57	25	1	83	3.1%
Public Order	75	133	0	208	7.7%
Motor Vehicle - DWI/DUI	66	932	0	998	36.8%
Motor Vehicle - Other	2	29	0	31	1.1%
Other	25	0	0	25	0.9%
Total	992	1,721	1	2,714	100.0%
	36.6%	63.4%	0.0%	100.0%	

Data provided by CPCMS

Criminal New Cases by Offense Type, 2012-2022



Last Modified: August 21, 2023

Page 2

2022 Population estimate: 268,579

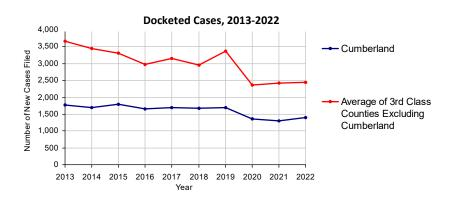
Class of County: 3rd

No. of Common Pleas Court Judgeships: 7



2022 Civil	Civil Action	Other	Total			
Cases Pending 1/1/2022	1,633	808	2,441 ^{(F}	R)		
Docketed Cases	906	499	1,405			
Arbitration Appeals	6	1	7			
Transferred In	0	0	0	Age of Pendi	-	es
Returned to Active	2,217	1,206	3,423	as of 12/3		
Cases Available for Processing	4,762	2,514	7,276	(Civil Actio	n Only)	
	•	,	,	0-6 months	384	25.8%
Processed By:				7-12 months	201	13.5%
Default Judgments	276	101	377	13-18 months	195	13.1%
Cases Decided by Arbitration Boar	d 30	3	33	19-24 months	164	11.0%
Dispositive Motions	21	10	31	25-30 months	156	10.5%
Settlements	391	98	489	31-36 months	146	9.8%
Moved to Inactive Status	5	0	5	37-42 months	18	1.2%
Transferred/Withdrawn	67	24	91	43-48 months	38	2.6%
Dismissed/Discontinued	0	0	0	49-54 months	53	3.6%
Administrative Purge	77	57	134	55-60 months	41	2.8%
Other	2,405	1,095	3,500	61-66 months	26	1.7%
Jury Trial	0	0	0	67-72 months	20	1.3%
Non-Jury Trial	0	0	0	Over 72 months	48	3.2%
Total Cases Processed	3,272	1,388	4,660	Total	1,490*	100.0%
Cases Pending 12/31/2022	1,490	1,126	2,616			

(R) - Revised



2022 Population estimate: 268,579

Class of County: 3rd

No. of Common Pleas Court Judgeships: 7



2022 Civil - Docketed Cases Listed by Case Type

TORT	203	14.4%	REAL I	PROPERT	Y	267	19.0%
(does not include mass tort)			Ejectme	nt*		20	
Intentional	7		Eminent	Domain/Co	ondemnation*	0	
Malicious Prosecution	0		Ground	Rent		0	
Motor Vehicle	118		_	d/Tenant Dis	spute	31	
Nuisance	1			e Foreclosu	•	•	
Premise Liability	37			Residential*		178	
Product Liability	0			Commercial ³	k	3	
Slander/Libel/Defamation	4			of Real Pro		6	
Other	36		Quiet Ti		porty	11	
MASS TORT	0		Other*			18	
Asbestos	0		CIVII	APPEALS		161	11.5%
Tobacco	0			ministrative	Agencies		111070
Toxic Tort - DES	0			f Assessme	•	1	
Toxic Tort - Implant	0			f Elections*		4	
Toxic Waste	0			Transporta	tion*	87	
Other	0		Zoning I			5	
DDOFFECIONAL LIADULTV			Statutor	y Appeal - C	Other*	4	
PROFESSIONAL LIABILITY	23	1.6%	Other*			60	
Dental	2		MISCE	LLANEOU	e	400	= 00/
Legal	2				<u> </u>	102	7.3%
Medical Malpractice	14		Commo			0	
Other	5			atutory Arbit		0	
CONTRACT	649	46.2%	Mandan	t <mark>ory Judgme</mark>	ent"	7	
(does not include judgments)					tiana	0	
Buyer Plaintiff	18			mestic Rela		_	
Debt Collection: Credit Card	271			<mark>estraining O</mark>	rder"	5 1	
Debt Collection: Other	289		Quo Wa			-	
Employment Dispute:Discrimination	3		Replevi	ן"		10 70	
Employment Dispute: Other	5		Other*			79	
Other	63		TOTAL	DOOKETE	0.4050	4 405	400.00/
Of the Docketed Cases:			IUIAL	DOCKETE	J CASES:	1,405	100.0%
Pro Se Filings: 135 9.6%	Class	Action Suits:	2	0.1%	MDJ Appeals:	10	7.6%

*Civil Other

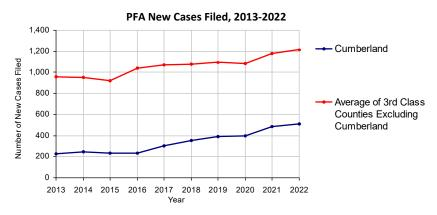
2022 Population estimate: 268,579

Class of County: 3rd

No. of Common Pleas Court Judgeships: 7



2022 Protection From Abuse	No. of Petitions	i
Cases Pending 1/1/2022	319	
New Cases Filed in 2022	508	
Of these, Petitions Requesting Temporary Orders: 496 (97.6%)		
Temporary Orders DENIED: 81 (16.3%), Temporary Orders GRANTED: 415 (83.7%)		
Cases Available for Processing	827	
Processed By:		
Temporary Order DENIED After Ex Parte Hearing and No Evidentiary Hearing Scheduled	7	1.7%
Temporary Order DISMISSED After Evidentiary Hearing and No Final Order Entered	10	2.5%
Final Order DENIED After Evidentiary Hearing Before a Judge or a Judicial Officer	19	4.7%
Final Order GRANTED After Evidentiary Hearing Before a Judge or a Judicial Officer	97	23.8%
Plaintiff Did Not Appear For Evidentiary Hearing	37	9.1%
Final Order by STIPULATION OR AGREEMENT Between the Parties	130	31.9%
Petition WITHDRAWN by Plaintiff	108	26.5%
TRANSFERRED to Another Jurisdiction	0	
Other	0	
Cases Processed	408	100.0%
Cases Pending 12/31/2022	419	



2022 Population estimate: 268,579

Class of County: 3rd

No. of Common Pleas Court Judgeships: 7

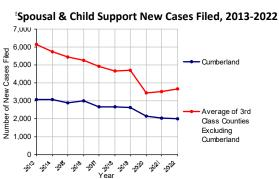


2022 Spousal & Child Support	No. of Petitions	3
Cases Pending 1/1/2022	296	
New Cases Filed in 2022	2,012	
Dockets Transferred In (+)	28	
Dockets Transferred Out (-)	31	
Cases Available for Processing	2,305	
Processed By:		
Judge	10	0.5%
Intake Officer	1,766	92.9%
Hearing Officer	125	6.6%
Other	0	
Cases Processed	1,901	100.0%
Cases Pending 12/31/2022	404	

Data provided by PACSES

2022 Paternity	No. of Cases	
Acknowledgements Filed:		
Non-Domestic Relations Section	239	88.5%
During Conference	18	6.7%
Non-Stipulated (post genetic test)	0	
Pre-Trial Conference	13	4.8%
Total	270	100.0%
Established:		
Stipulated by Genetic Tests	2	3.8%
Default - Father Failed to Appear	19	36.5%
Adjudication by Court Proceeding	0	
Out of State	31	59.6%
Total	52	100.0%
Cases Pending 12/31/2022	53	

Data provided by PACSES



DEFINITIONS:

ACKNOWLEDGEMENTS FILED:

NON-DOMESTIC RELATIONS SECTION: The voluntary Acknowledgement of Paternity by the alleged father. DURING CONFERENCE: The alleged father signed the Acknowledgement of Paternity-Waiver of Trial (PE-010) at the initial child support conference.

NON-STIPULATED (POST GENETIC TEST): The alleged father signed the Acknowledgement of Paternity-Waiver of Trial after genetic tests were conducted and resulted in the alleged father being determined to be the biological father. PRE-TRIAL CONFERENCE: The alleged father signed the Acknowledgement of Paternity-Waiver of Trial at the pre-trial conference.

ESTABLISHED:

STIPULATED BY GENETIC TESTS: The alleged father requested genetic tests and signed a stipulation that if the test results had a 99% or higher probability of paternity then the alleged father would be stipulated as the biological father of the child.

DEFAULT - FATHER FAILED TO APPEAR: The alleged father failed to appear after being served for either a support conference, hearing, or genetic test and a default paternity order was entered by the court.

ADJUDICATION BY COURT PROCEEDING: The alleged father was determined to be the biological father of the child through a court proceeding.

OUT OF STATE: Paternity was established in another state, "Out of state only".

2022 Population Estimate: 268,579

Class of County: 3rd

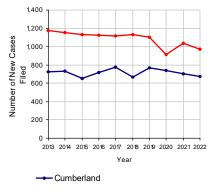
No. of Common Pleas Court Judgeships: 7



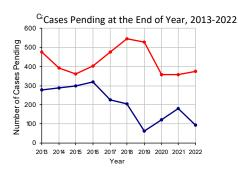
2022 Custody/Partial Custody/Visitation	No. of Petitions	
Cases Pending 1/1/2022	181	
New Cases Filed in 2022	673	
Cases Available for Processing	854	
Processed By:		
Judge	147	19.3%
Non-Judicial Officer	560	73.6%
Administrative Review/Purge	0	
Other	54	7.1%
Cases Processed	761	100.0%
Cases Pending 12/31/2022	93	



 $^{\rm C}$ Custody/Partial Custody/Visitation New Cases Filed, 2013-2022



 Average of 3rd Class Counties Excluding Cumberland Note: Clearance Rate = Cases Processed / New Cases Filed



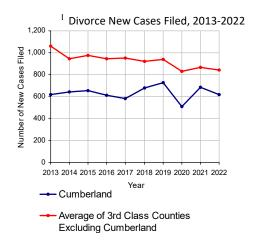
2022 Population estimate: 268,579

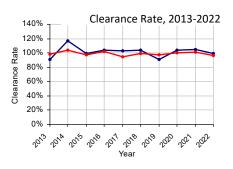
Class of County: 3rd

No. of Common Pleas Court Judgeships: 7

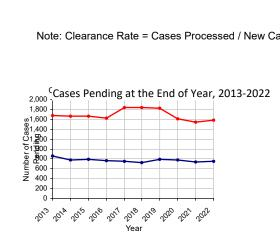


2022 Divorce	No. of Petitions	
Cases Pending 1/1/2022	744	
New Cases Filed in 2022	621	
Cases Available for Processing	1,365	
Processed By:		
Contested Before a Judge	0	
Contested Before a Non-Judicial Officer	11	1.8%
Uncontested	586	95.3%
Administrative Review/Purge	0	
Other	18	2.9%
Cases Processed	615	100.0%
Cases Pending 12/31/2022	750	





Note: Clearance Rate = Cases Processed / New Cases Filed



2022 Population estimate: 268,579

Class of County: 3rd

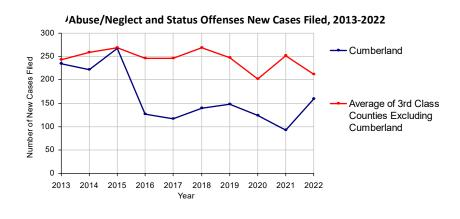
No. of Common Pleas Court Judgeships: 7



2022 Juvenile Dependency - Petitions Pending Adjudication

	Abuse/ Neglect	Status Offenses	Total
Cases Pending 1/1/2022	15	0	15
New Petitions Filed in 2022	157	2	159
Other	21	0	21
Total Petitions Available for Processing	193	2	195
Processed by:			
Adjudicated Dependent			
Judge	3	0	3
Juvenile Court Hearing Officer	109	1	110
Adjudicated NOT Dependent			
Judge	0	0	0
Juvenile Court Hearing Officer	7	0	7
Withdrawn/Dismissed/Transferred	20	0	20
Other	19	1	20
Total Petitions Processed	158	2	160
Cases Pending 12/31/2022	35	0	35

Data provided by CPCMS



Last Modified: August 30, 2023 Page 9

2022 Population estimate: 268,579

Class of County: 3rd

No. of Common Pleas Court Judgeships: 7



2022 Juvenile Dependency - Adjudicated Dependent Inventory

	Abuse/ Neglect		Status Offenses	;	Total	
Cases Pending 1/1/2022	226		2		228	
New Adjudicated Dependent Cases	112		1		113	
Other	2		0		2	
Total Adjudicated Dependent Cases	340		3		343	
Court Supervision Terminated:						
Family Reunification	41	34.2%	0		41	33.9%
Adoption	42	35.0%	0		42	34.7%
Placement with a Relative/Guardian	21	17.5%	0		21	17.4%
Aged Out	9	7.5%	1	100.0%	10	8.3%
Other Permanency Outcomes*	2	1.7%	0		2	1.7%
Other**	5	4.2%	0		5	4.1%
Total Adjudicated Dependent Cases Terminated	120	100.0%	1	100.0%	121	100.0%
Cases Pending 12/31/2022	220		2		222	

Data provided by CPCMS

Last Modified: August 30, 2023 Page 10

^{*} Other Permanency Outcomes include: adjudicated delinquent, death due to natural causes, emancipation, permanent living arrangement, and parent has come forward.

^{**} Other includes cases where court supervision is terminated due to transfer out of jurisdiction, withdrawal and administrative closure.

2022 Population estimate: 268,579

Class of County: 3rd

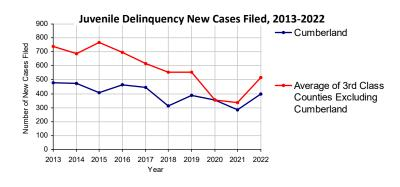
No. of Common Pleas Court Judgeships: 7



2022 Juvenile Delinquency - Cases Pending Disposition

Begin Pending	111
New Cases	398
Consent Decree Revoked	9
Informal Adjustment Program Revoked	12
Alternative Program Revoked	0
Warrant Returned	2
Other	32
Total Cases Available for Disposition	564
Warrant Issued	1
Disposed by:	
Adjudicated Delinquent by a Judge	43
Adjudicated Delinquent by a Juvenile Court Hearing Officer	0
Consent Decree Entered	110
Informal Adjustment Program Entered	142
Warned and Counseled (Pre-Petition)	0
Dismissed/Withdrawn/Transferred	103
Transferred to Criminal Court	0
Other	3
Total Cases Disposed	401
End Pending	162

Data provided by CPCMS



2022 Population: 268,579 Class of County: 3rd

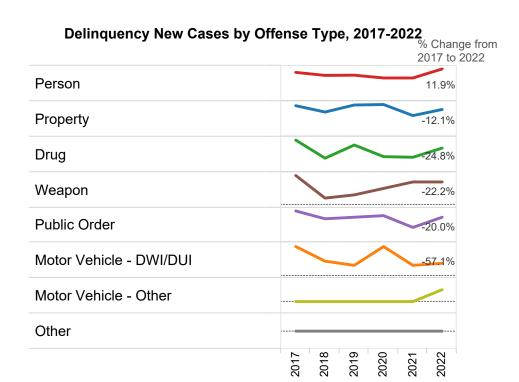
No. of Common Pleas Judgeships: 7



2022 Delinquency - New Cases by Offense Type

Case Type	Felony	Misdemeanor	Summary	Total	
Person	40	110	0	150	37.7%
Property	49	67	0	116	29.1%
Drug	3	76	0	79	19.8%
Weapon	1	13	0	14	3.5%
Public Order	5	27	0	32	8.0%
Motor Vehicle - DWI/DUI	0	6	0	6	1.5%
Motor Vehicle - Other	0	1	0	1	0.3%
Other	0	0	0	0	0.0%
Total	98	300	0	398	100.0%
	24.6%	75.4%	0.0%	100.0%	

Data provided by CPCMS



Last Modified: August 21, 2023

Page 12

2022 Population estimate: 268,579

Class of County: 3rd

No. of Common Pleas Court Judgeships: 7



2022 Juvenile Delinquency - Formal Dispositions

Begin Pending	112
Adjudicated Delinquent by a Judge	43
Adjudicated Delinquent by a Juvenile	•
Court Hearing Officer	0
Warrant Returned	3
Other	2
Total Adjudicated Delinquent Cases	160
Warrant Issued	1
Court Supervision Terminated:	
Conditions Satisfied	50
Compelling Reasons	10
Reached Age 21	3
Transferred to Another Juvenile Court	0
Other	1
Total Adjudicated Delinquent Cases	
Terminated	64
End Pending	95
(D) D : : (c)	

(R) - Revised

Data provided by CPCMS

Page 13

2022 Population estimate: 268,579

Class of County: 3rd

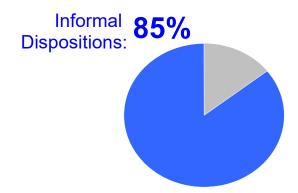
No. of Common Pleas Court Judgeships: 7



2022 Juvenile Delinquency - Informal Dispositions

zozz outomio Bomiquonoy	
Pending Consent Decrees	50
Pending Informal Adjustments	24
New Consent Decrees	110
New Informal Adjustments	142
Warrant Returned	0
Other	0
Cases Informally Disposed	326
Warrant Issued	2
Terminated by:	
Consent Decree Completed	78
Informal Adjustment Completed	108
Consent Decree Revoked	9
Informal Adjustment Program Revoked	12
Other	10
Total Informally Disposed Cases Terminated	217
End Pending	107
(D) Deviced	

(R) - Revised Data provided by CPCMS



Delinquency Cases are disposed either formally, at a proceeding held before a judge or hearing officer, or informally without a proceeding. Informal dispositions include informal adjustments supervised by a juvenile probation officer; consent decrees agreed upon with the District Attorney after a petition is filed; or other prepetition process by the juvenile probation department.

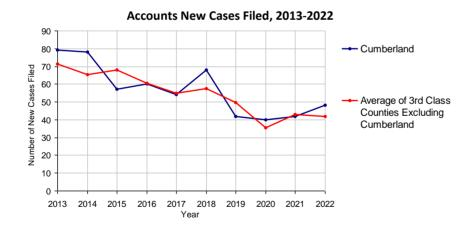
2022 Population estimate: 268,579

Class of County: 3rd

No. of Common Pleas Court Judgeships: 7



2022 Accounts	No. of Cases	
Cases Pending 1/1/2022	9	
New Cases Filed in 2022	48	
Cases Available for Processing	57	
Processed By:		
Contested before a Judge	4	8.2%
Contested before a Non-Judicial Officer	0	
Uncontested	42	85.7%
Other	3	6.1%
Cases Processed	49	100.0%
Cases Pending 12/31/2022	8	



Page 15

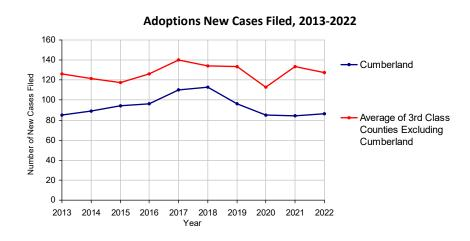
2022 Population estimate: 268,579

Class of County: 3rd

No. of Common Pleas Court Judgeships: 7



2022 Adoptions		No. of Cases	
Cases Pending 1/1/2022		20	
New Cases Filed in 2022		86	
Cases Available for Processing		106	
Processed By:			
Contested before a Judge	Granted	3	3.2%
	Denied	0	
Uncontested	Granted	88	94.6%
	Denied	0	
Other		2	2.2%
Cases Processed		93	100.0%
Cases Pending 12/31/2022		13	



2022 Population estimate: 268,579

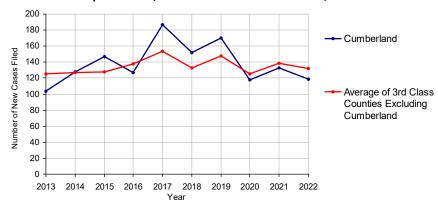
Class of County: 3rd

No. of Common Pleas Court Judgeships: 7



2022 Relinquishments/Terminations	No. of Cases	
Cases Pending 1/1/2022	56	
New Cases Filed in 2022	119	
Cases Available for Processing	175	
Processed By:		
Contested before a Judge	63	46.3%
Uncontested	62	45.6%
Other	11	8.1%
Cases Processed	136	100.0%
Cases Pending 12/31/2022	39	

Relinquishments/Terminations New Cases Filed, 2013-2022



2022 Population estimate: 268,579

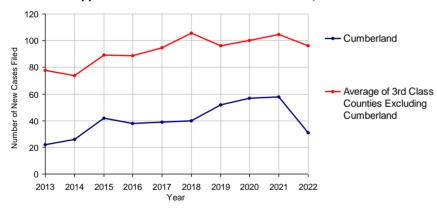
Class of County: 3rd

No. of Common Pleas Court Judgeships: 7



2022 Appointment of Guardians	No. of Cases	
Cases Pending 1/1/2022	11	
New Cases Filed in 2022	31	
Cases Available for Processing	42	
Processed By:		
Contested before a Judge	4	11.4%
Uncontested	25	71.4%
Other	6	17.1%
Cases Processed	35	100.0%
Cases Pending 12/31/2022	7	

Appointment of Guardians New Cases Filed, 2013-2022



Last Modified: October 9, 2023 Page 18

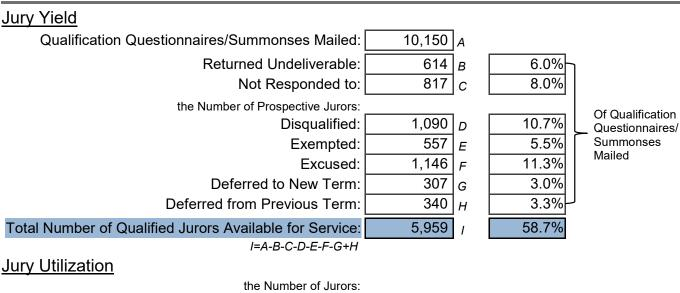
2022 Population estimate: 268,579

Class of County: 3rd

No. of Common Pleas Court Judgeships: 7



2022 Jury Yield and Utilization



Reporting for Service:	2,112
Told Not to Report for Service:	3,782
Sent to Courtroom for Jury Selection (Voir Dire):	1,713
Impaneled or Sworn (jurors/alternates):	573
Removed for Cause/Hardship:	172
Removed by Peremptory Challenge:	588

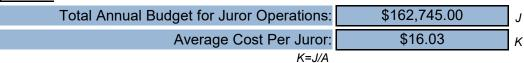
Number of Jury Trials Started: 40

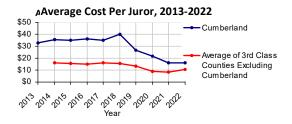
Pool Days: 24 3 Zero Panel Days

35.4%	Of Jurors Qualified
63.5%	and Available
81.1%	Of Jurors Reporting
27.1%	for Service

12.5% (Of Pool Days)

Jury Costs



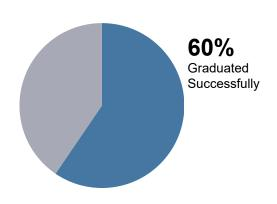


Page 19 Last Modified: October 9, 2023

2022 Problem Solving Courts

42 Discharges

Of All Court Participants Discharged:



52 Admissions

Adult Drug Court	23
Adult Mental Health Court	16
Other	13

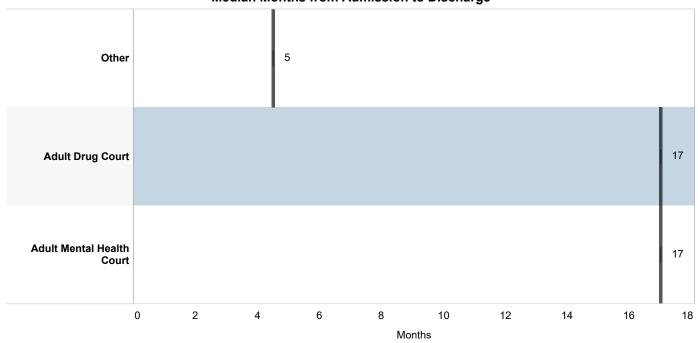
Discharge Reason

	Successfully Completed	Unsuccessful/ New Offense	Unsuccessful /Non-Compliant	Voluntarily Withdrew	Unsuccessful /Absconded	Other	Total Discharges
Adult Drug Court	12 (63.2%)		4 (21.1%)		2 (10.5%)	1 (5.3%)	19 (100.0%)
Adult Mental Health Court	12 (70.6%)	1 (5.9%)	1 (5.9%)	1 (5.9%)	2 (11.8%)		17 (100.0%)
Other	1 <i>(16.7%)</i>	1 <i>(16.7%)</i>	1 <i>(16.7%)</i>		2 (33.3%)	1 <i>(16.7%)</i>	6 (100.0%)

Last Modified: October 9, 2023 Page 20

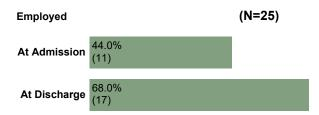
2022 Problem Solving Courts





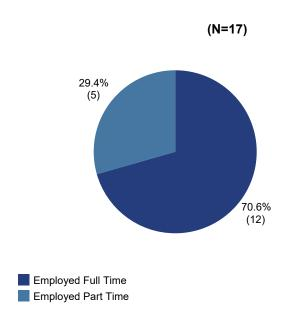
Among successful graduates, there was a 55%

increase in employment.



2% (1) of all participants have improved in education level at discharge.

71% of the employed successful graduates were employed full time:



Last Modified: October 9, 2023

DEPARTMENT OF RESEARCH & STATISTICS

KIM NIEVES, PH.D.
DIRECTOR

ANDREW GINDER, MPA
ASSISTANT DIRECTOR

YAN LIU, M.S.
SENIOR STATISTICAL ANALYST

SASANKA ADIKARI, PH.D DATA SCIENTIST

AMANDA PEREIRA RESEARCH ASSISTANT