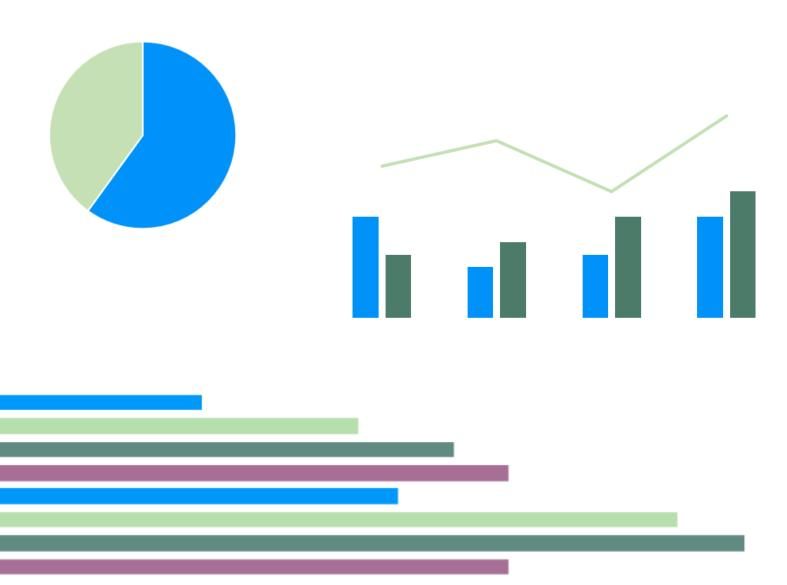
2022 Dauphin Court of Common Pleas Caseload Statistics for County





We are pleased to provide you with a copy of the 2022 County Caseload Display pages. They can also be viewed on the AOPC webpage at www.pacourts.us in the *News & Statistics* section under *Research & Statistics*.

Should you have any questions or comments, please do not hesitate to contact me at 717.231.3300.

Sincerely,

Sasanka Adikari, Ph.D.

Data Scientist

Department of Research and Statistics

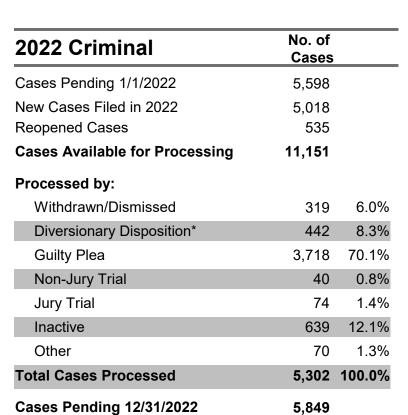
Table of Contents

CPCMS Criminal	Page 1
CPCMS Criminal - New Cases by Case Type	Page 2
Civil	Page 3
Civil - Docketed Cases Listed by Case Type	Page 4
Protection From Abuse	Page 5
Spousal & Child Support and Paternity	Page 6
Custody/Partial Custody/Visitation	Page 7
Divorce	Page 8
Juvenile Dependency - Active Dependent Inventory	Page 9
Juvenile Dependency - Adjudicated Dependent Inventory	Page 10
Juvenile Delinquency - Cases Pending Disposition	Page 11
Juvenile Delinquency - New Cases by Case Type	Page 12
Juvenile Delinquency - Formal Dispositions	Page 13
Juvenile Delinquency - Informal Dispositions	Page 14
Accounts	Page 15
Adoptions	Page 16
Relinquishments/Terminations	Page 17
Appointment of Guardians	Page 18
Jury Yield and Utilization	Page 19
Problem Solving Courts	Pages 20-2

2022 Population estimate: 288,800

Class of County: 3rd

No. of Common Pleas Court Judgeships: 10



Age of Pen as of 12	ding Cases /31/2022	S
0-60 Days	883	15.1%
61-120 Days	780	13.3%
121-180 Days	569	9.7%
181-240 Days	567	9.7%
241-300 Days	503	8.6%
301-360 Days	399	6.8%
Over 360 Days	2,148	36.7%

5,849

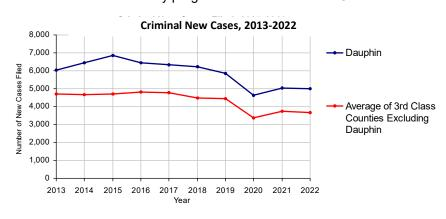
100.0%

Total

Data provided by CPCMS

Cases Awaiting Sentencing

^{*} Includes other diversionary programs such as Veterans Court.



233

2022 Population: 288,800 Class of County: 3rd

No. of Common Pleas Judgeships: 10



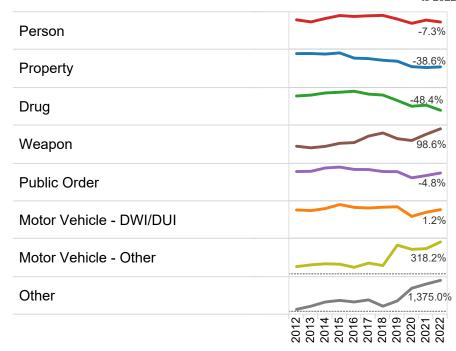
2022 Criminal - New Cases by Offense Type

Case Type	Felony	Misdemeanor	Summary	Total	
Person	513	494	0	1,007	20.1%
Property	565	426	2	993	19.8%
Drug	360	324	0	684	13.6%
Weapon	238	50	0	288	5.7%
Public Order	240	340	0	580	11.6%
Motor Vehicle - DWI/DUI	71	1,244	0	1,315	26.2%
Motor Vehicle - Other	4	88	0	92	1.8%
Other	58	1	0	59	1.2%
Total	2,049	2,967	2	5,018	100.0%
	40.8%	59.1%	0.0%	100.0%	

Data provided by CPCMS

Criminal New Cases by Offense Type, 2012-2022

% Change from 2012 to 2022



Last Modified: August 21, 2023

Page 2

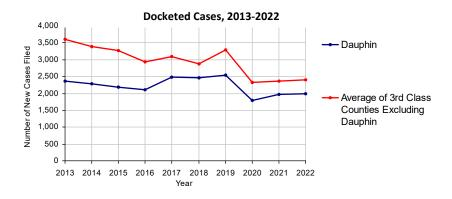
2022 Population estimate: 288,800

Class of County: 3rd

No. of Common Pleas Court Judgeships: 10



2022 Civil	Civil Action	Other	Total			
Cases Pending 1/1/2022	2,091	863	2,954			
Docketed Cases	1,404	590	1,994			
Arbitration Appeals	8	0	8			
Transferred In	11	0	11	Age of Pendi	•) S
Returned to Active	6	0	6	as of 12/3		
Cases Available for Processing	3,520	1,453	4,973	(Civil Actio	n Only)	
_	-,	-,	1,010	0-6 months	912	42.6%
Processed By:				7-12 months	343	16.0%
Default Judgments	248	194	442	13-18 months	263	12.3%
Cases Decided by Arbitration Boar	d 51	2	53	19-24 months	262	12.2%
Dispositive Motions	35	4	39	25-30 months	59	2.8%
Settlements	273	11	284	31-36 months	82	3.8%
Moved to Inactive Status	11	0	11	37-42 months	36	1.7%
Transferred/Withdrawn	33	15	48	43-48 months	45	2.1%
Dismissed/Discontinued	382	117	499	49-54 months	18	0.8%
Administrative Purge	163	21	184	55-60 months	16	0.7%
Other	171	15	186	61-66 months	13	0.6%
Jury Trial	9	0	9	67-72 months	12	0.6%
Non-Jury Trial	5	92	97	Over 72 months	78	3.6%
Total Cases Processed	1,381	471	1,852	Total	2,139	100.0%
Cases Pending 12/31/2022	2,139	982	3,121			



2022 Population estimate: 288,800

Class of County: 3rd

No. of Common Pleas Court Judgeships: 10



2022 Civil - Docketed Cases Listed by Case Type

TORT	331	16.6%	REAL PROPERTY	551	27.6%
(does not include mass tort)			Ejectment*	47	
Intentional	11		Eminent Domain/Condemnation*	12	
Malicious Prosecution	2		Ground Rent	0	
Motor Vehicle	195		Landlord/Tenant Dispute	201	
Nuisance	1		Mortgage Foreclosure:		
Premise Liability	43		Residential*	248	
Product Liability	5		Commercial*	4	
Slander/Libel/Defamation	3		Partition of Real Property*	9	
Other	71		Quiet Title*	25	
MASS TORT	5	0.3%	Other*	5	
Asbestos	3		CIVIL APPEALS	136	6.8%
Tobacco	0		- Administrative Agencies		
Toxic Tort - DES	0		Board of Assessment*	17	
Toxic Tort - Implant	0		Board of Elections*	0	
Toxic Waste	0		Dept. of Transportation*	84	
Other	2		Zoning Board*	10	
PROFESSIONAL LIABILITY	40	0.00/	Statutory Appeal - Other*	18	
Dental	46	2.3%	Other*	7	
Legal	1 2		MISCELLANEOUS	104	5.2%
Medical Malpractice	36		Common Law/	104	J.2 /0
Other	7		Statutory Arbitration*	1	
	•		Declaratory Judgment*	47	
CONTRACT	821	41.2%	Mandamus*	3	
(does not include judgments)			Non-Domestic Relations		
Buyer Plaintiff	30		Restraining Order*	18	
Debt Collection: Credit Card	352		Quo Warranto*	0	
Debt Collection: Other	248		Replevin*	14	
Employment Dispute:Discrimination	7		Other*	21	
Employment Dispute: Other	34				
Other	150		TOTAL DOCKETED CASES:	1,994	100.0%
Of the Docketed Cases:				.,501	100.070
Pro Se Filings: 295 14.8%	Class	Action Suits:	0 MDJ Appeals:	29	9 15.0%

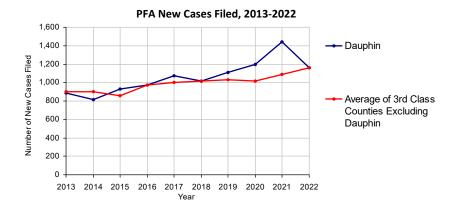
2022 Population estimate: 288,800

Class of County: 3rd

No. of Common Pleas Court Judgeships: 10



2022 Protection From Abuse	No. of Petitions	
Cases Pending 1/1/2022	116	
New Cases Filed in 2022	1,162	
Of these, Petitions Requesting Temporary Orders: 1,162 (100.0%) Temporary Orders DENIED: 218 (18.8%), Temporary Orders GRANTED: 944 (81.2%)		
Cases Available for Processing	1,278	
Processed By:		
Temporary Order DENIED After Ex Parte Hearing and No Evidentiary Hearing Scheduled	135	11.6%
Temporary Order DISMISSED After Evidentiary Hearing and No Final Order Entered	6	0.5%
Final Order DENIED After Evidentiary Hearing Before a Judge or a Judicial Officer	186	16.0%
Final Order GRANTED After Evidentiary Hearing Before a Judge or a Judicial Officer	290	25.0%
Plaintiff Did Not Appear For Evidentiary Hearing	136	11.7%
Final Order by STIPULATION OR AGREEMENT Between the Parties	230	19.8%
Petition WITHDRAWN by Plaintiff	166	14.3%
TRANSFERRED to Another Jurisdiction	2	0.2%
Other	11	0.9%
Cases Processed	1,162	100.0%
Cases Pending 12/31/2022	116	



2022 Population estimate: 288,800

Class of County: 3rd

No. of Common Pleas Court Judgeships: 10

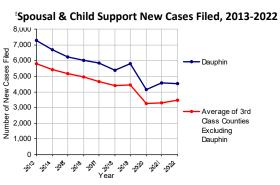


2022 Spousal & Child Support	No. of Petitions	3
Cases Pending 1/1/2022	1,085	
New Cases Filed in 2022	4,545	
Dockets Transferred In (+)	145	
Dockets Transferred Out (-)	21	
Cases Available for Processing	5,754	
Processed By:		
Judge	196	4.3%
Intake Officer	4,371	95.7%
Hearing Officer	0	
Other	0	
Cases Processed	4,567	100.0%
Cases Pending 12/31/2022	1,187	

Data provided by PACSES

2022 Paternity	No. of Cases	
Acknowledgements Filed:		
Non-Domestic Relations Section	544	86.1%
During Conference	57	9.0%
Non-Stipulated (post genetic test)	10	1.6%
Pre-Trial Conference	21	3.3%
Total	632	100.0%
Established:		
Stipulated by Genetic Tests	111	37.9%
Default - Father Failed to Appear	4	1.4%
Adjudication by Court Proceeding	54	18.4%
Out of State	124	42.3%
Total	293	100.0%
Cases Pending 12/31/2022	265	

Data provided by PACSES



DEFINITIONS:

ACKNOWLEDGEMENTS FILED:

NON-DOMESTIC RELATIONS SECTION: The voluntary Acknowledgement of Paternity by the alleged father. DURING CONFERENCE: The alleged father signed the Acknowledgement of Paternity-Waiver of Trial (PE-010) at the initial child support conference.

NON-STIPULATED (POST GENETIC TEST): The alleged father signed the Acknowledgement of Paternity-Waiver of Trial after genetic tests were conducted and resulted in the alleged father being determined to be the biological father. PRE-TRIAL CONFERENCE: The alleged father signed the Acknowledgement of Paternity-Waiver of Trial at the pre-trial conference.

ESTABLISHED:

STIPULATED BY GENETIC TESTS: The alleged father requested genetic tests and signed a stipulation that if the test results had a 99% or higher probability of paternity then the alleged father would be stipulated as the biological father of the child.

DEFAULT - FATHER FAILED TO APPEAR: The alleged father failed to appear after being served for either a support conference, hearing, or genetic test and a default paternity order was entered by the court.

ADJUDICATION BY COURT PROCEEDING: The alleged father was determined to be the biological father of the child through a court proceeding.

OUT OF STATE: Paternity was established in another state, "Out of state only".

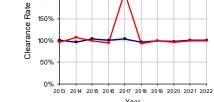
2022 Population Estimate: 288,800

Class of County: 3rd

No. of Common Pleas Court Judgeships: 10

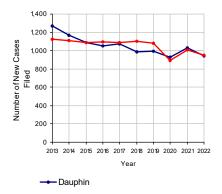


2022 Custody/Partial Custody/Visitation	No. of Petitions	
Cases Pending 1/1/2022	262	
New Cases Filed in 2022	940	
Cases Available for Processing	1,202	
Processed By:		
Judge	108	11.4%
Non-Judicial Officer	546	57.7%
Administrative Review/Purge	0	
Other	293	30.9%
Cases Processed	947	100.0%
Cases Pending 12/31/2022	255	



250%

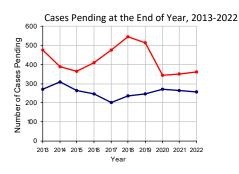




-Average of 3rd Class Counties Excluding Dauphin

Note: Clearance Rate = Cases Processed / New Cases Filed

Clearance Rate, 2013-2022



Year

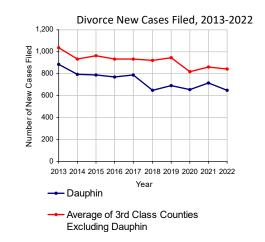
2022 Population estimate: 288,800

Class of County: 3rd

No. of Common Pleas Court Judgeships: 10

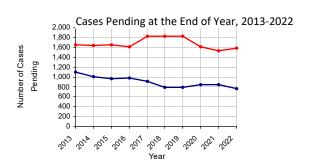


2022 Divorce	No. of Petitions	
Cases Pending 1/1/2022	850	
New Cases Filed in 2022	649	
Cases Available for Processing	1,499	
Processed By:		
Contested Before a Judge	0	
Contested Before a Non-Judicial Officer	2	0.3%
Uncontested	582	79.8%
Administrative Review/Purge	87	11.9%
Other	58	8.0%
Cases Processed	729	100.0%
Cases Pending 12/31/2022	770	





Note: Clearance Rate = Cases Processed / New Cases Filed



2022 Population estimate: 288,800

Class of County: 3rd

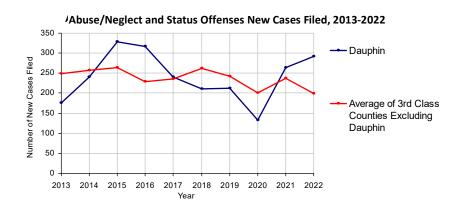
No. of Common Pleas Court Judgeships: 10



2022 Juvenile Dependency - Petitions Pending Adjudication

	Abuse/ Neglect	Status Offenses	Total
Cases Pending 1/1/2022	28	0	28
New Petitions Filed in 2022	283	9	292
Other	47	0	47
Total Petitions Available for Processing	358	9	367
Processed by:			
Adjudicated Dependent			
Judge	30	1	31
Juvenile Court Hearing Officer	257	7	264
Adjudicated NOT Dependent			
Judge	11	1	12
Juvenile Court Hearing Officer	11	0	11
Withdrawn/Dismissed/Transferred	20	0	20
Other	1	0	1
Total Petitions Processed	330	9	339
Cases Pending 12/31/2022	28	0	28

Data provided by CPCMS



Last Modified: August 30, 2023 Page 9

2022 Population estimate: 288,800

Class of County: 3rd

No. of Common Pleas Court Judgeships: 10



2022 Juvenile Dependency - Adjudicated Dependent Inventory

	Abuse/ Neglect		Status Offenses		Total	
Cases Pending 1/1/2022	352		2		354	
New Adjudicated Dependent Cases	287		8		295	
Other	3		0		3	
Total Adjudicated Dependent Cases	642		10		652	
Court Supervision Terminated:						
Family Reunification	95	41.5%	2	50.0%	97	41.6%
Adoption	51	22.3%	0		51	21.9%
Placement with a Relative/Guardian	65	28.4%	2	50.0%	67	28.8%
Aged Out	11	4.8%	0		11	4.7%
Other Permanency Outcomes*	6	2.6%	0		6	2.6%
Other**	1	0.4%	0		1	0.4%
Total Adjudicated Dependent Cases Terminated	229	100.0%	4	100.0%	233	100.0%
Cases Pending 12/31/2022	413		6		419	

Data provided by CPCMS

Last Modified: August 30, 2023 Page 10

^{*} Other Permanency Outcomes include: adjudicated delinquent, death due to natural causes, emancipation, permanent living arrangement, and parent has come forward.

^{**} Other includes cases where court supervision is terminated due to transfer out of jurisdiction, withdrawal and administrative closure.

2022 Population estimate: 288,800

Class of County: 3rd

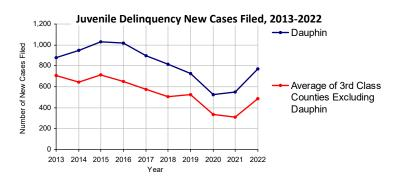
No. of Common Pleas Court Judgeships: 10



2022 Juvenile Delinquency - Cases Pending Disposition

Begin Pending	309
New Cases	769
Consent Decree Revoked	12
Informal Adjustment Program Revoked	9
Alternative Program Revoked	0
Warrant Returned	18
Other	67
Total Cases Available for Disposition	1,184
Warrant Issued	20
Disposed by:	
Adjudicated Delinquent by a Judge	235
Adjudicated Delinquent by a Juvenile	
Court Hearing Officer	0
Consent Decree Entered	93
Informal Adjustment Program Entered	193
Warned and Counseled (Pre-Petition)	12
Dismissed/Withdrawn/Transferred	70
Transferred to Criminal Court	9
Other	75
Total Cases Disposed	687
End Pending	477

Data provided by CPCMS



2022 Population: 288,800 Class of County: 3rd

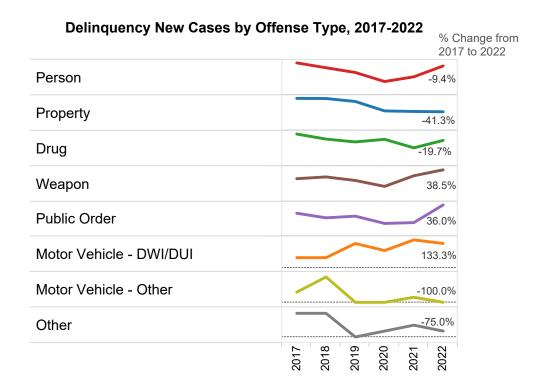
No. of Common Pleas Judgeships: 10



2022 Delinquency - New Cases by Offense Type

Case Type	Felony	Misdemeanor	Summary	Total	
Person	101	158	0	259	33.7%
Property	100	79	0	179	23.3%
Drug	16	102	0	118	15.3%
Weapon	19	35	0	54	7.0%
Public Order	35	108	8	151	19.6%
Motor Vehicle - DWI/DUI	0	7	0	7	0.9%
Motor Vehicle - Other	0	0	0	0	0.0%
Other	1	0	0	1	0.1%
Total	272	489	8	769	100.0%
	35.4%	63.6%	1.0%	100.0%	

Data provided by CPCMS



Last Modified: August 21, 2023

Page 12

2022 Population estimate: 288,800

Class of County: 3rd

No. of Common Pleas Court Judgeships: 10



2022 Juvenile Delinquency - Formal Dispositions

Begin Pending	428
Adjudicated Delinquent by a Judge	235
Adjudicated Delinquent by a Juvenile Court Hearing Officer	0
	-
Warrant Returned	17
Other	7
Total Adjudicated Delinquent Cases	687
Warrant Issued	15
Court Supervision Terminated:	
Conditions Satisfied	220
Compelling Reasons	76
Reached Age 21	10
Transferred to Another Juvenile Court	1
Other	27
Total Adjudicated Delinquent Cases	
Terminated	334
End Pending	338
(D) Davis ad	

(R) - Revised

Data provided by CPCMS

Page 13

2022 Population estimate: 288,800

Class of County: 3rd

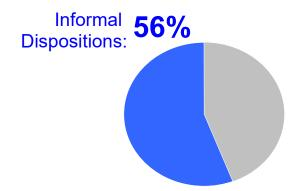
No. of Common Pleas Court Judgeships: 10



2022 Juvenile Delinquency - Informal Dispositions

Pending Consent Decrees	44
Pending Informal Adjustments	38
New Consent Decrees	93
New Informal Adjustments	193
Warrant Returned	0
Other	63
Cases Informally Disposed	431
Warrant Issued	2
Terminated by:	
Consent Decree Completed	65
Informal Adjustment Completed	158
Consent Decree Revoked	12
Informal Adjustment Program Revoked	9
Other	14
Total Informally Disposed Cases Terminated	258
End Pending	171
(D) Desired	

(R) - Revised Data provided by CPCMS



Delinquency Cases are disposed either formally, at a proceeding held before a judge or hearing officer, or informally without a proceeding. Informal dispositions include informal adjustments supervised by a juvenile probation officer; consent decrees agreed upon with the District Attorney after a petition is filed; or other prepetition process by the juvenile probation department.

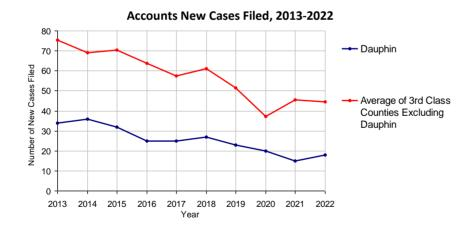
2022 Population estimate: 288,800

Class of County: 3rd

No. of Common Pleas Court Judgeships: 10



2022 Accounts	No. of Cases	
Cases Pending 1/1/2022	18	
New Cases Filed in 2022	18	
Cases Available for Processing	36	
Processed By:		
Contested before a Judge	1	5.9%
Contested before a Non-Judicial Officer	0	
Uncontested	15	88.2%
Other	1	5.9%
Cases Processed	17	100.0%
Cases Pending 12/31/2022	19	



Page 15

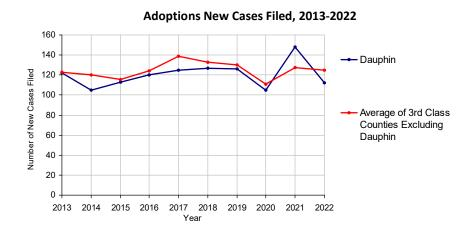
2022 Population estimate: 288,800

Class of County: 3rd

No. of Common Pleas Court Judgeships: 10



2022 Adoptions		No. of Cases	
Cases Pending 1/1/2022		41	
New Cases Filed in 2022		112	
Cases Available for Processing		153	
Processed By:			
Contested before a Judge	Granted	0	
	Denied	0	
Uncontested	Granted	104	97.2%
	Denied	0	
Other		3	2.8%
Cases Processed		107	100.0%
Cases Pending 12/31/2022		46	



2022 Population estimate: 288,800

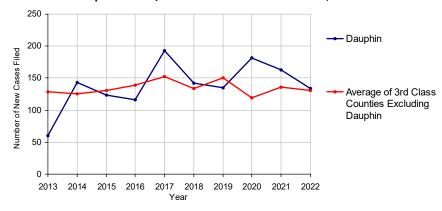
Class of County: 3rd

No. of Common Pleas Court Judgeships: 10



2022 Relinquishments/Terminations	No. of Cases		
Cases Pending 1/1/2022	45		
New Cases Filed in 2022	134		
Cases Available for Processing 179			
Processed By:			
Contested before a Judge	31	24.6%	
Uncontested	84	66.7%	
Other	11	8.7%	
Cases Processed	126	100.0%	
Cases Pending 12/31/2022	53		

Relinquishments/Terminations New Cases Filed, 2013-2022



2022 Population estimate: 288,800

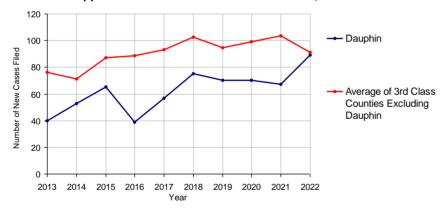
Class of County: 3rd

No. of Common Pleas Court Judgeships: 10



2022 Appointment of Guardians	No. of Cases	
Cases Pending 1/1/2022	21	
New Cases Filed in 2022	89	
Cases Available for Processing	110	
Processed By:		
Contested before a Judge	6	7.1%
Uncontested	67	79.8%
Other	11	13.1%
Cases Processed	84	100.0%
Cases Pending 12/31/2022	26	

Appointment of Guardians New Cases Filed, 2013-2022



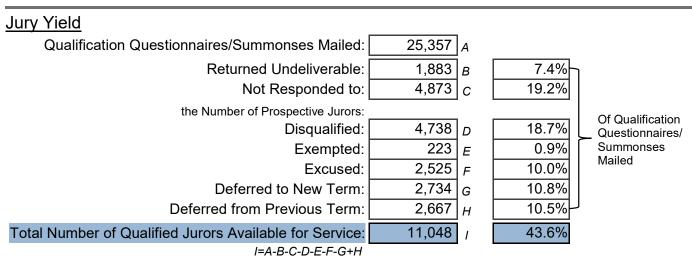
2022 Population estimate: 288,800

Class of County: 3rd

No. of Common Pleas Court Judgeships: 10



2022 Jury Yield and Utilization



<u>Jury Utilization</u>

the Number of Jurors:

Reporting for Service:	5,252
Told Not to Report for Service:	1,060
Sent to Courtroom for Jury Selection (Voir Dire):	4,595
Impaneled or Sworn (jurors/alternates):	1,588
Removed for Cause/Hardship:	585
Removed by Peremptory Challenge:	1,354

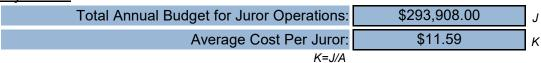
Number of Jury Trials Started: 197

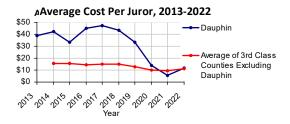
Pool Days: 54
Zero Panel Days 2

47.5% Of Jurors Qualified and Available 87.5% Of Jurors Reporting for Service

3.7% (Of Pool Days)

Jury Costs



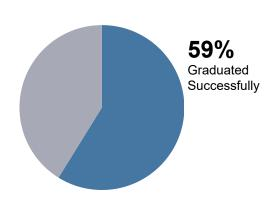


Last Modified: October 9, 2023 Page 19

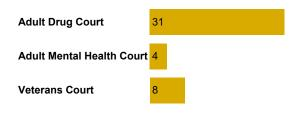
2022 Problem Solving Courts

34 Discharges

Of All Court Participants Discharged:



43 Admissions



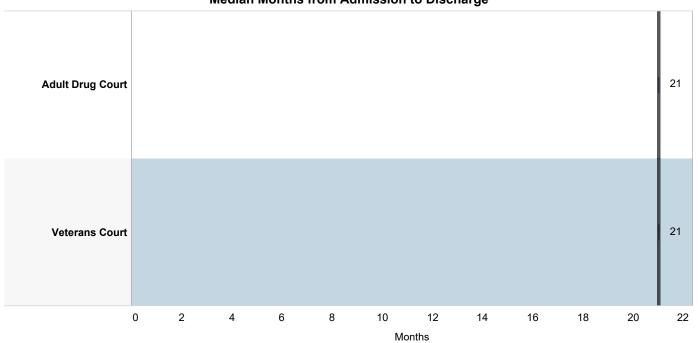
Discharge Reason

	Successfully Completed	Unsuccessful/ New Offense	Unsuccessful /Non-Compliant	Voluntarily Withdrew	Unsuccessful /Absconded	Other	Total Discharges
Drug Court	12 (46.2%)	2 (7.7%)	4 (15.4%)	4 (15.4%)	3 (11.5%)	1 (3.8%)	26 (100.0%)
Court	8 (100.0%)						8 (100.0%)

Last Modified: October 9, 2023 Page 20

2022 Problem Solving Courts





Among successful graduates, there was a 250% increase in employment.

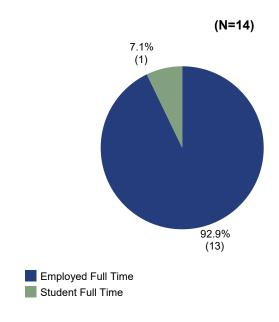
Employed (N=20)

At Admission 20.0% (4)

At Discharge 70.0% (14)

12% (4) of all participants have improved in **education level** at discharge.

93% of the employed successful graduates were employed full time:



Last Modified: October 9, 2023

DEPARTMENT OF RESEARCH & STATISTICS

KIM NIEVES, PH.D.
DIRECTOR

ANDREW GINDER, MPA
ASSISTANT DIRECTOR

YAN LIU, M.S.
SENIOR STATISTICAL ANALYST

SASANKA ADIKARI, PH.D DATA SCIENTIST

AMANDA PEREIRA RESEARCH ASSISTANT