2022 Fayette Court of Common Pleas Caseload Statistics for County





We are pleased to provide you with a copy of the 2022 County Caseload Display pages. They can also be viewed on the AOPC webpage at www.pacourts.us in the *News & Statistics* section under *Research & Statistics*.

Should you have any questions or comments, please do not hesitate to contact me at 717.231.3300.

Sincerely,

Sasanka Adikari, Ph.D.

Data Scientist

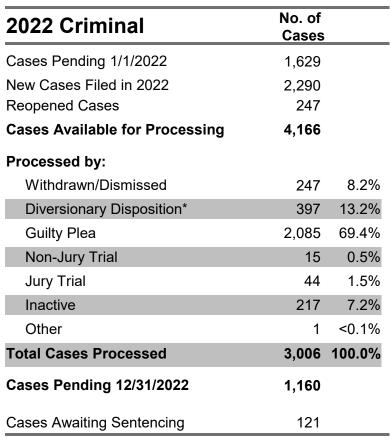
Department of Research and Statistics

Table of Contents

CPCMS Criminal	Page 1
CPCMS Criminal - New Cases by Case Type	Page 2
Civil	Page 3
Civil - Docketed Cases Listed by Case Type	Page 4
Protection From Abuse	Page 5
Spousal & Child Support and Paternity	Page 6
Custody/Partial Custody/Visitation	Page 7
Divorce	Page 8
Juvenile Dependency - Active Dependent Inventory	Page 9
Juvenile Dependency - Adjudicated Dependent Inventory	Page 10
Juvenile Delinquency - Cases Pending Disposition	Page 11
Juvenile Delinquency - New Cases by Case Type	Page 12
Juvenile Delinquency - Formal Dispositions	Page 13
Juvenile Delinquency - Informal Dispositions	Page 14
Accounts	Page 15
Adoptions	Page 16
Relinquishments/Terminations	Page 17
Appointment of Guardians	Page 18
Jury Yield and Utilization	Page 19
Problem Solving Courts	Pages 20-2

2022 Population estimate: 125,755

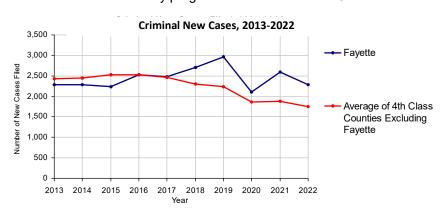
Class of County: 4th



HITTARA
Pittspurgh
Harrieburg
Philadelphia

Age of Pendas of 12/	es	
0-60 Days	297	25.6%
61-120 Days	243	20.9%
121-180 Days	158	13.6%
181-240 Days	149	12.8%
241-300 Days	122	10.5%
301-360 Days	63	5.4%
Over 360 Days	128	11.0%
Total	1,160	100.0%

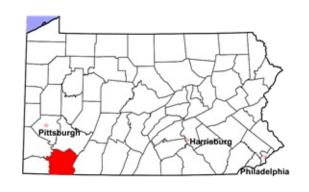
^{*} Includes other diversionary programs such as Veterans Court.



Data provided by CPCMS

2022 Population: 125,755 Class of County: 4th

No. of Common Pleas Judgeships: 5

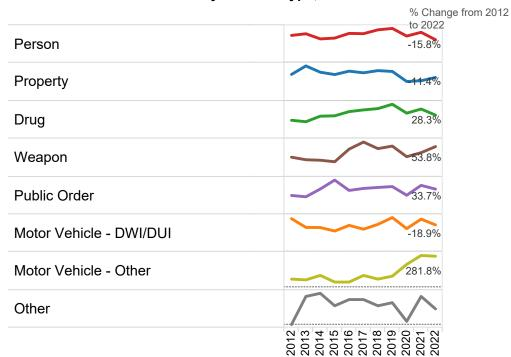


2022 Criminal - New Cases by Offense Type

Case Type	Felony	Misdemeanor	Summary	Total	
Person	117	133	0	250	10.9%
Property	267	284	2	553	24.1%
Drug	145	389	1	535	23.4%
Weapon	46	14	0	60	2.6%
Public Order	72	158	0	230	10.0%
Motor Vehicle - DWI/DUI	20	595	0	615	26.9%
Motor Vehicle - Other	3	39	0	42	1.8%
Other	3	2	0	5	0.2%
Total	673	1,614	3	2,290	100.0%
	29.4%	70.5%	0.1%	100.0%	

Data provided by CPCMS

Criminal New Cases by Offense Type, 2012-2022



Last Modified: August 21, 2023

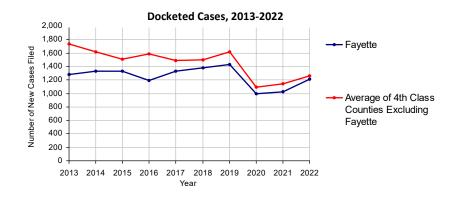
Page 2

2022 Population estimate: 125,755

Class of County: 4th



2022 Civil	Civil Action	Other	Total			
Cases Pending 1/1/2022	925	519	1,444			
Docketed Cases	736	477	1,213			
Arbitration Appeals	9	3	12	A (D !!		
Transferred In	0	0	0	Age of Pendir	_	es
Returned to Active	84	48	132	as of 12/31	-	
Cases Available for Processing	1,754	1,047	2,801	(Civil Action	Only)	
	•	,	,	0-6 months	310	33.7%
Processed By:				7-12 months	116	12.6%
Default Judgments	281	103	384	13-18 months	128	13.9%
Cases Decided by Arbitration Boar	d 26	1	27	19-24 months	109	11.9%
Dispositive Motions	37	85	122	25-30 months	74	8.1%
Settlements	74	13	87	31-36 months	37	4.0%
Moved to Inactive Status	7	5	12	37-42 months	41	4.5%
Transferred/Withdrawn	2	1	3	43-48 months	27	2.9%
Dismissed/Discontinued	336	149	485	49-54 months	20	2.2%
Administrative Purge	72	29	101	55-60 months	13	1.4%
Other	0	0	0	61-66 months	7	0.8%
Jury Trial	0	0	0	67-72 months	10	1.1%
Non-Jury Trial	0	0	0	Over 72 months	27	2.9%
Total Cases Processed	835	386	1,221	Total	919	100.0%
Cases Pending 12/31/2022	919	661	1,580			



2022 Population estimate: 125,755

Class of County: 4th

No. of Common Pleas Court Judgeships: 5



2022 Civil - Docketed Cases Listed by Case Type

TORT	161	13.3%	REAL PROPERTY	342	28.2%
(does not include mass tort)			Ejectment*	38	
Intentional	8		Eminent Domain/Condemnation*	62	
Malicious Prosecution	1		Ground Rent	0	
Motor Vehicle	68		Landlord/Tenant Dispute	32	
Nuisance	1		Mortgage Foreclosure:	02	
Premise Liability	35		Residential*	154	
Product Liability	4		Commercial*	3	
Slander/Libel/Defamation	2		Partition of Real Property*	10	
Other	42		Quiet Title*	26	
MASS TORT	1	0.1%	Other*	17	
Asbestos	0		CIVIL APPEALS	79	6.5%
Tobacco	0		- Administrative Agencies		
Toxic Tort - DES	0		Board of Assessment*	6	
Toxic Tort - Implant	0		Board of Elections*	0	
Toxic Waste	0		Dept. of Transportation*	58	
Other	1		Zoning Board*	6	
PROFESSIONAL LIABILITY	40	4.00/	Statutory Appeal - Other*	3	
Dental Dental	12	1.0%	Other*	6	
	0		MISCELLANEOUS	00	7.00/
Legal Molprostice	12		Common Law/	88	7.3%
Medical Malpractice Other	0		Statutory Arbitration*	0	
Other	U		Declaratory Judgment*	9	
CONTRACT	530	43.7%	Mandamus*	3	
(does not include judgments)			Non-Domestic Relations	J	
Buyer Plaintiff	11		Restraining Order*	8	
Debt Collection: Credit Card	213		Quo Warranto*	0	
Debt Collection: Other	262		Replevin*	12	
Employment Dispute:Discrimination	1		Other*	56	
Employment Dispute: Other	6		Otilei	50	
Other	37		TOTAL DOCKETED CASES:	1,213	100.0%
Of the Docketed Cases:			TOTAL DOCKETED CASES:	1,213	100.0%

*Civil Other

Pro Se Filings:

Class Action Suits:

2 0.2%

MDJ Appeals:

52 4.3%

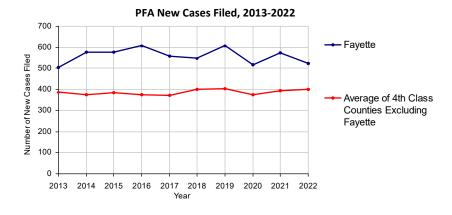
2 0.2%

2022 Population estimate: 125,755

Class of County: 4th



2022 Protection From Abuse	No. of Petitions	i
Cases Pending 1/1/2022	71	
New Cases Filed in 2022	525	
Of these, Petitions Requesting Temporary Orders: 525 (100.0%) Temporary Orders DENIED: 80 (15.2%), Temporary Orders GRANTED: 445 (84.8%)		
Cases Available for Processing	596	
Processed By:		
Temporary Order DENIED After Ex Parte Hearing and No Evidentiary Hearing Scheduled	28	5.1%
Temporary Order DISMISSED After Evidentiary Hearing and No Final Order Entered	2	0.4%
Final Order DENIED After Evidentiary Hearing Before a Judge or a Judicial Officer	25	4.6%
Final Order GRANTED After Evidentiary Hearing Before a Judge or a Judicial Officer	80	14.6%
Plaintiff Did Not Appear For Evidentiary Hearing	157	28.7%
Final Order by STIPULATION OR AGREEMENT Between the Parties	136	24.9%
Petition WITHDRAWN by Plaintiff	119	21.8%
TRANSFERRED to Another Jurisdiction	0	
Other	0	
Cases Processed		100.0%
Cases Pending 12/31/2022	49	



2022 Population estimate: 125,755

Class of County: 4th

No. of Common Pleas Court Judgeships: 5

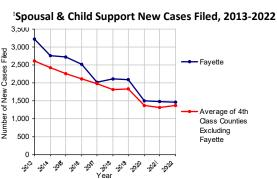


2022 Spousal & Child Support	No. of Petitions	3
Cases Pending 1/1/2022	221	
New Cases Filed in 2022	1,471	
Dockets Transferred In (+)	13	
Dockets Transferred Out (-)	12	
Cases Available for Processing	1,693	
Processed By:		
Judge	51	3.4%
Intake Officer	1,431	96.5%
Hearing Officer	0	
Other	1	0.1%
Cases Processed	1,483	100.0%
Cases Pending 12/31/2022	210	

Data provided by PACSES

2022 Paternity	No. of Cases	
Acknowledgements Filed:		
Non-Domestic Relations Section	173	75.9%
During Conference	44	19.3%
Non-Stipulated (post genetic test)	0	
Pre-Trial Conference	11	4.8%
Total	228	100.0%
Established:		
Stipulated by Genetic Tests	21	32.3%
Default - Father Failed to Appear	0	
Adjudication by Court Proceeding	0	
Out of State	44	67.7%
Total	65	100.0%
Cases Pending 12/31/2022	62	

Data provided by PACSES



DEFINITIONS:

ACKNOWLEDGEMENTS FILED:

NON-DOMESTIC RELATIONS SECTION: The voluntary Acknowledgement of Paternity by the alleged father. DURING CONFERENCE: The alleged father signed the Acknowledgement of Paternity-Waiver of Trial (PE-010) at the initial child support conference.

NON-STIPULATED (POST GENETIC TEST): The alleged father signed the Acknowledgement of Paternity-Waiver of Trial after genetic tests were conducted and resulted in the alleged father being determined to be the biological father. PRE-TRIAL CONFERENCE: The alleged father signed the Acknowledgement of Paternity-Waiver of Trial at the pre-trial conference.

ESTABLISHED:

STIPULATED BY GENETIC TESTS: The alleged father requested genetic tests and signed a stipulation that if the test results had a 99% or higher probability of paternity then the alleged father would be stipulated as the biological father of the child.

DEFAULT - FATHER FAILED TO APPEAR: The alleged father failed to appear after being served for either a support conference, hearing, or genetic test and a default paternity order was entered by the court.

ADJUDICATION BY COURT PROCEEDING: The alleged father was determined to be the biological father of the child through a court proceeding.

OUT OF STATE: Paternity was established in another state, "Out of state only".

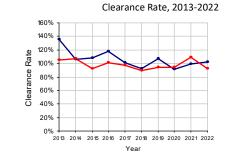
2022 Population Estimate: 125,755

Class of County: 4th

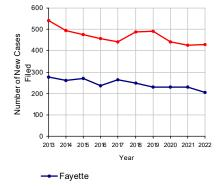
No. of Common Pleas Court Judgeships: 5



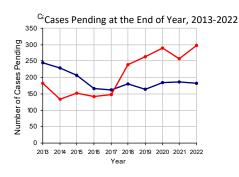
2022 Custody/Partial Custody/Visitation	No. of Petitions	
Cases Pending 1/1/2022	187	
New Cases Filed in 2022	204	
Cases Available for Processing	391	
Processed By:		
Judge	16	7.7%
Non-Judicial Officer	129	61.7%
Administrative Review/Purge	0	
Other	64	30.6%
Cases Processed	209	100.0%
Cases Pending 12/31/2022	182	







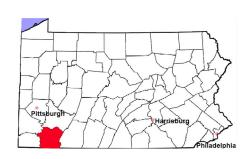
 Average of 4th Class Counties Excluding Fayette Note: Clearance Rate = Cases Processed / New Cases Filed



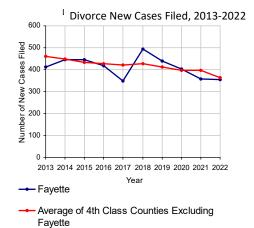
2022 Population estimate: 125,755

Class of County: 4th

No. of Common Pleas Court Judgeships: 5



2022 Divorce	No. of Petitions	
Cases Pending 1/1/2022	488	
New Cases Filed in 2022	355	
Cases Available for Processing	843	
Processed By:		
Contested Before a Judge	6	1.6%
Contested Before a Non-Judicial Officer	0	
Uncontested	316	85.2%
Administrative Review/Purge	43	11.6%
Other	6	1.6%
Cases Processed	371	100.0%
Cases Pending 12/31/2022	472	

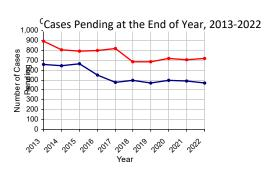


Last Modified: October 9, 2023

140% 120% 100%

Note: Clearance Rate = Cases Processed / New Cases Filed

Clearance Rate, 2013-2022



2022 Population estimate: 125,755

Class of County: 4th

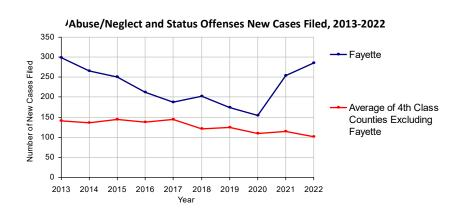
No. of Common Pleas Court Judgeships: 5



2022 Juvenile Dependency - Petitions Pending Adjudication

	Abuse/ Neglect	Status Offenses	Total
Cases Pending 1/1/2022	42	2	44
New Petitions Filed in 2022	272	13	285
Other	161	13	174
Total Petitions Available for Processing	475	28	503
Processed by:			
Adjudicated Dependent			
Judge	270	18	288
Juvenile Court Hearing Officer	0	0	0
Adjudicated NOT Dependent			
Judge	62	1	63
Juvenile Court Hearing Officer	0	0	0
Withdrawn/Dismissed/Transferred	8	0	8
Other	74	4	78
Total Petitions Processed	414	23	437
Cases Pending 12/31/2022	61	5	66

Data provided by CPCMS



Last Modified: August 30, 2023 Page 9

2022 Population estimate: 125,755

Class of County: 4th

No. of Common Pleas Court Judgeships: 5



2022 Juvenile Dependency - Adjudicated Dependent Inventory

	Abuse/ Neglect		Status Offenses	;	Total	
Cases Pending 1/1/2022	229		7		236	
New Adjudicated Dependent Cases	270		18		288	
Other	6		1		7	
Total Adjudicated Dependent Cases	505		26		531	
Court Supervision Terminated:						
Family Reunification	59	22.9%	0		59	21.6%
Adoption	23	8.9%	0		23	8.4%
Placement with a Relative/Guardian	129	50.0%	4	26.7%	133	48.7%
Aged Out	2	0.8%	0		2	0.7%
Other Permanency Outcomes*	0		0		0	
Other**	45	17.4%	11	73.3%	56	20.5%
Total Adjudicated Dependent Cases Terminated	258	100.0%	15	100.0%	273	100.0%
Cases Pending 12/31/2022	247		11		258	

Data provided by CPCMS

Last Modified: August 30, 2023 Page 10

^{*} Other Permanency Outcomes include: adjudicated delinquent, death due to natural causes, emancipation, permanent living arrangement, and parent has come forward.

^{**} Other includes cases where court supervision is terminated due to transfer out of jurisdiction, withdrawal and administrative closure.

2022 Population estimate: 125,755

Class of County: 4th

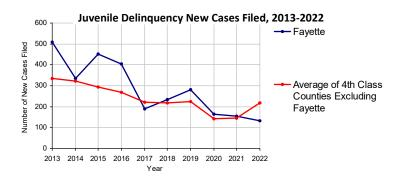
No. of Common Pleas Court Judgeships: 5



2022 Juvenile Delinquency - Cases Pending Disposition

Begin Pending	52
New Cases	134
Consent Decree Revoked	0
Informal Adjustment Program Revoked	0
Alternative Program Revoked	0
Warrant Returned	3
Other	20
Total Cases Available for Disposition	209
Warrant Issued	1
Disposed by:	
Adjudicated Delinquent by a Judge	44
Adjudicated Delinquent by a Juvenile	
Court Hearing Officer	0
Consent Decree Entered	11
Informal Adjustment Program Entered	41
Warned and Counseled (Pre-Petition)	0
Dismissed/Withdrawn/Transferred	60
Transferred to Criminal Court	0
Other	4
Total Cases Disposed	160
End Pending	48

Data provided by CPCMS



2022 Population: 125,755 Class of County: 4th

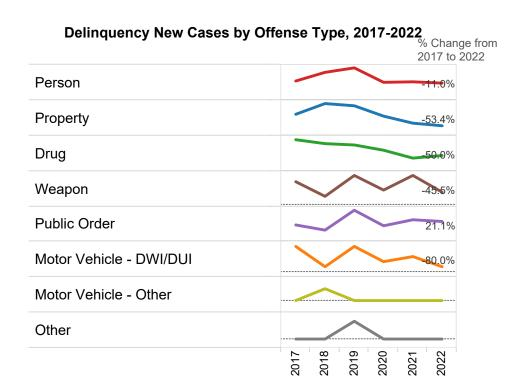
No. of Common Pleas Judgeships: 5



2022 Delinquency - New Cases by Offense Type

Case Type	Felony	Misdemeanor	Summary	Total	
Person	23	42	0	65	48.5%
Property	19	8	0	27	20.1%
Drug	0	12	0	12	9.0%
Weapon	1	5	0	6	4.5%
Public Order	6	17	0	23	17.2%
Motor Vehicle - DWI/DUI	0	1	0	1	0.7%
Motor Vehicle - Other	0	0	0	0	0.0%
Other	0	0	0	0	0.0%
Total	49	85	0	134	100.0%
	36.6%	63.4%	0.0%	100.0%	

Data provided by CPCMS



Last Modified: August 21, 2023

Page 12

2022 Population estimate: 125,755

Class of County: 4th

No. of Common Pleas Court Judgeships: 5



2022 Juvenile Delinquency - Formal Dispositions

Begin Pending	71
Adjudicated Delinquent by a Judge	44
Adjudicated Delinquent by a Juvenile	0
Court Hearing Officer	0
Warrant Returned	2
Other	2
Total Adjudicated Delinquent Cases	119
Warrant Issued	5
Court Supervision Terminated:	
Conditions Satisfied	28
Compelling Reasons	17
Reached Age 21	0
Transferred to Another Juvenile Court	0
Other	1
Total Adjudicated Delinquent Cases	
Terminated	46
End Pending	68
(D) D : : (c)	

(R) - Revised

Data provided by CPCMS

Page 13

2022 Population estimate: 125,755

Class of County: 4th

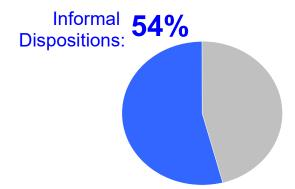
No. of Common Pleas Court Judgeships: 5



2022 Juvenile Delinquency - Informal Dispositions

28 47 11
11
41
0
0
127
0
18
33
0
0
3
54
73

(R) - Revised Data provided by CPCMS



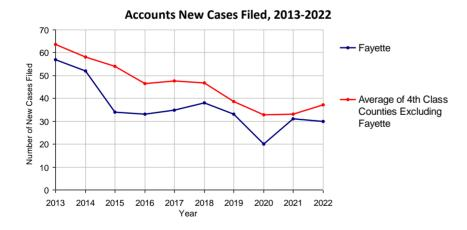
Delinquency Cases are disposed either formally, at a proceeding held before a judge or hearing officer, or informally without a proceeding. Informal dispositions include informal adjustments supervised by a juvenile probation officer; consent decrees agreed upon with the District Attorney after a petition is filed; or other prepetition process by the juvenile probation department.

2022 Population estimate: 125,755

Class of County: 4th



2022 Accounts	No. of Cases	
Cases Pending 1/1/2022	15	
New Cases Filed in 2022	30	
Cases Available for Processing	45	
Processed By:		
Contested before a Judge	0	
Contested before a Non-Judicial Officer	0	
Uncontested	31	73.8%
Other	11	26.2%
Cases Processed	42	100.0%
Cases Pending 12/31/2022	3	

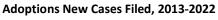


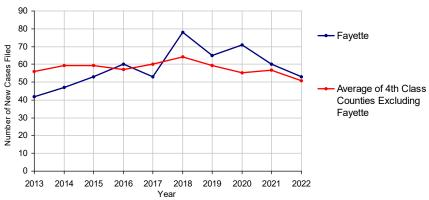
2022 Population estimate: 125,755

Class of County: 4th



2022 Adoptions		No. of Cases	
Cases Pending 1/1/2022		21	
New Cases Filed in 2022		53	
Cases Available for Processing		74	
Processed By:			
Contested before a Judge	Granted	0	
	Denied	0	
Uncontested	Granted	44	62.0%
	Denied	0	
Other		27	38.0%
Cases Processed		71	100.0%
Cases Pending 12/31/2022		3	





2022 Population estimate: 125,755

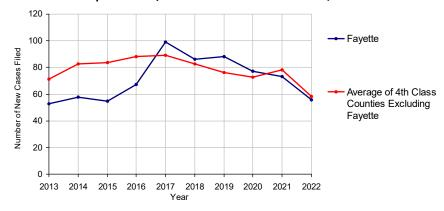
Class of County: 4th

No. of Common Pleas Court Judgeships: 5



2022 Relinquishments/Terminations	No. of Cases	
Cases Pending 1/1/2022	37	
New Cases Filed in 2022	56	
Cases Available for Processing	93	
Processed By:		
Contested before a Judge	0	
Uncontested	37	49.3%
Other	38	50.7%
Cases Processed	75	100.0%
Cases Pending 12/31/2022	18	

Relinquishments/Terminations New Cases Filed, 2013-2022



2022 Population estimate: 125,755

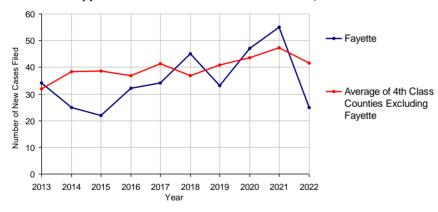
Class of County: 4th

No. of Common Pleas Court Judgeships: 5



2022 Appointment of Guardians	No. of Cases	
Cases Pending 1/1/2022	14	
New Cases Filed in 2022	25	
Cases Available for Processing	39	
Processed By:		
Contested before a Judge	0	
Uncontested	25	75.8%
Other	8	24.2%
Cases Processed	33	100.0%
Cases Pending 12/31/2022	6	

Appointment of Guardians New Cases Filed, 2013-2022



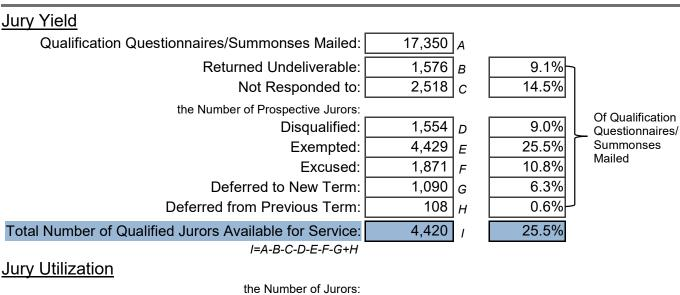
2022 Population estimate: 125,755

Class of County: 4th

No. of Common Pleas Court Judgeships: 5



2022 Jury Yield and Utilization



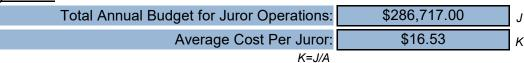
Reporting for Service:	3,836
Told Not to Report for Service:	3,275
Sent to Courtroom for Jury Selection (Voir Dire):	2,020
Impaneled or Sworn (jurors/alternates):	673
Removed for Cause/Hardship:	181
Removed by Peremptory Challenge:	687

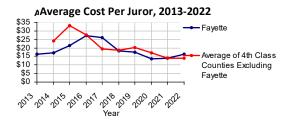
47 Number of Jury Trials Started:

Pool Days: 36 Zero Panel Days 13 86.8% Of Jurors Qualified and Available 74.1% 52.7% Of Jurors Reporting for Service 17.5%

36.1% (Of Pool Days)

Jury Costs



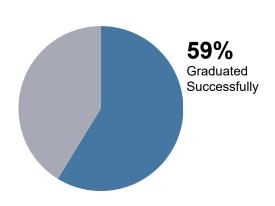


Page 19 Last Modified: October 9, 2023

2022 Problem Solving Courts

80 Discharges

Of All Court Participants Discharged:



86 Admissions

Adult Drug Court	59
Adult Mental Health Court	22
Veterans Court	5

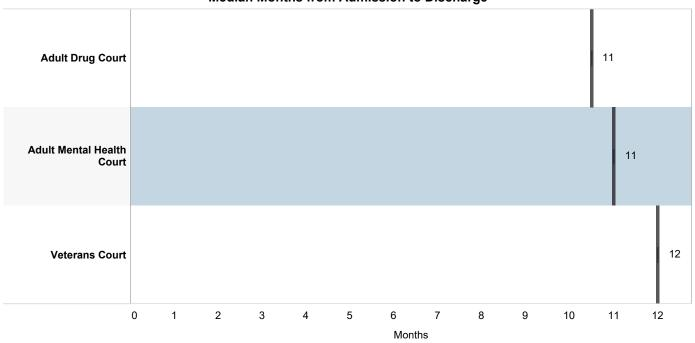
Discharge Reason

	Successfully Completed	Unsuccessful/ New Offense	Unsuccessful /Non-Compliant	Unsuccessful /Absconded	Other	Total Discharges
Adult Drug	26	1	4	15	6	52
Court	(50.0%)	(1.9%)	(7.7%)	(28.8%)	(11.5%)	(100.0%)
Adult Mental	17	1		3	2	23
Health Court	(73.9%)	<i>(4.3%)</i>		(13.0%)	(8.7%)	(100.0%)
Veterans Court	4 (80.0%)				1 (20.0%)	5 (100.0%)

Last Modified: October 9, 2023 Page 20

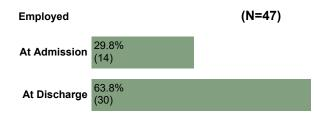
2022 Problem Solving Courts





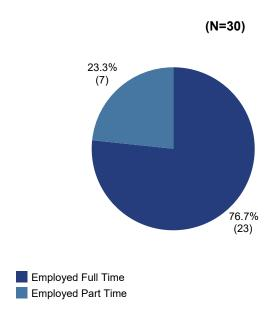
Among successful graduates, there was a 114%

increase in employment.



10% (8) of all participants have improved in education level at discharge.

77% of the employed successful graduates were employed full time:



Last Modified: October 9, 2023

DEPARTMENT OF RESEARCH & STATISTICS

KIM NIEVES, PH.D.
DIRECTOR

ANDREW GINDER, MPA
ASSISTANT DIRECTOR

YAN LIU, M.S.
SENIOR STATISTICAL ANALYST

SASANKA ADIKARI, PH.D DATA SCIENTIST

AMANDA PEREIRA RESEARCH ASSISTANT