



SUPREME COURT OF PENNSYLVANIA

ANDREA B. TUOMINEN COURT ADMINISTRATOR OF PENNSYLVANIA



We are pleased to provide you with a copy of the 2022 County Caseload Display pages. They can also be viewed on the AOPC webpage at <u>www.pacourts.us</u> in the *News & Statistics* section under *Research & Statistics*.

Should you have any questions or comments, please do not hesitate to contact me at 717.231.3300.

Sincerely,

Bosquital

Sasanka Adikari, Ph.D. Data Scientist Department of Research and Statistics

Table of Contents

| CPCMS Criminal | Page 1 |
|---|---------|
| CPCMS Criminal - New Cases by Case Type | Page 2 |
| Civil | Page 3 |
| Civil - Docketed Cases Listed by Case Type | Page 4 |
| Protection From Abuse | Page 5 |
| Spousal & Child Support and Paternity | Page 6 |
| Custody/Partial Custody/Visitation | Page 7 |
| Divorce | Page 8 |
| Juvenile Dependency - Active Dependent Inventory | Page 9 |
| Juvenile Dependency - Adjudicated Dependent Inventory | Page 10 |
| Juvenile Delinquency - Cases Pending Disposition | Page 11 |
| Juvenile Delinquency - New Cases by Case Type | Page 12 |
| Juvenile Delinquency - Formal Dispositions | Page 13 |
| Juvenile Delinquency - Informal Dispositions | Page 14 |
| Accounts | Page 15 |
| Adoptions | Page 16 |
| Relinquishments/Terminations | Page 17 |
| Appointment of Guardians | Page 18 |
| Jury Yield and Utilization | Page 19 |

2022 Criminal

Reopened Cases

Cases Pending 1/1/2022 New Cases Filed in 2022

2022 Population estimate: 14,533 Class of County: 8th No. of Common Pleas Court Judgeships: 5 (Fulton and Franklin combined)

| 14,533 rt Judgesh ned) | ips: 5 | | Pittsburgh |
|------------------------------|-----------------|---|----------------------|
| | No. of Cases | _ | |
| | 100 | | |
| | 178 | | |
| | 10 | | |
| essing | 288 | | Age of Pe as of 1 |

| Cases Available for Processing | 288 | |
|--------------------------------|-----|--------|
| Processed by: | | |
| Withdrawn/Dismissed | 16 | 8.0% |
| Diversionary Disposition* | 39 | 19.6% |
| Guilty Plea | 131 | 65.8% |
| Non-Jury Trial | 3 | 1.5% |
| Jury Trial | 4 | 2.0% |
| Inactive | 5 | 2.5% |
| Other | 1 | 0.5% |
| Total Cases Processed | 199 | 100.0% |
| Cases Pending 12/31/2022 | 89 | |

| Age of Pend as of 12/3 | 0 | es |
|---------------------------|----|--------|
| 0-60 Days | 29 | 32.6% |
| 61-120 Days | 13 | 14.6% |
| 121-180 Days | 6 | 6.7% |
| 181-240 Days | 8 | 9.0% |
| 241-300 Days | 3 | 3.4% |
| 301-360 Days | 2 | 2.2% |
| Over 360 Days | 28 | 31.5% |
| Total | 89 | 100.0% |

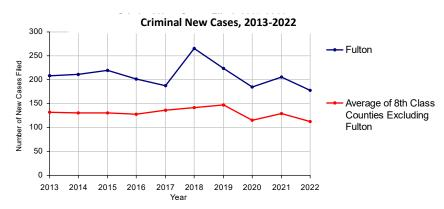
Harrisbu

ladelphi

Data provided by CPCMS

Cases Awaiting Sentencing

* Includes other diversionary programs such as Veterans Court.



23

2022 Population: 14,533 Class of County: 8th No. of Common Pleas Judgeships: 5 (Fulton and Franklin combined)



2022 Criminal - New Cases by Offense Type

| Case Type | Felony | Misdemeanor | Summary | Total | |
|-------------------------|--------|-------------|---------|--------|--------|
| Person | 14 | 18 | 0 | 32 | 18.0% |
| Property | 22 | 18 | 0 | 40 | 22.5% |
| Drug | 3 | 17 | 0 | 20 | 11.2% |
| Weapon | 6 | 1 | 0 | 7 | 3.9% |
| Public Order | 1 | 7 | 0 | 8 | 4.5% |
| Motor Vehicle - DWI/DUI | 3 | 62 | 0 | 65 | 36.5% |
| Motor Vehicle - Other | 0 | 5 | 0 | 5 | 2.8% |
| Other | 1 | 0 | 0 | 1 | 0.6% |
| Total | 50 | 128 | 0 | 178 | 100.0% |
| | 28.1% | 71.9% | 0.0% | 100.0% | |

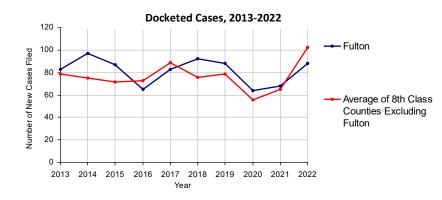
Data provided by CPCMS

Criminal New Cases by Offense Type, 2012-2022

| - | % Change from 2012 to 2022 |
|-------------------------|--|
| Person | 20.0% |
| Property | 21.2% |
| Drug | 1.2% |
| Weapon | \sim |
| Public Order | 57.9% |
| Motor Vehicle - DWI/DUI | 14.0% |
| Motor Vehicle - Other | 400.0% |
| Other | $ \land \frown $ |
| | 2012 2013 2015 2015 2019 2019 2021 2021 2022 |



| 2022 Civil | Civil Action | Other | Total | | | |
|-----------------------------------|---------------------|-------|-------|----------------|-------|-------------------|
| Cases Pending 1/1/2022 | 71 | 45 | 116 | | | |
| Docketed Cases | 47 | 41 | 88 | | | |
| Arbitration Appeals | 0 | 0 | 0 | | _ | |
| Transferred In | 0 | 0 | 0 | Age of Pendin | • | \$S |
| Returned to Active | 0 | 0 | 0 | as of 12/31/ | | |
| Cases Available for Processing | 118 | 86 | 204 | (Civil Action | Only) | |
| - | | | | 0-6 months | 28 | 34.6% |
| Processed By: | | | | 7-12 months | 5 | <mark>6.2%</mark> |
| Default Judgments | 14 | 4 | 18 | 13-18 months | 7 | 8.6% |
| Cases Decided by Arbitration Boar | d () | 0 | 0 | 19-24 months | 7 | <mark>8.6%</mark> |
| Dispositive Motions | 0 | 1 | 1 | 25-30 months | 5 | 6.2% |
| Settlements | 1 | 1 | 2 | 31-36 months | 2 | 2.5% |
| Moved to Inactive Status | 0 | 0 | 0 | 37-42 months | 2 | 2.5% |
| Transferred/Withdrawn | 0 | 0 | 0 | 43-48 months | 5 | 6.2% |
| Dismissed/Discontinued | 15 | 3 | 18 | 49-54 months | 3 | 3.7% |
| Administrative Purge | 1 | 2 | 3 | 55-60 months | 3 | 3.7% |
| Other | 6 | 6 | 12 | 61-66 months | 1 | 1.2% |
| Jury Trial | 0 | 0 | 0 | 67-72 months | 2 | 2.5% |
| Non-Jury Trial | 0 | 0 | 0 | Over 72 months | 11 | 13.6% |
| Total Cases Processed | 37 | 17 | 54 | Total | 81 | 100.0% |
| Cases Pending 12/31/2022 | 81 | 69 | 150 | | | |



2022 Population estimate: 14,533 Class of County: 8th No. of Common Pleas Court Judgeships: 5 (Fulton and Franklin combined)



2022 Civil - Docketed Cases Listed by Case Type

| 4 | 4.5% | REAL PROPERTY | 35 | 39.8% |
|---------|--|--|---|---|
| | | Ejectment* | 4 | |
| 0 | | Eminent Domain/Condemnation* | 0 | |
| 0 | | Ground Rent | 0 | |
| 2 | | - | | |
| 0 | | • | • | |
| 1 | | | 16 | |
| 0 | | | | |
| 0 | | - | 1 | |
| 1 | | | 1 | |
| 0 | | Other* | 3 | |
| 0 | | CIVIL APPEALS | 4 | 4.5% |
| 0 | | - Administrative Agencies | | |
| 0 | | Board of Assessment* | 0 | |
| 0 | | Board of Elections* | 0 | |
| 0 | | Dept. of Transportation* | | |
| 0 | | | 0 | |
| | | Statutory Appeal - Other* | 0 | |
| | | Other* | 0 | |
| - | | | • | 0.00/ |
| | | | 2 | 2.3% |
| | | | 0 | |
| U | | | | |
| 43 | 48.9% | | | |
| | | | 2 | |
| 0 | | | 0 | |
| 16 | | - | 0 | |
| 25 | | -, | 0 | |
| 0 | | | 0 | |
| 1 | | Utner [*] | U | |
| 1 | | TOTAL DOCKETED CASES | 88 | 100.0% |
| | | ICTAL DOORLILD OAGLO. | 00 | 100.070 |
| Class / | Action Suits: | 0 MDJ Appeals: | | 1 1.1% |
| | 0 0 2 0 1 0 0 1 0 0 0 0 0 0 0 0 0 0 0 0 | 0 0 2 0 1 0 0 1 0 0 0 0 0 0 0 0 0 0 0 0 | Ejectment*0Ground Rent2Landlord/Tenant Dispute0Mortgage Foreclosure: Residential* Commercial*0Partition of Real Property*0Other*0CIVIL APPEALS0Other*0Board of Assessment*0Dept. of Transportation*0Dept. of Transportation*0Common Law/0Statutory Appeal - Other*0Common Law/0Statutory Arbitration*0Common Law/0Statutory Arbitration*0Common Law/1Quo Warranto*25Quo Warranto*0Couranto*1TOTAL DOCKETED CASES: | Ejectment*40Ground Rent02Landlord/Tenant Dispute00Mortgage Foreclosure:Residential*160Commercial*100Partition of Real Property*11Quiet Title*10CIVIL APPEALS40Conter*00Board of Assessment*00Dept. of Transportation*40OStatutory Appeal - Other*00OCommon Law/00Statutory Arbitration*00Common Law/0Declaratory Judgment*0ORestraining Order*01TOTAL DOCKETED CASES:88 |

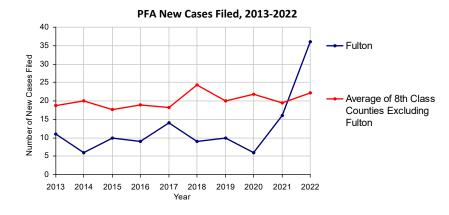
*Civil Other

2022 Population estimate: 14,533 Class of County: 8th No. of Common Pleas Court Judgeships: 5 (Fulton and Franklin combined)



| 2022 Protection From Abuse | No. of Petitions | 6 |
|---|---------------------|--------|
| Cases Pending 1/1/2022 | 1 (F | २) |
| New Cases Filed in 2022 | 36 | |
| Of these, Petitions Requesting Temporary Orders: 36 (100.0%) Temporary Orders DENIED: 2 (5.6%), Temporary Orders GRANTED: 34 (94.4%) | | |
| Cases Available for Processing | 37 | |
| Processed By: | | |
| Temporary Order DENIED After Ex Parte Hearing and No Evidentiary Hearing Scheduled | 0 | |
| Temporary Order DISMISSED After Evidentiary Hearing and No Final Order Entered | 4 | 12.1% |
| Final Order DENIED After Evidentiary Hearing Before a Judge or a Judicial Officer | 9 | 27.3% |
| Final Order GRANTED After Evidentiary Hearing Before a Judge or a Judicial Officer | 20 | 60.6% |
| Plaintiff Did Not Appear For Evidentiary Hearing | 0 | |
| Final Order by STIPULATION OR AGREEMENT Between the Parties | 0 | |
| Petition WITHDRAWN by Plaintiff | 0 | |
| TRANSFERRED to Another Jurisdiction | 0 | |
| Other | 0 | |
| Cases Processed | 33 | 100.0% |
| Cases Pending 12/31/2022 | 4 | |

(R) - Revised

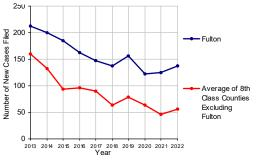


2022 Population estimate: 14,533 Class of County: 8th No. of Common Pleas Court Judgeships: 5 (Fulton and Franklin combined)

| 2022 Spousal & Child Support | No. of Petitions | 3 |
|--------------------------------|---------------------|--------|
| Cases Pending 1/1/2022 | 12 | |
| New Cases Filed in 2022 | 138 | |
| Dockets Transferred In (+) | 2 | |
| Dockets Transferred Out (-) | 1 | |
| Cases Available for Processing | 151 | |
| Processed By: | | |
| Judge | 2 | 1.4% |
| Intake Officer | 143 | 98.6% |
| Hearing Officer | 0 | |
| Other | 0 | |
| Cases Processed | 145 | 100.0% |
| Cases Pending 12/31/2022 | 6 | |
| | | |



Spousal & Child Support New Cases Filed, 2013-2022



Data provided by PACSES

| 2022 Paternity | No. of Cases | |
|------------------------------------|-----------------|--------|
| Acknowledgements Filed: | | |
| Non-Domestic Relations Section | 24 | 80.0% |
| During Conference | 6 | 20.0% |
| Non-Stipulated (post genetic test) | 0 | |
| Pre-Trial Conference | 0 | |
| Total | 30 | 100.0% |
| Established: | | |
| Stipulated by Genetic Tests | 3 | 23.1% |
| Default - Father Failed to Appear | 0 | |
| Adjudication by Court Proceeding | 0 | |
| Out of State | 10 | 76.9% |
| Total | 13 | 100.0% |
| Cases Pending 12/31/2022 | 2 | |

DEFINITIONS:

ACKNOWLEDGEMENTS FILED:

NON-DOMESTIC RELATIONS SECTION: The voluntary Acknowledgement of Paternity by the alleged father. DURING CONFERENCE: The alleged father signed the Acknowledgement of Paternity-Waiver of Trial (PE-010) at the initial child support conference.

NON-STIPULATED (POST GENETIC TEST): The alleged father signed the Acknowledgement of Paternity-Waiver of Trial after genetic tests were conducted and resulted in the alleged father being determined to be the biological father. PRE-TRIAL CONFERENCE: The alleged father signed the Acknowledgement of Paternity-Waiver of Trial at the pre-trial conference.

ESTABLISHED:

STIPULATED BY GENETIC TESTS: The alleged father requested genetic tests and signed a stipulation that if the test results had a 99% or higher probability of paternity then the alleged father would be stipulated as the biological father of the child.

DEFAULT - FATHER FAILED TO APPEAR: The alleged father failed to appear after being served for either a support conference, hearing, or genetic test and a default paternity order was entered by the court.

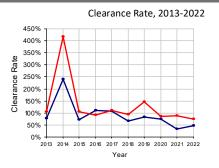
ADJUDICATION BY COURT PROCEEDING: The alleged father was determined to be the biological father of the child through a court proceeding.

OUT OF STATE: Paternity was established in another state, "Out of state only".

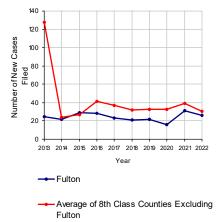
2022 Population Estimate: 14,533 Class of County: 8th No. of Common Pleas Court Judgeships: 5 (Fulton and Franklin combined)



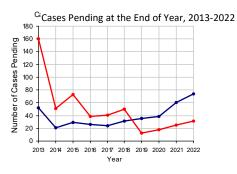
| 2022 Custody/Partial Custody/Visitation | No. of Petitions | |
|---|---------------------|--------|
| Cases Pending 1/1/2022 | 60 | |
| New Cases Filed in 2022 | 26 | |
| Cases Available for Processing | 86 | |
| Processed By: | | |
| Judge | 7 | 58.3% |
| Non-Judicial Officer | 1 | 8.3% |
| Administrative Review/Purge | 0 | |
| Other | 4 | 33.3% |
| Cases Processed | 12 | 100.0% |
| Cases Pending 12/31/2022 | 74 | |



^C Custody/Partial Custody/Visitation New Cases Filed, 2013-2022



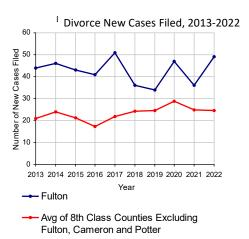
Note: Clearance Rate = Cases Processed / New Cases Filed



2022 Population estimate: 14,533 Class of County: 8th No. of Common Pleas Court Judgeships: 5 (Fulton and Franklin combined)



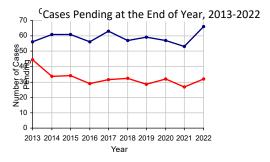
| 2022 Divorce | No. of Petitions | |
|---|---------------------|--------|
| Cases Pending 1/1/2022 | 53 | |
| New Cases Filed in 2022 | 49 | |
| Cases Available for Processing | 102 | |
| Processed By: | | |
| Contested Before a Judge | 0 | |
| Contested Before a Non-Judicial Officer | 0 | |
| Uncontested | 23 | 63.9% |
| Administrative Review/Purge | 7 | 19.4% |
| Other | 6 | 16.7% |
| Cases Processed | 36 | 100.0% |
| Cases Pending 12/31/2022 | 66 | |



Note. 1) Due to a high number of out-of-district petitions, Cameron and Potter Counties have a larger inventories than other 8th class counties. Therefore, it is not meaningful to compare Cameron and Potter Counties with other 8th class counties.



Note: Clearance Rate = Cases Processed / New Cases Filed



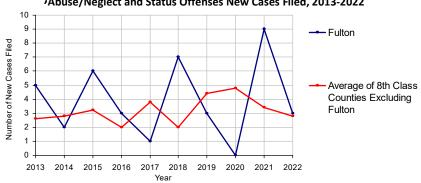
2022 Population estimate: 14,533 Class of County: 8th No. of Common Pleas Court Judgeships: 5 (Fulton and Franklin combined)



2022 Juvenile Dependency - Petitions Pending Adjudication

| | Abuse/ Neglect | Status Offenses | Total |
|--|-------------------|--------------------|-------|
| Cases Pending 1/1/2022 | 2 | 0 | 2 |
| New Petitions Filed in 2022 | 2 | 1 | 3 |
| Other | 0 | 0 | 0 |
| Total Petitions Available for Processing | 4 | 1 | 5 |
| Processed by: | | | |
| Adjudicated Dependent | | | |
| Judge | 2 | 1 | 3 |
| Juvenile Court Hearing Officer | 0 | 0 | 0 |
| Adjudicated NOT Dependent | | | |
| Judge | 2 | 0 | 2 |
| Juvenile Court Hearing Officer | 0 | 0 | 0 |
| Withdrawn/Dismissed/Transferred | 0 | 0 | 0 |
| Other | 0 | 0 | 0 |
| Total Petitions Processed | 4 | 1 | 5 |
| Cases Pending 12/31/2022 | 0 | 0 | 0 |

Data provided by CPCMS



Abuse/Neglect and Status Offenses New Cases Filed, 2013-2022

2022 Population estimate: 14,533 Class of County: 8th No. of Common Pleas Court Judgeships: 5 (Fulton and Franklin combined)



2022 Juvenile Dependency - Adjudicated Dependent Inventory

| | Abuse/ Neglect | Status Offense | s Tot | al |
|---|-------------------|-------------------|--------|----------|
| Cases Pending 1/1/2022 | 7 | C |) | 7 |
| New Adjudicated Dependent Cases | 2 | 1 | | 3 |
| Other | 0 | C |) | 0 |
| Total Adjudicated Dependent Cases | 9 | 1 | 1 | 0 |
| Court Supervision Terminated: | | | | |
| Family Reunification | 4 | 100.0% |) | 4 100.0% |
| Adoption | 0 | C |) | 0 |
| Placement with a Relative/Guardian | 0 | C |) | 0 |
| Aged Out | 0 | С |) | 0 |
| Other Permanency Outcomes* | 0 | C |) | 0 |
| Other** | 0 | C |) | 0 |
| Total Adjudicated Dependent Cases Terminated | 4 | 100.0% 0 | 100.0% | 4 100.0% |
| Cases Pending 12/31/2022 | 5 | 1 | | 6 |

Data provided by CPCMS

* Other Permanency Outcomes include: adjudicated delinquent, death due to natural causes, emancipation, permanent living arrangement, and parent has come forward.

** Other includes cases where court supervision is terminated due to transfer out of jurisdiction, withdrawal and administrative closure.

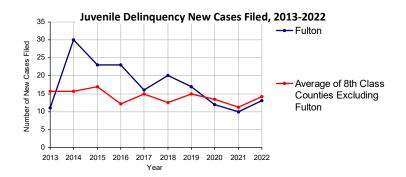
2022 Population estimate: 14,533 Class of County: 8th No. of Common Pleas Court Judgeships: 5 (Fulton and Franklin combined)



2022 Juvenile Delinquency - Cases Pending Disposition

| Begin Pending | 9 |
|---------------------------------------|----|
| New Cases | 13 |
| Consent Decree Revoked | 0 |
| Informal Adjustment Program Revoked | 0 |
| Alternative Program Revoked | 0 |
| Warrant Returned | 0 |
| Other | 2 |
| Total Cases Available for Disposition | 24 |
| Warrant Issued | 0 |
| Disposed by: | |
| Adjudicated Delinquent by a Judge | 6 |
| Adjudicated Delinquent by a Juvenile | |
| Court Hearing Officer | 0 |
| Consent Decree Entered | 7 |
| Informal Adjustment Program Entered | 0 |
| Warned and Counseled (Pre-Petition) | 0 |
| Dismissed/Withdrawn/Transferred | 1 |
| Transferred to Criminal Court | 0 |
| Other | 0 |
| Total Cases Disposed | 14 |
| End Pending | 10 |

Data provided by CPCMS



2022 Population: 14,533 Class of County: 8th No. of Common Pleas Judgeships: 5 (Fulton and Franklin combined)



2022 Delinquency - New Cases by Offense Type

| Case Type | Felony | Misdemeanor | Summary | Total | |
|-------------------------|--------|-------------|---------|--------|--------|
| Person | 1 | 5 | 0 | 6 | 46.2% |
| Property | 0 | 2 | 0 | 2 | 15.4% |
| Drug | 0 | 3 | 0 | 3 | 23.1% |
| Weapon | 0 | 0 | 0 | 0 | 0.0% |
| Public Order | 0 | 0 | 0 | 0 | 0.0% |
| Motor Vehicle - DWI/DUI | 0 | 2 | 0 | 2 | 15.4% |
| Motor Vehicle - Other | 0 | 0 | 0 | 0 | 0.0% |
| Other | 0 | 0 | 0 | 0 | 0.0% |
| Total | 1 | 12 | 0 | 13 | 100.0% |
| | 7.7% | 92.3% | 0.0% | 100.0% | |

Data provided by CPCMS

| Delinquency New Cases b | oy Offense Type, 2017-2022 % Change fr 2017 to 2022 |
|-------------------------|---|
| Person | 100.0% |
| Property | -50.0% |
| Drug | -25.0% |
| Weapon | -100.0% |
| Public Order | -100.0% |
| Motor Vehicle - DWI/DUI | 0.0% |
| Motor Vehicle - Other | |
| Other | |
| | 2017 2018 2019 2020 2021 2021 2022 |

2022 Population estimate: 14,533 Class of County: 8th No. of Common Pleas Court Judgeships: 5 (Fulton and Franklin combined)



2022 Juvenile Delinquency - Formal Dispositions

| Begin Pending | 26 |
|---|----|
| Adjudicated Delinquent by a Judge | 6 |
| Adjudicated Delinquent by a Juvenile Court Hearing Officer | 0 |
| Warrant Returned | 0 |
| Other | 0 |
| Total Adjudicated Delinquent Cases | 32 |
| Warrant Issued | 0 |
| Court Supervision Terminated: | |
| Conditions Satisfied | 2 |
| Compelling Reasons | 1 |
| Reached Age 21 | 0 |
| Transferred to Another Juvenile Court | 0 |
| Other | 2 |
| Total Adjudicated Delinquent Cases Terminated | 5 |
| End Pending | 27 |

(R) - Revised Data provided by CPCMS

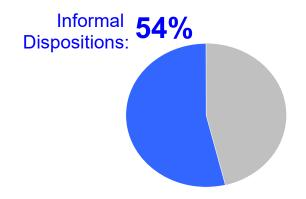
2022 Population estimate: 14,533 Class of County: 8th No. of Common Pleas Court Judgeships: 5 (Fulton and Franklin combined)



2022 Juvenile Delinquency - Informal Dispositions

| Pending Consent Decrees | 1 |
|--|---|
| Pending Informal Adjustments | 0 |
| New Consent Decrees | 7 |
| New Informal Adjustments | 0 |
| Warrant Returned | 0 |
| Other | 0 |
| Cases Informally Disposed | 8 |
| Warrant Issued | 0 |
| Terminated by: | |
| Consent Decree Completed | 8 |
| Informal Adjustment Completed | 0 |
| Consent Decree Revoked | 0 |
| Informal Adjustment Program Revoked | 0 |
| Other | 0 |
| Total Informally Disposed Cases Terminated | 8 |
| End Pending | 0 |

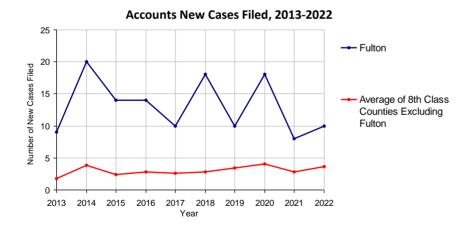
(R) - Revised Data provided by CPCMS



Delinquency Cases are disposed either formally, at a proceeding held before a judge or hearing officer, or informally without a proceeding. Informal dispositions include informal adjustments supervised by a juvenile probation officer; consent decrees agreed upon with the District Attorney after a petition is filed; or other prepetition process by the juvenile probation department.

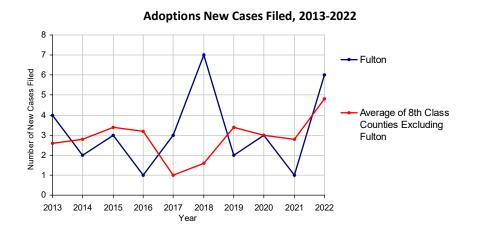


| 2022 Accounts | No. of Cases | |
|---|-----------------|--------|
| Cases Pending 1/1/2022 | 0 | |
| New Cases Filed in 2022 | 10 | |
| Cases Available for Processing | 10 | |
| Processed By: | | |
| Contested before a Judge | 0 | |
| Contested before a Non-Judicial Officer | 0 | |
| Uncontested | 9 | 100.0% |
| Other | 0 | |
| Cases Processed | 9 | 100.0% |
| Cases Pending 12/31/2022 | 1 | |



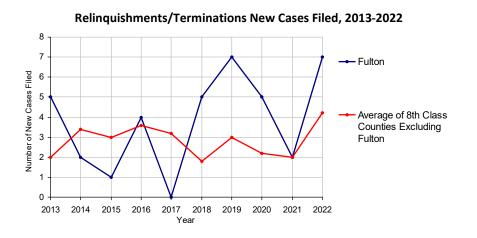


| 2022 Adoptions | | No. of Cases | |
|--------------------------------|---------|-----------------|--------|
| Cases Pending 1/1/2022 | | 2 | |
| New Cases Filed in 2022 | | 6 | |
| Cases Available for Processing | | 8 | |
| Processed By: | | | |
| Contested before a Judge | Granted | 0 | |
| | Denied | 0 | |
| Uncontested | Granted | 2 | 100.0% |
| | Denied | 0 | |
| Other | | 0 | |
| Cases Processed | | 2 | 100.0% |
| Cases Pending 12/31/2022 | | 6 | |



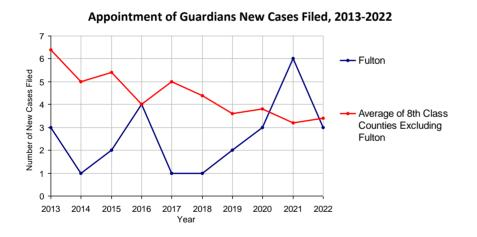


| 2022 Relinquishments/Terminations | No. of Cases | |
|-----------------------------------|-----------------|--------|
| Cases Pending 1/1/2022 | 3 | |
| New Cases Filed in 2022 | 7 | |
| Cases Available for Processing | 10 | |
| Processed By: | | |
| Contested before a Judge | 0 | |
| Uncontested | 2 | 66.7% |
| Other | 1 | 33.3% |
| Cases Processed | 3 | 100.0% |
| Cases Pending 12/31/2022 | 7 | |





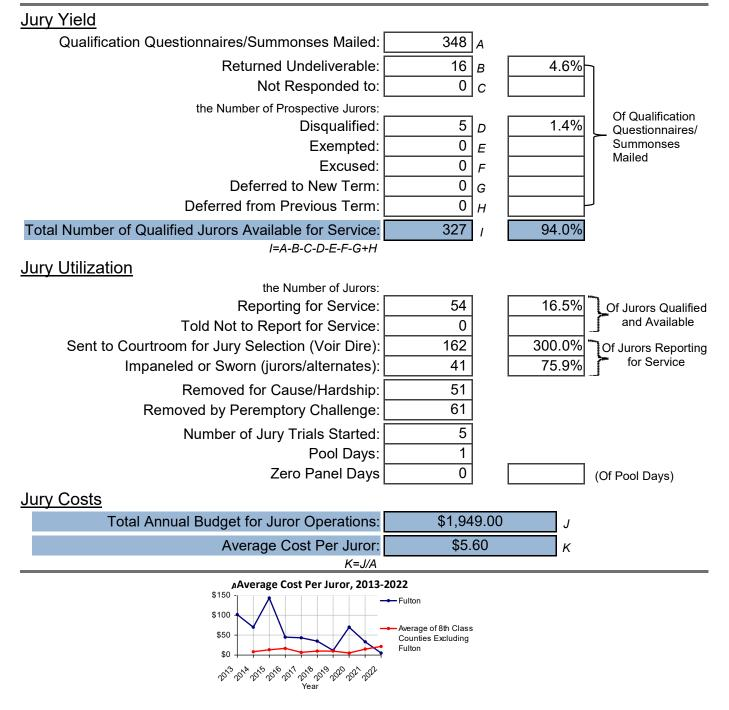
| 2022 Appointment of Guardians | No. of Cases | |
|--------------------------------|-----------------|--------|
| Cases Pending 1/1/2022 | 4 | |
| New Cases Filed in 2022 | 3 | |
| Cases Available for Processing | 7 | |
| Processed By: | | |
| Contested before a Judge | 0 | |
| Uncontested | 2 | 100.0% |
| Other | 0 | |
| Cases Processed | 2 | 100.0% |
| Cases Pending 12/31/2022 | 5 | |



2022 Population estimate: 14,533 Class of County: 8th No. of Common Pleas Court Judgeships: 5 (Fulton and Franklin combined)



2022 Jury Yield and Utilization



DEPARTMENT OF RESEARCH & STATISTICS

KIM NIEVES, PH.D. DIRECTOR

ANDREW GINDER, MPA ASSISTANT DIRECTOR

YAN LIU, M.S. SENIOR STATISTICAL ANALYST

SASANKA ADIKARI, PH.D DATA SCIENTIST

AMANDA PEREIRA RESEARCH ASSISTANT