



SUPREME COURT OF PENNSYLVANIA

ANDREA B. TUOMINEN COURT ADMINISTRATOR OF PENNSYLVANIA



We are pleased to provide you with a copy of the 2022 County Caseload Display pages. They can also be viewed on the AOPC webpage at <u>www.pacourts.us</u> in the *News & Statistics* section under *Research & Statistics*.

Should you have any questions or comments, please do not hesitate to contact me at 717.231.3300.

Sincerely,

Bosquital

Sasanka Adikari, Ph.D. Data Scientist Department of Research and Statistics

Table of Contents

CPCMS Criminal	Page 1
CPCMS Criminal - New Cases by Case Type	Page 2
Civil	Page 3
Civil - Docketed Cases Listed by Case Type	Page 4
Protection From Abuse	Page 5
Spousal & Child Support and Paternity	Page 6
Custody/Partial Custody/Visitation	Page 7
Divorce	Page 8
Juvenile Dependency - Active Dependent Inventory	Page 9
Juvenile Dependency - Adjudicated Dependent Inventory	Page 10
Juvenile Delinquency - Cases Pending Disposition	Page 11
Juvenile Delinquency - New Cases by Case Type	Page 12
Juvenile Delinquency - Formal Dispositions	Page 13
Juvenile Delinquency - Informal Dispositions	Page 14
Accounts	Page 15
Adoptions	Page 16
Relinquishments/Terminations	Page 17
Appointment of Guardians	Page 18
Jury Yield and Utilization	Page 19

2022 Population estimate: 34,663 Class of County: 6th No. of Common Pleas Court Judgeships: 2

2022 Criminal	No. of Cases	
Cases Pending 1/1/2022	275	
New Cases Filed in 2022	358	
Reopened Cases	24	
Cases Available for Processing	657	
Processed by:		
Withdrawn/Dismissed	33	7.4%
Diversionary Disposition*	77	17.3%
Guilty Plea	300	67.4%
Non-Jury Trial	4	0.9%
Jury Trial	13	2.9%
Inactive	17	3.8%
Other	1	0.2%
Total Cases Processed	445	100.0%
Cases Pending 12/31/2022	212	

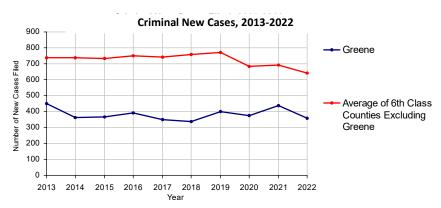


Age of Pendi as of 12/3 [.]	0	es
0-60 Days	51	24.1%
61-120 Days	53	25.0%
121-180 Days	27	12.7%
181-240 Days	23	10.8%
241-300 Days	16	7.5%
301-360 Days	10	4.7%
Over 360 Days	32	15.1%
Total	212	100.0%

Data provided by CPCMS

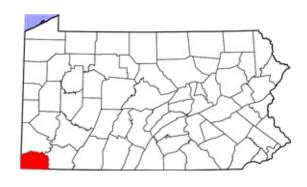
Cases Awaiting Sentencing

* Includes other diversionary programs such as Veterans Court.



7

2022 Population: 34,663 Class of County: 6th No. of Common Pleas Judgeships: 2



2022 Criminal - New Cases by Offense Type

Case Type	Felony	Misdemeanor	Summary	Total	
Person	45	21	0	66	18.4%
Property	46	18	0	64	17.9%
Drug	11	24	0	35	9.8%
Weapon	10	0	0	10	2.8%
Public Order	15	35	0	50	14.0%
Motor Vehicle - DWI/DUI	6	109	0	115	32.1%
Motor Vehicle - Other	2	12	0	14	3.9%
Other	4	0	0	4	1.1%
Total	139	219	0	358	100.0%
	38.8%	61.2%	0.0%	100.0%	

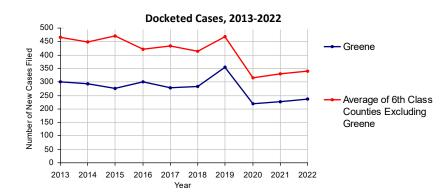
Data provided by CPCMS

Criminal New Cases by Off	fense Type, 2012-2022
	% Change from 2012
Person	to 2022 11.9%
Property	57.3%
Drug	-31.4%
Weapon	233.3%
Public Order	19.0%
Motor Vehicle - DWI/DUI	-28.6%
Motor Vehicle - Other	1300.0%
Other	\sim
	2012 2013 2015 2015 2016 2019 2019 2021 2022 2022

Last Modified: August 21, 2023



2022 Civil	Civil Action	Other	Total			
Cases Pending 1/1/2022	200	223	423			
Docketed Cases	128	108	236			
Arbitration Appeals	4	0	4		•	
Transferred In	0	0	0	Age of Pendin	•	\$S
Returned to Active	0	0	0	as of 12/31		
Cases Available for Processing	332	331	663	(Civil Action	Only)	
-				0-6 months	44	27.5%
Processed By:				7-12 months	19	<mark>11.9%</mark>
Default Judgments	40	13	53	13-18 months	20	12.5%
Cases Decided by Arbitration Boar	d 14	0	14	19-24 months	10	6.3%
Dispositive Motions	0	0	0	25-30 months	10	6.3%
Settlements	24	12	36	31-36 months	13	8.1%
Moved to Inactive Status	0	0	0	37-42 months	12	7.5%
Transferred/Withdrawn	7	5	12	43-48 months	11	6.9%
Dismissed/Discontinued	79	43	122	49-54 months	8	5.0%
Administrative Purge	6	9	15	55-60 months	7	4.4%
Other	0	0	0	61-66 months	1	0.6%
Jury Trial	0	2	2	67-72 months	2	1.3%
Non-Jury Trial	2	0	2	Over 72 months	3	1.9%
Total Cases Processed	172	84	256	Total	160	100.0%
Cases Pending 12/31/2022	160	247	407			



2022 Population estimate: 34,663 Class of County: 6th No. of Common Pleas Court Judgeships: 2



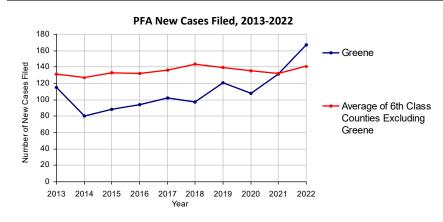
2022 Civil - Docketed Cases Listed by Case Type

TORT	20	8.5%	REAL PROPERTY	65	27.5%
(does not include mass tort)			Ejectment*	9	
Intentional	0		Eminent Domain/Condemnation*	4	
Malicious Prosecution	0		Ground Rent	0	
Motor Vehicle	8		Landlord/Tenant Dispute	8	
Nuisance	1		Mortgage Foreclosure:	-	
Premise Liability	7		Residential*	25	
Product Liability	1		Commercial*	0	
Slander/Libel/Defamation	0		Partition of Real Property*	2	
Other	3		Quiet Title*	9	
MASS TORT	0		Other*	8	
Asbestos	0		CIVIL APPEALS	34	14.4%
Tobacco	0		- Administrative Agencies		
Toxic Tort - DES	0		Board of Assessment*	2	
Toxic Tort - Implant	0		Board of Elections*	0	
Toxic Waste	0		Dept. of Transportation*	17	
Other	0		Zoning Board*	0	
PROFESSIONAL LIABILITY	5	2.1%	Statutory Appeal - Other*	0	
Dental	0	2.1/0	Other*	15	
Legal	0		MISCELLANEOUS	17	7.2%
Medical Malpractice	5		Common Law/		
Other	0		Statutory Arbitration*	0	
			Declaratory Judgment*	2	
CONTRACT (does not include judgments)	95	40.3%	Mandamus*	0	
Buyer Plaintiff	٨		Non-Domestic Relations		
Debt Collection: Credit Card	4 45		Restraining Order*	0	
Debt Collection: Other	45 38		Quo Warranto*	0	
Employment Dispute:Discrimination	0 0		Replevin*	6	
Employment Dispute: Other	0		Other*	9	
Other	0 8				
	0		TOTAL DOCKETED CASES:	236	100.0%
Of the Docketed Cases:					
Pro Se Filings: 0	Class /	Action Suits:	1 0.4% MDJ Appeals:	1	7 7.2%

*Civil Other



2022 Protection From Abuse	No. of Petitions	
Cases Pending 1/1/2022	17	
New Cases Filed in 2022	167	
Of these, Petitions Requesting Temporary Orders: 167 (100.0%) Temporary Orders DENIED: 39 (23.4%), Temporary Orders GRANTED: 128 (76.6%)		
Cases Available for Processing	184	
Processed By:		
Temporary Order DENIED After Ex Parte Hearing and No Evidentiary Hearing Scheduled	31	20.0%
Temporary Order DISMISSED After Evidentiary Hearing and No Final Order Entered	14	9.0%
Final Order DENIED After Evidentiary Hearing Before a Judge or a Judicial Officer	2	1.3%
Final Order GRANTED After Evidentiary Hearing Before a Judge or a Judicial Officer	23	14.8%
Plaintiff Did Not Appear For Evidentiary Hearing	14	9.0%
Final Order by STIPULATION OR AGREEMENT Between the Parties	42	27.1%
Petition WITHDRAWN by Plaintiff	29	18.7%
TRANSFERRED to Another Jurisdiction	0	
Other	0	
Cases Processed	155	100.0%
Cases Pending 12/31/2022	29	



2022 Population estimate: 34,663 Class of County: 6th No. of Common Pleas Court Judgeships: 2

2022 Spousal & Child Support	No. of Petitions	3
Cases Pending 1/1/2022	171	
New Cases Filed in 2022	502	
Dockets Transferred In (+)	5	
Dockets Transferred Out (-)	2	
Cases Available for Processing	676	
Processed By:		
Judge	41	7.7%
Intake Officer	493	92.3%
Hearing Officer	0	
Other	0	
Cases Processed	534	100.0%
Cases Pending 12/31/2022	142	
Data provided by DACCES		

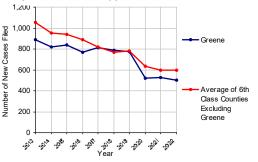
Data provided by PACSES

2022 Paternity	No. of Cases	
Acknowledgements Filed:		
Non-Domestic Relations Section	55	85.9%
During Conference	7	10.9%
Non-Stipulated (post genetic test)	2	3.1%
Pre-Trial Conference	0	
Total	64	100.0%
Established:		
Stipulated by Genetic Tests	10	23.3%
Default - Father Failed to Appear	4	9.3%
Adjudication by Court Proceeding	0	
Out of State	29	67.4%
Total	43	100.0%
Cases Pending 12/31/2022	21	

Data provided by PACSES



Spousal & Child Support New Cases Filed, 2013-2022



DEFINITIONS:

ACKNOWLEDGEMENTS FILED:

NON-DOMESTIC RELATIONS SECTION: The voluntary Acknowledgement of Paternity by the alleged father. DURING CONFERENCE: The alleged father signed the Acknowledgement of Paternity-Waiver of Trial (PE-010) at the initial child support conference.

NON-STIPULATED (POST GENETIC TEST): The alleged father signed the Acknowledgement of Paternity-Waiver of Trial after genetic tests were conducted and resulted in the alleged father being determined to be the biological father. PRE-TRIAL CONFERENCE: The alleged father signed the Acknowledgement of Paternity-Waiver of Trial at the pre-trial conference.

ESTABLISHED:

STIPULATED BY GENETIC TESTS: The alleged father requested genetic tests and signed a stipulation that if the test results had a 99% or higher probability of paternity then the alleged father would be stipulated as the biological father of the child.

DEFAULT - FATHER FAILED TO APPEAR: The alleged father failed to appear after being served for either a support conference, hearing, or genetic test and a default paternity order was entered by the court.

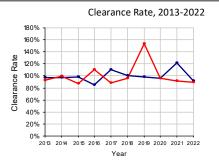
ADJUDICATION BY COURT PROCEEDING: The alleged father was determined to be the biological father of the child through a court proceeding.

OUT OF STATE: Paternity was established in another state, "Out of state only".

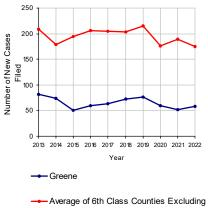
2022 Population Estimate: 34,663 Class of County: 6th No. of Common Pleas Court Judgeships: 2



2022 Custody/Partial Custody/Visitation	No. of Petitions	
Cases Pending 1/1/2022	14	
New Cases Filed in 2022	58	
Cases Available for Processing	72	
Processed By:		
Judge	14	26.4%
Non-Judicial Officer	2	3.8%
Administrative Review/Purge	0	
Other	37	69.8%
Cases Processed	53	100.0%
Cases Pending 12/31/2022	19	

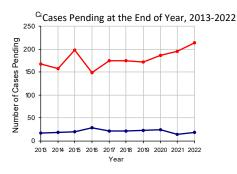


^C Custody/Partial Custody/Visitation New Cases Filed, 2013-2022



Greene

Note: Clearance Rate = Cases Processed / New Cases Filed



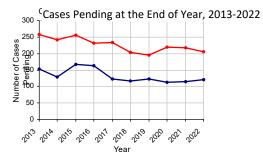
2022 Population estimate: 34,663 Class of County: 6th No. of Common Pleas Court Judgeships: 2

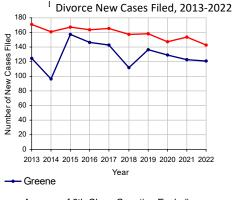


2022 Divorce	No. of Petitions	
Cases Pending 1/1/2022	114	
New Cases Filed in 2022	121	
Cases Available for Processing	235	
Processed By:		
Contested Before a Judge	0	
Contested Before a Non-Judicial Officer	3	2.6%
Uncontested	95	83.3%
Administrative Review/Purge	0	
Other	16	14.0%
Cases Processed	114	100.0%
Cases Pending 12/31/2022	121	



Note: Clearance Rate = Cases Processed / New Cases Filed





 Average of 6th Class Counties Excluding Greene

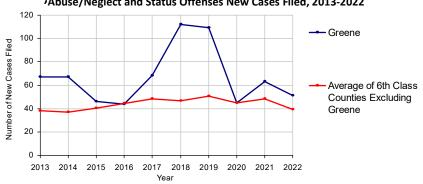
2022 Population estimate: 34,663 Class of County: 6th No. of Common Pleas Court Judgeships: 2



2022 Juvenile Dependency - Petitions Pending Adjudication

	Abuse/ Neglect	Status Offenses	Total
Cases Pending 1/1/2022	3	2	5
New Petitions Filed in 2022	44	7	51
Other	35	0	35
Total Petitions Available for Processing	82	9	91
Processed by:			
Adjudicated Dependent			
Judge	11	0	11
Juvenile Court Hearing Officer	55	6	61
Adjudicated NOT Dependent			
Judge	0	0	0
Juvenile Court Hearing Officer	1	0	1
Withdrawn/Dismissed/Transferred	0	0	0
Other	11	3	14
Total Petitions Processed	78	9	87
Cases Pending 12/31/2022	4	0	4

Data provided by CPCMS



Abuse/Neglect and Status Offenses New Cases Filed, 2013-2022

2022 Population estimate: 34,663 Class of County: 6th No. of Common Pleas Court Judgeships: 2



2022 Juvenile Dependency - Adjudicated Dependent Inventory

	Abuse/ Neglect		Status Offenses	5	Total	
Cases Pending 1/1/2022	80		1		81	
New Adjudicated Dependent Cases	66		6		72	
Other	0		0		0	
Total Adjudicated Dependent Cases	146		7		153	
Court Supervision Terminated:						
Family Reunification	37	51.4%	1	50.0%	38	51.4%
Adoption	9	12.5%	0		9	12.2%
Placement with a Relative/Guardian	9	12.5%	1	50.0%	10	13.5%
Aged Out	2	2.8%	0		2	2.7%
Other Permanency Outcomes*	0		0		0	
Other**	15	20.8%	0		15	20.3%
Total Adjudicated Dependent Cases Terminated	72	100.0%	2	100.0%	74	100.0%
Cases Pending 12/31/2022	74		5		79	

Data provided by CPCMS

* Other Permanency Outcomes include: adjudicated delinquent, death due to natural causes, emancipation, permanent living arrangement, and parent has come forward.

** Other includes cases where court supervision is terminated due to transfer out of jurisdiction, withdrawal and administrative closure.

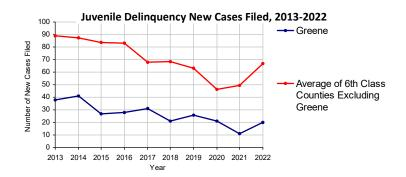
2022 Population estimate: 34,663 Class of County: 6th No. of Common Pleas Court Judgeships: 2




2022 Juvenile Delinquency - Cases Pending Disposition

Begin Pending	6
New Cases	20
Consent Decree Revoked	0
Informal Adjustment Program Revoked	0
Alternative Program Revoked	0
Warrant Returned	1
Other	4
Total Cases Available for Disposition	31
Warrant Issued	1
Disposed by:	
Adjudicated Delinquent by a Judge	2
Adjudicated Delinquent by a Juvenile	1
Court Hearing Officer Consent Decree Entered	2
	2 2
Informal Adjustment Program Entered	2
Warned and Counseled (Pre-Petition)	0
Dismissed/Withdrawn/Transferred	4
Transferred to Criminal Court	0
Other	5
Total Cases Disposed	16
End Pending	14

Data provided by CPCMS



2022 Population: 34,663 Class of County: 6th No. of Common Pleas Judgeships: 2



2022 Delinquency - New Cases by Offense Type

Case Type	Felony	Misdemeanor	Summary	Total	
Person	2	6	0	8	40.0%
Property	1	7	0	8	40.0%
Drug	0	1	0	1	5.0%
Weapon	0	0	0	0	0.0%
Public Order	1	1	1	3	15.0%
Motor Vehicle - DWI/DUI	0	0	0	0	0.0%
Motor Vehicle - Other	0	0	0	0	0.0%
Other	0	0	0	0	0.0%
Total	4	15	1	20	100.0%
	20.0%	75.0%	5.0%	100.0%	

Data provided by CPCMS

Delinquency New Cases b	by Offense Type, 2017-2022 % Change from 2017 to 2022
Person	-52.9%
Property	166.7%
Drug	-85.7%
Weapon	400.0%
Public Order	50.0%
Motor Vehicle - DWI/DUI	
Motor Vehicle - Other	
Other	
	2017 2018 2019 2020 2021 2022 2022

2022 Population estimate: 34,663 Class of County: 6th No. of Common Pleas Court Judgeships: 2



2022 Juvenile Delinquency - Formal Dispositions

Begin Pending	7
Adjudicated Delinquent by a Judge	2
Adjudicated Delinquent by a Juvenile Court Hearing Officer	1
Warrant Returned	0
Other	1
Total Adjudicated Delinquent Cases	11
Warrant Issued	0
Court Supervision Terminated:	
Conditions Satisfied	0
Compelling Reasons	0
Reached Age 21	0
Transferred to Another Juvenile Court	0
Other	6
Total Adjudicated Delinquent Cases Terminated	6
End Pending	5

(R) - Revised Data provided by CPCMS

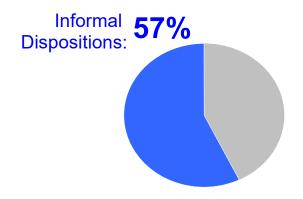
2022 Population estimate: 34,663 Class of County: 6th No. of Common Pleas Court Judgeships: 2



2022 Juvenile Delinquency - Informal Dispositions

Pending Consent Decrees	3
Pending Informal Adjustments	3
New Consent Decrees	3 2 2 0
New Informal Adjustments	2
Warrant Returned	0
Other	1
Cases Informally Disposed	11
Warrant Issued	0
Terminated by:	
Consent Decree Completed	0
Informal Adjustment Completed	0
Consent Decree Revoked	0
Informal Adjustment Program Revoked	0
Other	8
Total Informally Disposed Cases Terminated	8
End Pending	3

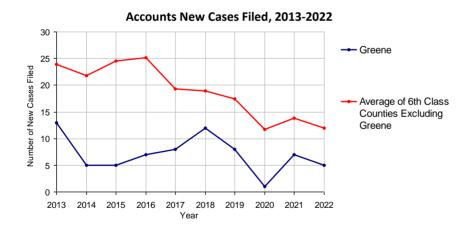
(R) - Revised Data provided by CPCMS



Delinquency Cases are disposed either formally, at a proceeding held before a judge or hearing officer, or informally without a proceeding. Informal dispositions include informal adjustments supervised by a juvenile probation officer; consent decrees agreed upon with the District Attorney after a petition is filed; or other prepetition process by the juvenile probation department.

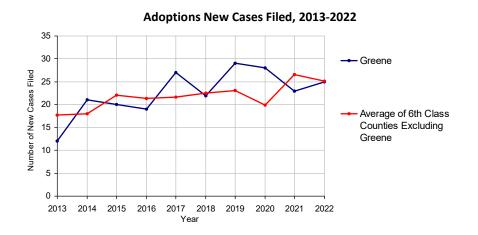


2022 Accounts	No. of Cases	
Cases Pending 1/1/2022	2	
New Cases Filed in 2022	5	
Cases Available for Processing	7	
Processed By:		
Contested before a Judge	0	
Contested before a Non-Judicial Officer	0	
Uncontested	6	100.0%
Other	0	
Cases Processed	6	100.0%
Cases Pending 12/31/2022	1	



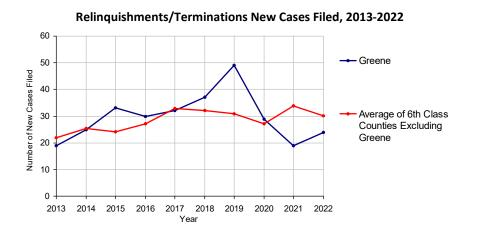


2022 Adoptions		No. of Cases	
Cases Pending 1/1/2022		0	
New Cases Filed in 2022		25	
Cases Available for Processing		25	
Processed By:			
Contested before a Judge	Granted	3	13.0%
	Denied	0	
Uncontested	Granted	20	87.0%
	Denied	0	
Other		0	
Cases Processed		23	100.0%
Cases Pending 12/31/2022		2	



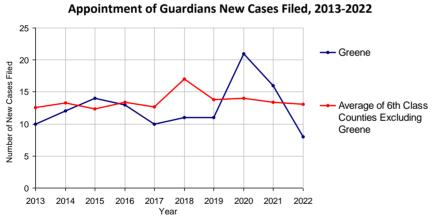


2022 Relinquishments/Terminations	No. of Cases	
Cases Pending 1/1/2022	18	
New Cases Filed in 2022	24	
Cases Available for Processing	42	
Processed By:		
Contested before a Judge	1	3.3%
Uncontested	28	93.3%
Other	1	3.3%
Cases Processed	30	100.0%
Cases Pending 12/31/2022	12	





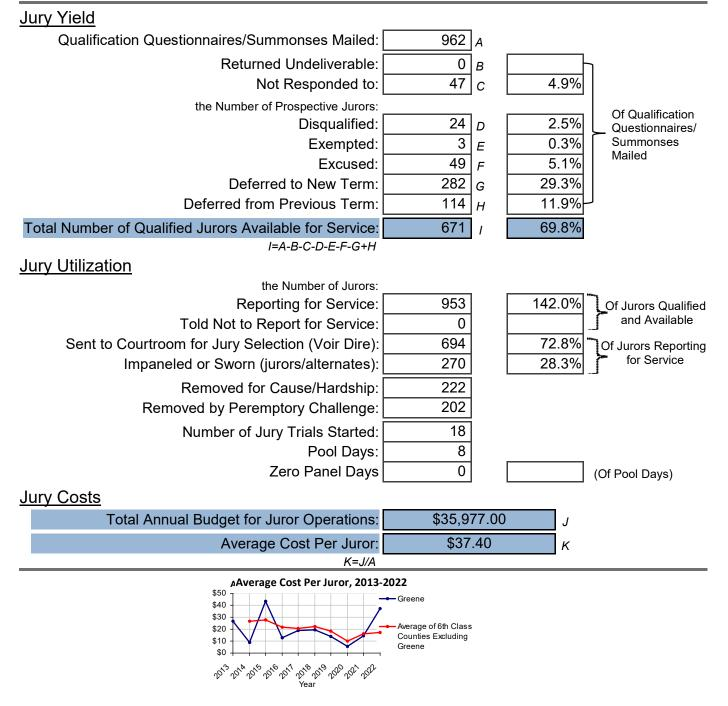
2022 Appointment of Guardians	No. of Cases	
Cases Pending 1/1/2022	4	
New Cases Filed in 2022	8	
Cases Available for Processing	12	
Processed By:		
Contested before a Judge	0	
Uncontested	6	60.0%
Other	4	40.0%
Cases Processed	10	100.0%
Cases Pending 12/31/2022	2	



2022 Population estimate: 34,663 Class of County: 6th No. of Common Pleas Court Judgeships: 2



2022 Jury Yield and Utilization



DEPARTMENT OF RESEARCH & STATISTICS

KIM NIEVES, PH.D. DIRECTOR

ANDREW GINDER, MPA ASSISTANT DIRECTOR

YAN LIU, M.S. SENIOR STATISTICAL ANALYST

SASANKA ADIKARI, PH.D DATA SCIENTIST

AMANDA PEREIRA RESEARCH ASSISTANT