2022 Huntingdon Court of Common Pleas Caseload Statistics for County





We are pleased to provide you with a copy of the 2022 County Caseload Display pages. They can also be viewed on the AOPC webpage at www.pacourts.us in the *News & Statistics* section under *Research & Statistics*.

Should you have any questions or comments, please do not hesitate to contact me at 717.231.3300.

Sincerely,

Sasanka Adikari, Ph.D.

Data Scientist

Department of Research and Statistics

Table of Contents

CPCMS Criminal	. Page 1
CPCMS Criminal - New Cases by Case Type	Page 2
Civil	. Page 3
Civil - Docketed Cases Listed by Case Type	. Page 4
Protection From Abuse	. Page 5
Spousal & Child Support and Paternity	. Page 6
Custody/Partial Custody/Visitation	. Page 7
Divorce	. Page 8
Juvenile Dependency - Active Dependent Inventory	Page 9
Juvenile Dependency - Adjudicated Dependent Inventory	. Page 10
Juvenile Delinquency - Cases Pending Disposition	. Page 11
Juvenile Delinquency - New Cases by Case Type	. Page 12
Juvenile Delinquency - Formal Dispositions	. Page 13
Juvenile Delinquency - Informal Dispositions	. Page 14
Accounts	. Page 15
Adoptions	. Page 16
Relinquishments/Terminations	. Page 17
Appointment of Guardians	. Page 18
Jury Yield and Utilization	. Page 19

2022 Population estimate: 43,281

Class of County: 6th

No. of Common Pleas Court Judgeships: 1

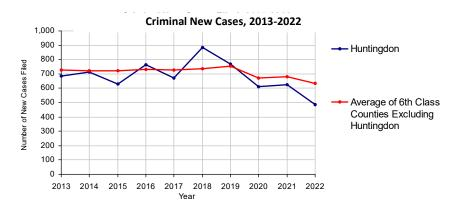


2022 Criminal	No. of Cases	
Cases Pending 1/1/2022	324	
New Cases Filed in 2022	484	
Reopened Cases	31	
Cases Available for Processing	839	
Processed by:		
Withdrawn/Dismissed	41	7.2%
Diversionary Disposition*	63	11.1%
Guilty Plea	437	76.7%
Non-Jury Trial	4	0.7%
Jury Trial	11	1.9%
Inactive	10	1.8%
Other	4	0.7%
Total Cases Processed	570	100.0%
Cases Pending 12/31/2022	269	
Cases Awaiting Sentencing	55	

Age of Pendii as of 12/31	•	es
0-60 Days	63	23.4%
61-120 Days	45	16.7%
121-180 Days	36	13.4%
181-240 Days	25	9.3%
241-300 Days	16	5.9%
301-360 Days	15	5.6%
Over 360 Days	69	25.7%
Total	269	100.0%

Data provided by CPCMS

^{*} Includes other diversionary programs such as Veterans Court.



2022 Population: 43,281 Class of County: 6th

No. of Common Pleas Judgeships: 1

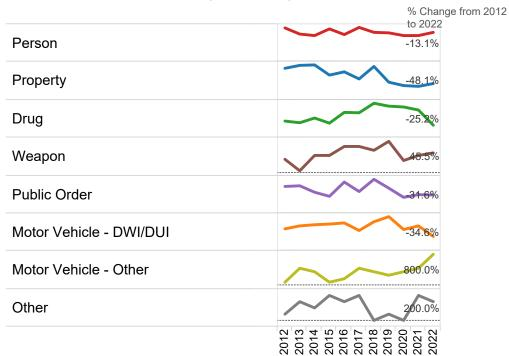


2022 Criminal - New Cases by Offense Type

Case Type	Felony	Misdemeanor	Summary	Total	
Person	60	59	0	119	24.6%
Property	56	50	1	107	22.1%
Drug	42	47	0	89	18.4%
Weapon	6	10	0	16	3.3%
Public Order	17	37	0	54	11.2%
Motor Vehicle - DWI/DUI	3	84	0	87	18.0%
Motor Vehicle - Other	1	8	0	9	1.9%
Other	3	0	0	3	0.6%
Total	188	295	1	484	100.0%
	38.8%	61.0%	0.2%	100.0%	

Data provided by CPCMS

Criminal New Cases by Offense Type, 2012-2022



Last Modified: August 21, 2023

Page 2

2022 Population estimate: 43,281

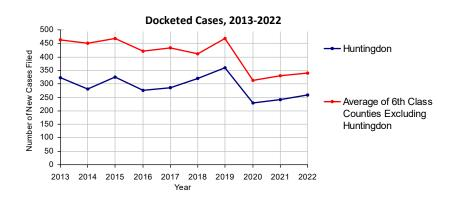
Class of County: 6th

No. of Common Pleas Court Judgeships: 1



2022 Civil	Civil Action	Other	Total			
Cases Pending 1/1/2022	243	208	451 ^(R))		
Docketed Cases	138	120	258			
Arbitration Appeals	0	0	0 -	A (D !!		
Transferred In	0	0	0	Age of Pendin	•	es
Returned to Active	0	0	0	as of 12/31		
Cases Available for Processing	381	328	709 -	(Civil Action	Only)	
_				0-6 months	65	24.2%
Processed By:				7-12 months	26	9.7%
Default Judgments	37	20	57	13-18 months	28	10.4%
Cases Decided by Arbitration Boar	d 0	0	0	19-24 months	29	10.8%
Dispositive Motions	0	0	0	25-30 months	24	8.9%
Settlements	0	0	0	31-36 months	16	5.9%
Moved to Inactive Status	0	0	0	37-42 months	22	8.2%
Transferred/Withdrawn	0	0	0	43-48 months	16	5.9%
Dismissed/Discontinued	63	11	74	49-54 months	13	4.8%
Administrative Purge	0	0	0	55-60 months	7	2.6%
Other	12	3	15	61-66 months	4	1.5%
Jury Trial	0	0	0	67-72 months	3	1.1%
Non-Jury Trial	0	0	0	Over 72 months	16	5.9%
Total Cases Processed	112	34	146	Total	269	100.0%
Cases Pending 12/31/2022	269	294	563			

(R) - Revised



2022 Population estimate: 43,281

Class of County: 6th

No. of Common Pleas Court Judgeships: 1



2022 Civil - Docketed Cases Listed by Case Type

TORT	20	7.8%	REAL PROPERTY	85	32.9%
(does not include mass tort)			Ejectment*	5	-
Intentional	0		Eminent Domain/Condemnation*	0	
Malicious Prosecution	0		Ground Rent	0	
Motor Vehicle	3		Landlord/Tenant Dispute	4	
Nuisance	0		Mortgage Foreclosure:	-	
Premise Liability	1		Residential*	42	
Product Liability	1		Commercial*	2	
Slander/Libel/Defamation	1		Partition of Real Property*	1	
Other	14		Quiet Title*	5	
MASS TORT	0		Other*	26	
Asbestos	0		CIVIL APPEALS	15	5.8%
Tobacco	0		- Administrative Agencies		
Toxic Tort - DES	0		Board of Assessment*	0	
Toxic Tort - Implant	0		Board of Elections*	0	
Toxic Waste	0		Dept. of Transportation*	3	
Other	0		Zoning Board*	0	
PROFESSIONAL LIABILITY			Statutory Appeal - Other*	0	
	1	0.4%	Other*	12	
Dental <mark>Legal</mark>	0		MISCELLANEOUS	24	9.3%
Medical Malpractice	0		Common Law/		9.5%
Other	1		Statutory Arbitration*	0	
Otilei	'		Declaratory Judgment*	7	
CONTRACT	113	43.8%	Mandamus*	1	
(does not include judgments)			Non-Domestic Relations	1	
Buyer Plaintiff	0		Restraining Order*	0	
Debt Collection: Credit Card	65		Quo Warranto*	0	
Debt Collection: Other	42		Replevin*	5	
Employment Dispute:Discrimination	0		Other*	11	
Employment Dispute: Other	1		Otilei	1.1	
Other	5		TOTAL DOCKETED CASES:	258	100.0%
Of the Docketed Cases:			TOTAL DUCKETED GAGES.	230	100.076
Pro Se Filings: 2 0.8%	Class /	Action Suits:	0 MDJ Appeals:	1	8 7.0%

*Civil Other

2022 Population estimate: 43,281

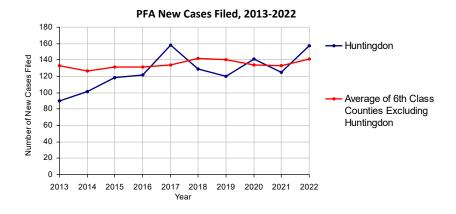
Class of County: 6th

No. of Common Pleas Court Judgeships: 1



2022 Protection From Abuse	No. of Petitions	5
Cases Pending 1/1/2022	5(1	₹)
New Cases Filed in 2022	157	
Of these, Petitions Requesting Temporary Orders: 157 (100.0%) Temporary Orders DENIED: 31 (19.7%), Temporary Orders GRANTED: 126 (80.3%)		
Cases Available for Processing	162	
Processed By:		
Temporary Order DENIED After Ex Parte Hearing and No Evidentiary Hearing Scheduled	2	1.6%
Temporary Order DISMISSED After Evidentiary Hearing and No Final Order Entered	37	29.6%
Final Order DENIED After Evidentiary Hearing Before a Judge or a Judicial Officer	4	3.2%
Final Order GRANTED After Evidentiary Hearing Before a Judge or a Judicial Officer	31	24.8%
Plaintiff Did Not Appear For Evidentiary Hearing	23	18.4%
Final Order by STIPULATION OR AGREEMENT Between the Parties	25	20.0%
Petition WITHDRAWN by Plaintiff	2	1.6%
TRANSFERRED to Another Jurisdiction	1	0.8%
Other	0	
Cases Processed	125	100.0%
Cases Pending 12/31/2022	37	

(R) - Revised



2022 Population estimate: 43,281

Class of County: 6th

No. of Common Pleas Court Judgeships: 1

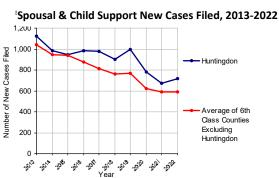


2022 Spousal & Child Support	No. of Petitions	3
Cases Pending 1/1/2022	158	
New Cases Filed in 2022	715	
Dockets Transferred In (+)	118	
Dockets Transferred Out (-)	8	
Cases Available for Processing	983	
Processed By:		
Judge	36	4.3%
Intake Officer	803	95.7%
Hearing Officer	0	
Other	0	
Cases Processed	839	100.0%
Cases Pending 12/31/2022	144	

Data provided by PACSES

2022 Paternity	No. of Cases	
Acknowledgements Filed:		
Non-Domestic Relations Section	73	94.8%
During Conference	0	
Non-Stipulated (post genetic test)	1	1.3%
Pre-Trial Conference	3	3.9%
Total	77	100.0%
Established:		
Stipulated by Genetic Tests	7	70.0%
Default - Father Failed to Appear	0	
Adjudication by Court Proceeding	0	
Out of State	3	30.0%
Total	10	100.0%
Cases Pending 12/31/2022	15	

Data provided by PACSES



DEFINITIONS:

ACKNOWLEDGEMENTS FILED:

NON-DOMESTIC RELATIONS SECTION: The voluntary Acknowledgement of Paternity by the alleged father. DURING CONFERENCE: The alleged father signed the Acknowledgement of Paternity-Waiver of Trial (PE-010) at the initial child support conference.

NON-STIPULATED (POST GENETIC TEST): The alleged father signed the Acknowledgement of Paternity-Waiver of Trial after genetic tests were conducted and resulted in the alleged father being determined to be the biological father. PRE-TRIAL CONFERENCE: The alleged father signed the Acknowledgement of Paternity-Waiver of Trial at the pre-trial conference.

ESTABLISHED:

STIPULATED BY GENETIC TESTS: The alleged father requested genetic tests and signed a stipulation that if the test results had a 99% or higher probability of paternity then the alleged father would be stipulated as the biological father of the child.

DEFAULT - FATHER FAILED TO APPEAR: The alleged father failed to appear after being served for either a support conference, hearing, or genetic test and a default paternity order was entered by the court.

ADJUDICATION BY COURT PROCEEDING: The alleged father was determined to be the biological father of the child through a court proceeding.

OUT OF STATE: Paternity was established in another state, "Out of state only".

2022 Population Estimate: 43,281

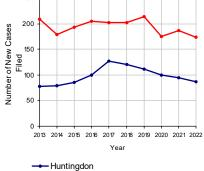
Class of County: 6th

No. of Common Pleas Court Judgeships: 1

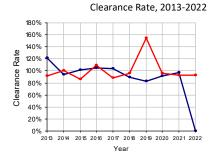


2022 Custody/Partial Custody/Visitation	No. of Petitions	
Cases Pending 1/1/2022	136	
New Cases Filed in 2022	87	
Cases Available for Processing	223	
Processed By:		
Judge	0	
Non-Judicial Officer	0	
Administrative Review/Purge	0	
Other	0	
Cases Processed	0	
Cases Pending 12/31/2022	223	

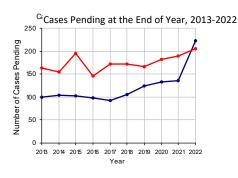




 Average of 6th Class Counties Excluding Huntingdon



Note: Clearance Rate = Cases Processed / New Cases Filed



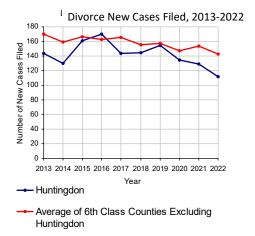
2022 Population estimate: 43,281

Class of County: 6th

No. of Common Pleas Court Judgeships: 1

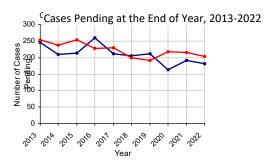


2022 Divorce	No. of Petitions	
Cases Pending 1/1/2022	192	
New Cases Filed in 2022	112	
Cases Available for Processing	304	
Processed By:		
Contested Before a Judge	39	32.0%
Contested Before a Non-Judicial Officer	0	
Uncontested	83	68.0%
Administrative Review/Purge	0	
Other	0	
Cases Processed	122	100.0%
Cases Pending 12/31/2022	182	





Note: Clearance Rate = Cases Processed / New Cases Filed



2022 Population estimate: 43,281

Class of County: 6th

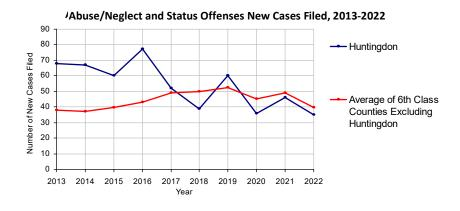
No. of Common Pleas Court Judgeships: 1



2022 Juvenile Dependency - Petitions Pending Adjudication

	Abuse/ Neglect	Status Offenses	Total
Cases Pending 1/1/2022	4	0	4
New Petitions Filed in 2022	30	5	35
Other	6	0	6
Total Petitions Available for Processing	40	5	45
Processed by:			
Adjudicated Dependent			
Judge	28	5	33
Juvenile Court Hearing Officer	0	0	0
Adjudicated NOT Dependent			
Judge	0	0	0
Juvenile Court Hearing Officer	0	0	0
Withdrawn/Dismissed/Transferred	0	0	0
Other	6	0	6
Total Petitions Processed	34	5	39
Cases Pending 12/31/2022	6	0	6

Data provided by CPCMS



Last Modified: August 30, 2023 Page 9

2022 Population estimate: 43,281

Class of County: 6th

No. of Common Pleas Court Judgeships: 1



2022 Juvenile Dependency - Adjudicated Dependent Inventory

	Abuse/ Neglect		Status Offenses	;	Total	
Cases Pending 1/1/2022	59		2		61	
New Adjudicated Dependent Cases	28		5		33	
Other	2		0		2	
Total Adjudicated Dependent Cases	89		7		96	
Court Supervision Terminated:						
Family Reunification	13	39.4%	4	100.0%	17	45.9%
Adoption	3	9.1%	0		3	8.1%
Placement with a Relative/Guardian	11	33.3%	0		11	29.7%
Aged Out	2	6.1%	0		2	5.4%
Other Permanency Outcomes*	3	9.1%	0		3	8.1%
Other**	1	3.0%	0		1	2.7%
Total Adjudicated Dependent Cases Terminated	33	100.0%	4	100.0%	37	100.0%
Cases Pending 12/31/2022	56		3		59	

Data provided by CPCMS

Last Modified: August 30, 2023 Page 10

^{*} Other Permanency Outcomes include: adjudicated delinquent, death due to natural causes, emancipation, permanent living arrangement, and parent has come forward.

^{**} Other includes cases where court supervision is terminated due to transfer out of jurisdiction, withdrawal and administrative closure.

2022 Population estimate: 43,281

Class of County: 6th

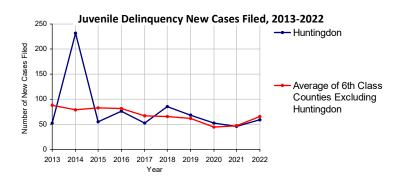
No. of Common Pleas Court Judgeships: 1



2022 Juvenile Delinquency - Cases Pending Disposition

Begin Pending	4
New Cases	59
Consent Decree Revoked	3
Informal Adjustment Program Revoked	0
Alternative Program Revoked	0
Warrant Returned	4
Other	5
Total Cases Available for Disposition	75
Warrant Issued	4
Disposed by:	
Adjudicated Delinquent by a Judge	17
Adjudicated Delinquent by a Juvenile	0
Court Hearing Officer	47
Consent Decree Entered	17
Informal Adjustment Program Entered	0
Warned and Counseled (Pre-Petition)	0
Dismissed/Withdrawn/Transferred	20
Transferred to Criminal Court	1
Other	1
Total Cases Disposed	56
End Pending	15
D /	

Data provided by CPCMS



2022 Population: 43,281 Class of County: 6th

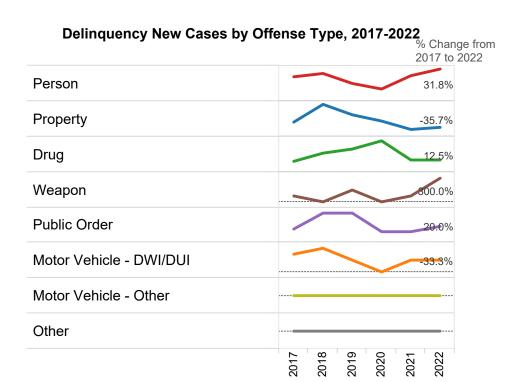
No. of Common Pleas Judgeships: 1



2022 Delinquency - New Cases by Offense Type

Case Type	Felony	Misdemeanor	Summary	Total	
Person	16	13	0	29	49.2%
Property	4	5	0	9	15.3%
Drug	0	9	0	9	15.3%
Weapon	0	4	0	4	6.8%
Public Order	2	4	0	6	10.2%
Motor Vehicle - DWI/DUI	0	2	0	2	3.4%
Motor Vehicle - Other	0	0	0	0	0.0%
Other	0	0	0	0	0.0%
Total	22	37	0	59	100.0%
	37.3%	62.7%	0.0%	100.0%	

Data provided by CPCMS



Last Modified: August 21, 2023

Page 12

2022 Population estimate: 43,281

Class of County: 6th

No. of Common Pleas Court Judgeships: 1



2022 Juvenile Delinquency - Formal Dispositions

Begin Pending	94
Adjudicated Delinquent by a Judge	17
Adjudicated Delinquent by a Juvenile	0
Court Hearing Officer	0
Warrant Returned	0
Other	2
Total Adjudicated Delinquent Cases	113
Warrant Issued	2
Court Supervision Terminated:	
Conditions Satisfied	15
Compelling Reasons	7
Reached Age 21	5
Transferred to Another Juvenile Court	0
Other	4
Total Adjudicated Delinquent Cases	
Terminated	31
End Pending	80
(D) D : I	

(R) - Revised

Data provided by CPCMS

2022 Population estimate: 43,281

Class of County: 6th

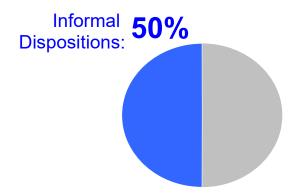
No. of Common Pleas Court Judgeships: 1



2022 Juvenile Delinquency - Informal Dispositions

	•
Pending Consent Decrees	24
Pending Informal Adjustments	0
New Consent Decrees	17
New Informal Adjustments	0
Warrant Returned	0
Other	0
Cases Informally Disposed	41
Warrant Issued	0
Terminated by:	
Consent Decree Completed	15
Informal Adjustment Completed	0
Consent Decree Revoked	3
Informal Adjustment Program Revoked	0
Other	1
Total Informally Disposed Cases Terminated	19
End Pending	22
(D) Desired	

(R) - Revised Data provided by CPCMS



Delinquency Cases are disposed either formally, at a proceeding held before a judge or hearing officer, or informally without a proceeding. Informal dispositions include informal adjustments supervised by a juvenile probation officer; consent decrees agreed upon with the District Attorney after a petition is filed; or other prepetition process by the juvenile probation department.

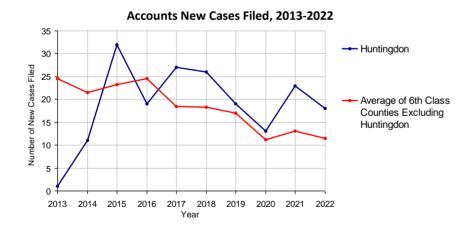
2022 Population estimate: 43,281

Class of County: 6th

No. of Common Pleas Court Judgeships: 1



2022 Accounts	No. of Cases	
Cases Pending 1/1/2022	1	
New Cases Filed in 2022	18	
Cases Available for Processing	19	
Processed By:		
Contested before a Judge	0	
Contested before a Non-Judicial Officer	0	
Uncontested	16	100.0%
Other	0	
Cases Processed	16	100.0%
Cases Pending 12/31/2022	3	



2022 Population estimate: 43,281

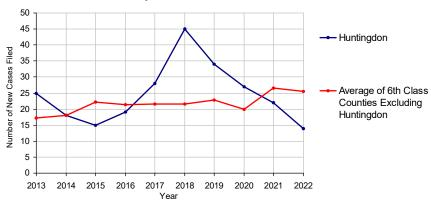
Class of County: 6th

No. of Common Pleas Court Judgeships: 1



2022 Adoptions		No. of Cases	
Cases Pending 1/1/2022		1	
New Cases Filed in 2022		14	
Cases Available for Processing		15	
Processed By:			
Contested before a Judge	Granted	0	
	Denied	0	
Uncontested	Granted	13	100.0%
	Denied	0	
Other		0	
Cases Processed		13	100.0%
Cases Pending 12/31/2022		2	

Adoptions New Cases Filed, 2013-2022



2022 Population estimate: 43,281

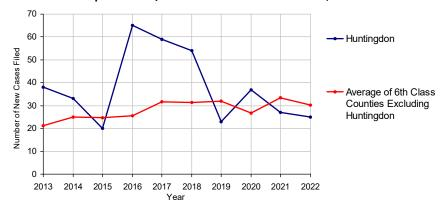
Class of County: 6th

No. of Common Pleas Court Judgeships: 1



2022 Relinquishments/Terminations	No. of Cases	
Cases Pending 1/1/2022	6	
New Cases Filed in 2022	25	
Cases Available for Processing	31	
Processed By:		
Contested before a Judge	2	11.8%
Uncontested	15	88.2%
Other	0	
Cases Processed	17	100.0%
Cases Pending 12/31/2022	14	

Relinquishments/Terminations New Cases Filed, 2013-2022



2022 Population estimate: 43,281

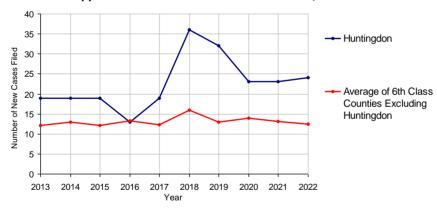
Class of County: 6th

No. of Common Pleas Court Judgeships: 1



2022 Appointment of Guardians	No. of Cases	
Cases Pending 1/1/2022	4	
New Cases Filed in 2022	24	
Cases Available for Processing	28	
Processed By:		
Contested before a Judge	1	4.0%
Uncontested	22	88.0%
Other	2	8.0%
Cases Processed	25	100.0%
Cases Pending 12/31/2022	3	

Appointment of Guardians New Cases Filed, 2013-2022



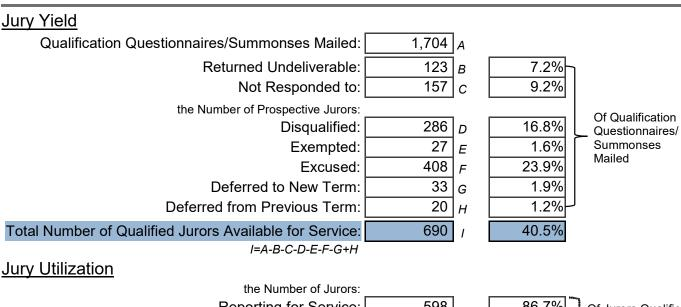
2022 Population estimate: 43,281

Class of County: 6th

No. of Common Pleas Court Judgeships: 1



2022 Jury Yield and Utilization



Reporting for Service: 598 Told Not to Report for Service: 49 Sent to Courtroom for Jury Selection (Voir Dire): 783 Impaneled or Sworn (jurors/alternates): 238 Removed for Cause/Hardship: 115 429 Removed by Peremptory Challenge:

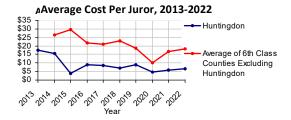
12 Number of Jury Trials Started: Pool Days: 7 0 Zero Panel Days

86.7%	Of Jurors Qualified
7.1%	and Available
130.9%	Of Jurors Reporting
39.8%	for Service

(Of Pool Days)

Jury Costs

Total Annual Budget for Juror Operations: \$11,055.00 Average Cost Per Juror: \$6.49 Κ K=J/A



Page 19 Last Modified: October 9, 2023

DEPARTMENT OF RESEARCH & STATISTICS

KIM NIEVES, PH.D.
DIRECTOR

ANDREW GINDER, MPA
ASSISTANT DIRECTOR

YAN LIU, M.S.
SENIOR STATISTICAL ANALYST

SASANKA ADIKARI, PH.D DATA SCIENTIST

AMANDA PEREIRA RESEARCH ASSISTANT