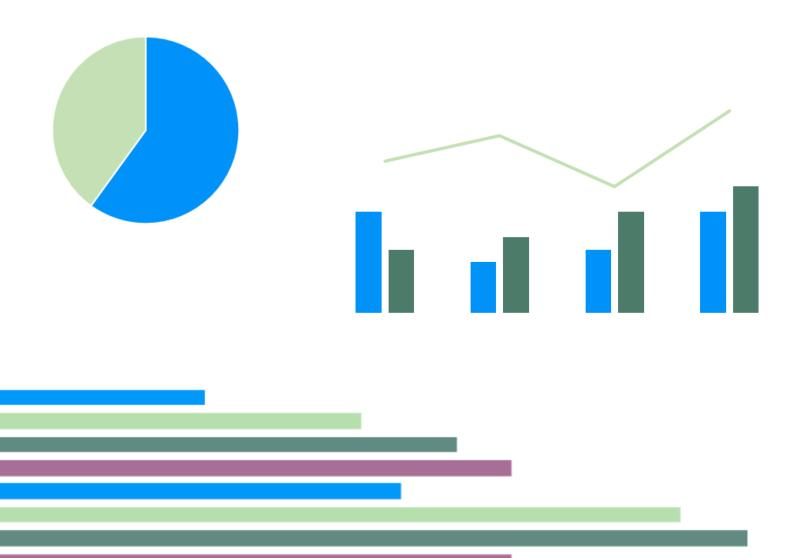
2022 Indiana Court of Common Pleas Caseload Statistics for County





We are pleased to provide you with a copy of the 2022 County Caseload Display pages. They can also be viewed on the AOPC webpage at www.pacourts.us in the *News & Statistics* section under *Research & Statistics*.

Should you have any questions or comments, please do not hesitate to contact me at 717.231.3300.

Sincerely,

Sasanka Adikari, Ph.D.

Data Scientist

Department of Research and Statistics

Table of Contents

CPCMS Criminal	Page 1
CPCMS Criminal - New Cases by Case Type	Page 2
Civil	Page 3
Civil - Docketed Cases Listed by Case Type	Page 4
Protection From Abuse	Page 5
Spousal & Child Support and Paternity	Page 6
Custody/Partial Custody/Visitation	Page 7
Divorce	Page 8
Juvenile Dependency - Active Dependent Inventory	Page 9
Juvenile Dependency - Adjudicated Dependent Inventory	Page 10
Juvenile Delinquency - Cases Pending Disposition	Page 11
Juvenile Delinquency - New Cases by Case Type	Page 12
Juvenile Delinquency - Formal Dispositions	Page 13
Juvenile Delinquency - Informal Dispositions	Page 14
Accounts	Page 15
Adoptions	Page 16
Relinquishments/Terminations	Page 17
Appointment of Guardians	Page 18
Jury Yield and Utilization	Page 19
Problem Solving Courts	Pages 20-2

2022 Population estimate: 82,957

Class of County: 6th

No. of Common Pleas Court Judgeships: 3

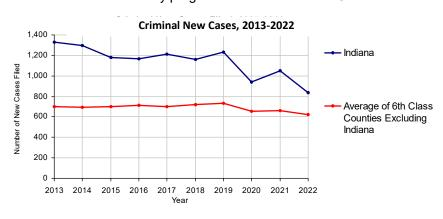


2022 Criminal	No. of Cases	
Cases Pending 1/1/2022	466	
New Cases Filed in 2022	838	
Reopened Cases	156	
Cases Available for Processing	1,460	
Processed by:		
Withdrawn/Dismissed	99	10.0%
Diversionary Disposition*	189	19.1%
Guilty Plea	622	63.0%
Non-Jury Trial	2	0.2%
Jury Trial	4	0.4%
Inactive	71	7.2%
Other	1	0.1%
Total Cases Processed	988	100.0%
Cases Pending 12/31/2022	472	
Cases Awaiting Sentencing	108	

Age of Pend as of 12/3	•	es
0.00 Davis	400	07.50/
0-60 Days	130	27.5%
61-120 Days	146	30.9%
121-180 Days	63	13.3%
181-240 Days	36	7.6%
241-300 Days	15	3.2%
301-360 Days	22	4.7%
Over 360 Days	60	12.7%
Total	472	100.0%

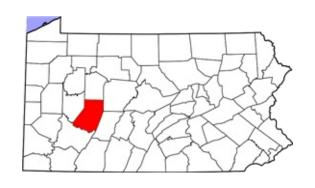
Data provided by CPCMS

^{*} Includes other diversionary programs such as Veterans Court.



2022 Population: 82,957 Class of County: 6th

No. of Common Pleas Judgeships: 3

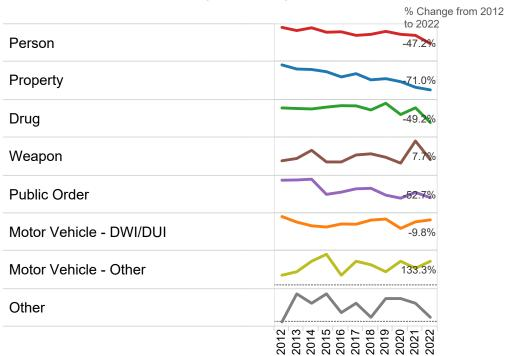


2022 Criminal - New Cases by Offense Type

Case Type	Felony	Misdemeanor	Summary	Total	
Person	28	58	0	86	10.3%
Property	56	73	0	129	15.4%
Drug	60	72	0	132	15.8%
Weapon	7	7	0	14	1.7%
Public Order	17	45	0	62	7.4%
Motor Vehicle - DWI/DUI	30	377	0	407	48.6%
Motor Vehicle - Other	3	4	0	7	0.8%
Other	1	0	0	1	0.1%
Total	202	636	0	838	100.0%
	24.1%	75.9%	0.0%	100.0%	

Data provided by CPCMS

Criminal New Cases by Offense Type, 2012-2022



Last Modified: August 21, 2023

Page 2

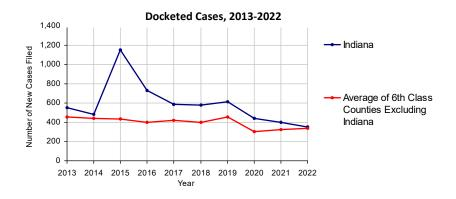
2022 Population estimate: 82,957

Class of County: 6th

No. of Common Pleas Court Judgeships: 3



2022 Civil	Civil Action	Other	Total			
Cases Pending 1/1/2022	545	218	763			
Docketed Cases	218	134	352			
Arbitration Appeals	0	0	0	A (D !!		
Transferred In	10	15	25	Age of Pendin	•	es
Returned to Active	0	0	0	as of 12/31		
Cases Available for Processing	773	367	1,140	(Civil Action	Only)	
_	_		,	0-6 months	105	18.8%
Processed By:				7-12 months	59	10.6%
Default Judgments	55	35	90	13-18 months	68	12.2%
Cases Decided by Arbitration Boar	d 4	2	6	19-24 months	63	11.3%
Dispositive Motions	1	1	2	25-30 months	44	7.9%
Settlements	52	26	78	31-36 months	40	7.2%
Moved to Inactive Status	0	0	0	37-42 months	46	8.2%
Transferred/Withdrawn	3	1	4	43-48 months	46	8.2%
Dismissed/Discontinued	96	20	116	49-54 months	25	4.5%
Administrative Purge	0	0	0	55-60 months	26	4.7%
Other	2	1	3	61-66 months	7	1.3%
Jury Trial	0	0	0	67-72 months	4	0.7%
Non-Jury Trial	2	4	6	Over 72 months	25	4.5%
Total Cases Processed	215	90	305	Total	558	100.0%
Cases Pending 12/31/2022	558	277	835			



2022 Population estimate: 82,957

Class of County: 6th

No. of Common Pleas Court Judgeships: 3



2022 Civil - Docketed Cases Listed by Case Type

TORT	30	8.5%	REAL PROPERTY	85	24.1%
(does not include mass tort)			Ejectment*	9	-
Intentional	0		Eminent Domain/Condemnation*	0	
Malicious Prosecution	0		Ground Rent	0	
Motor Vehicle	17		Landlord/Tenant Dispute	2	
Nuisance	0		Mortgage Foreclosure:	_	
Premise Liability	9		Residential*	56	
Product Liability	0		Commercial*	0	
Slander/Libel/Defamation	0		Partition of Real Property*	0	
Other	4		Quiet Title*	10	
MASS TORT	0		Other*	8	
Asbestos	0		CIVIL APPEALS	34	9.7%
Tobacco	0		- Administrative Agencies		
Toxic Tort - DES	0		Board of Assessment*	13	
Toxic Tort - Implant	0		Board of Elections*	0	
Toxic Waste	0		Dept. of Transportation*	20	
Other	0		Zoning Board*	0	
PROFESSIONAL LIABILITY	•	4 70/	Statutory Appeal - Other*	0	
Dental	6	1.7%	Other*	1	
Legal	0		MISCELLANEOUS	17	4.8%
Medical Malpractice	5		Common Law/		4.070
Other	1		Statutory Arbitration*	0	
	•		Declaratory Judgment*	4	
CONTRACT	180	51.1%	Mandamus*	0	
(does not include judgments)	•		Non-Domestic Relations		
Buyer Plaintiff	2		Restraining Order*	0	
Debt Collection: Credit Card	86		Quo Warranto*	0	
Debt Collection: Other	84		Replevin*	5	
Employment Dispute:Discrimination	0		Other*	8	
Employment Dispute: Other	2				
Other	6		TOTAL DOCKETED CASES:	352	100.0%
Of the Docketed Cases:					
Pro Se Filings: 19 5.4%	Class /	Action Suits:	0 MDJ Appeals:	2	21 6.0%

*Civil Other

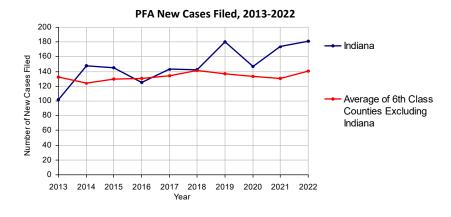
2022 Population estimate: 82,957

Class of County: 6th

No. of Common Pleas Court Judgeships: 3



2022 Protection From Abuse	No. of Petitions	.
Cases Pending 1/1/2022	8	
New Cases Filed in 2022	181	
Of these, Petitions Requesting Temporary Orders: 181 (100.0%) Temporary Orders DENIED: 4 (2.2%), Temporary Orders GRANTED: 177 (97.8%)		
Cases Available for Processing	189	
Processed By:		
Temporary Order DENIED After Ex Parte Hearing and No Evidentiary Hearing Scheduled	0	
Temporary Order DISMISSED After Evidentiary Hearing and No Final Order Entered	3	1.7%
Final Order DENIED After Evidentiary Hearing Before a Judge or a Judicial Officer	6	3.4%
Final Order GRANTED After Evidentiary Hearing Before a Judge or a Judicial Officer	26	14.9%
Plaintiff Did Not Appear For Evidentiary Hearing	14	8.0%
Final Order by STIPULATION OR AGREEMENT Between the Parties	44	25.3%
Petition WITHDRAWN by Plaintiff	81	46.6%
TRANSFERRED to Another Jurisdiction	0	
Other	0	
Cases Processed	174	100.0%
Cases Pending 12/31/2022	15	



2022 Population estimate: 82,957

Class of County: 6th

No. of Common Pleas Court Judgeships: 3

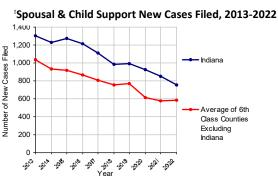


2022 Spousal & Child Support	No. of Petitions	3
Cases Pending 1/1/2022	175	
New Cases Filed in 2022	758	
Dockets Transferred In (+)	94	
Dockets Transferred Out (-)	21	
Cases Available for Processing	1,006	
Processed By:		
Judge	1	0.1%
Intake Officer	731	94.4%
Hearing Officer	42	5.4%
Other	0	
Cases Processed	774	100.0%
Cases Pending 12/31/2022	232	

Data provided by PACSES

2022 Paternity	No. of Cases	
Acknowledgements Filed:		
Non-Domestic Relations Section	25	80.6%
During Conference	6	19.4%
Non-Stipulated (post genetic test)	0	
Pre-Trial Conference	0	
Total	31	100.0%
Established:		
Stipulated by Genetic Tests	17	73.9%
Default - Father Failed to Appear	0	
Adjudication by Court Proceeding	0	
Out of State	6	26.1%
Total	23	100.0%
Cases Pending 12/31/2022	11	

Data provided by PACSES



DEFINITIONS:

ACKNOWLEDGEMENTS FILED:

NON-DOMESTIC RELATIONS SECTION: The voluntary Acknowledgement of Paternity by the alleged father. DURING CONFERENCE: The alleged father signed the Acknowledgement of Paternity-Waiver of Trial (PE-010) at the initial child support conference.

NON-STIPULATED (POST GENETIC TEST): The alleged father signed the Acknowledgement of Paternity-Waiver of Trial after genetic tests were conducted and resulted in the alleged father being determined to be the biological father. PRE-TRIAL CONFERENCE: The alleged father signed the Acknowledgement of Paternity-Waiver of Trial at the pre-trial conference.

ESTABLISHED:

STIPULATED BY GENETIC TESTS: The alleged father requested genetic tests and signed a stipulation that if the test results had a 99% or higher probability of paternity then the alleged father would be stipulated as the biological father of the child.

DEFAULT - FATHER FAILED TO APPEAR: The alleged father failed to appear after being served for either a support conference, hearing, or genetic test and a default paternity order was entered by the court.

ADJUDICATION BY COURT PROCEEDING: The alleged father was determined to be the biological father of the child through a court proceeding.

OUT OF STATE: Paternity was established in another state, "Out of state only".

NI a

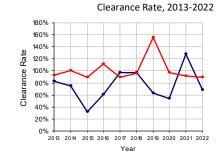
2022 Population Estimate: 82,957

Class of County: 6th

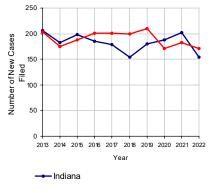
No. of Common Pleas Court Judgeships: 3



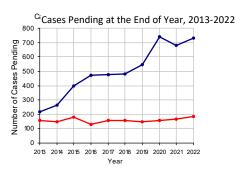
2022 Custody/Partial Custody/Visitation	No. of Petitions	
Cases Pending 1/1/2022	681	
New Cases Filed in 2022	154	
Cases Available for Processing	835	
Processed By:		
Judge	48	45.3%
Non-Judicial Officer	53	50.0%
Administrative Review/Purge	0	
Other	5	4.7%
Cases Processed	106	100.0%
Cases Pending 12/31/2022	729	



 $^{\rm C}$ Custody/Partial Custody/Visitation New Cases Filed, 2013-2022



 Average of 6th Class Counties Excluding Indiana Note: Clearance Rate = Cases Processed / New Cases Filed



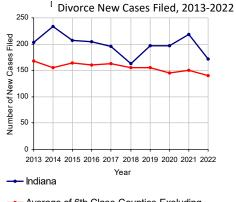
2022 Population estimate: 82,957

Class of County: 6th

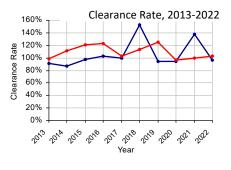
No. of Common Pleas Court Judgeships: 3



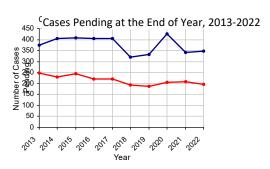
2022 Divorce	No. of Petitions	
Cases Pending 1/1/2022	342	
New Cases Filed in 2022	172	
Cases Available for Processing	514	
Processed By:		
Contested Before a Judge	0	
Contested Before a Non-Judicial Officer	0	
Uncontested	162	97.6%
Administrative Review/Purge	0	
Other	4	2.4%
Cases Processed	166	100.0%
Cases Pending 12/31/2022	348	



 Average of 6th Class Counties Excluding Indiana



Note: Clearance Rate = Cases Processed / New Cases Filed



2022 Population estimate: 82,957

Class of County: 6th

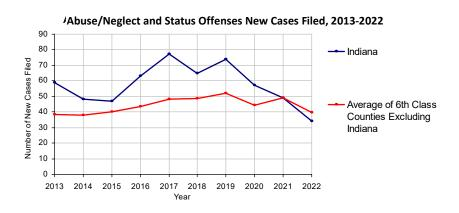
No. of Common Pleas Court Judgeships: 3



2022 Juvenile Dependency - Petitions Pending Adjudication

	Abuse/ Neglect	Status Offenses	Total
Cases Pending 1/1/2022	1	0	1
New Petitions Filed in 2022	31	3	34
Other	2	0	2
Total Petitions Available for Processing	34	3	37
Processed by:			
Adjudicated Dependent			
Judge	24	2	26
Juvenile Court Hearing Officer	0	0	0
Adjudicated NOT Dependent			
Judge	0	0	0
Juvenile Court Hearing Officer	0	0	0
Withdrawn/Dismissed/Transferred	4	1	5
Other	0	0	0
Total Petitions Processed	28	3	31
Cases Pending 12/31/2022	6	0	6

Data provided by CPCMS



Last Modified: August 30, 2023 Page 9

2022 Population estimate: 82,957

Class of County: 6th

No. of Common Pleas Court Judgeships: 3



2022 Juvenile Dependency - Adjudicated Dependent Inventory

	Abuse/ Neglect		Status Offenses	,	Total	
Cases Pending 1/1/2022	78		1		79	
New Adjudicated Dependent Cases	24		2		26	
Other	0		0		0	
Total Adjudicated Dependent Cases	102		3		105	
Court Supervision Terminated:						
Family Reunification	11	29.7%	1	100.0%	12	31.6%
Adoption	14	37.8%	0		14	36.8%
Placement with a Relative/Guardian	4	10.8%	0		4	10.5%
Aged Out	7	18.9%	0		7	18.4%
Other Permanency Outcomes*	1	2.7%	0		1	2.6%
Other**	0		0		0	
Total Adjudicated Dependent Cases Terminated	37	100.0%	1	100.0%	38	100.0%
Cases Pending 12/31/2022	65		2		67	

Data provided by CPCMS

Last Modified: August 30, 2023 Page 10

^{*} Other Permanency Outcomes include: adjudicated delinquent, death due to natural causes, emancipation, permanent living arrangement, and parent has come forward.

^{**} Other includes cases where court supervision is terminated due to transfer out of jurisdiction, withdrawal and administrative closure.

2022 Population estimate: 82,957

Class of County: 6th

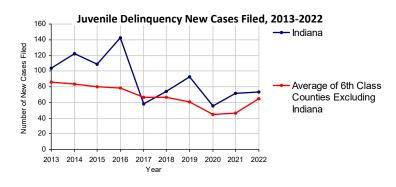
No. of Common Pleas Court Judgeships: 3



2022 Juvenile Delinquency - Cases Pending Disposition


Begin Pending	23
New Cases	73
Consent Decree Revoked	1
Informal Adjustment Program Revoked	0
Alternative Program Revoked	0
Warrant Returned	0
Other	8
Total Cases Available for Disposition	105
Warrant Issued	0
Disposed by:	
Adjudicated Delinquent by a Judge	21
Adjudicated Delinquent by a Juvenile	
Court Hearing Officer	0
Consent Decree Entered	30
Informal Adjustment Program Entered	16
Warned and Counseled (Pre-Petition)	0
Dismissed/Withdrawn/Transferred	18
Transferred to Criminal Court	0
Other	1
Total Cases Disposed	86
End Pending	19
D. () II ODOMO	

Data provided by CPCMS



2022 Population: 82,957 Class of County: 6th

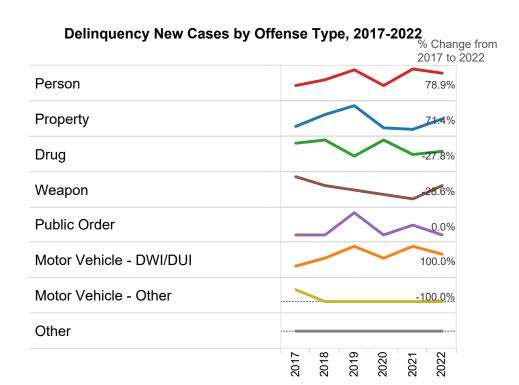
No. of Common Pleas Judgeships: 3



2022 Delinquency - New Cases by Offense Type

Case Type	Felony	Misdemeanor	Summary	Total	
Person	9	25	0	34	46.6%
Property	1	11	0	12	16.4%
Drug	1	12	0	13	17.8%
Weapon	2	3	0	5	6.8%
Public Order	0	3	0	3	4.1%
Motor Vehicle - DWI/DUI	0	6	0	6	8.2%
Motor Vehicle - Other	0	0	0	0	0.0%
Other	0	0	0	0	0.0%
Total	13	60	0	73	100.0%
	17.8%	82.2%	0.0%	100.0%	

Data provided by CPCMS



Last Modified: August 21, 2023

Page 12

2022 Population estimate: 82,957

Class of County: 6th

No. of Common Pleas Court Judgeships: 3



2022 Juvenile Delinquency - Formal Dispositions

Begin Pending	42
Adjudicated Delinquent by a Judge	21
Adjudicated Delinquent by a Juvenile Court Hearing Officer	0
Warrant Returned	0
Other	2
Total Adjudicated Delinquent Cases	65
Total Adjudicated Domiquent Succession	00
Warrant Issued	2
Court Supervision Terminated:	
Conditions Satisfied	16
Compelling Reasons	0
Reached Age 21	0
Transferred to Another Juvenile Court	0
Other	0
Total Adjudicated Delinquent Cases	
Terminated	16
End Pending	47
(D) D : 1	

(R) - Revised

Data provided by CPCMS

Page 13

2022 Population estimate: 82,957

Class of County: 6th

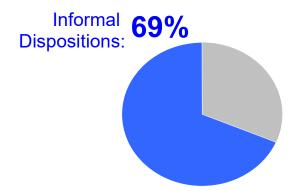
No. of Common Pleas Court Judgeships: 3



2022 Juvenile Delinquency - Informal Dispositions

	•
Pending Consent Decrees	13
Pending Informal Adjustments	6
New Consent Decrees	30
New Informal Adjustments	16
Warrant Returned	0
Other	0
Cases Informally Disposed	65
Warrant Issued	0
Terminated by:	
Consent Decree Completed	21
Informal Adjustment Completed	13
Consent Decree Revoked	1
Informal Adjustment Program Revoked	0
Other	1
Total Informally Disposed Cases Terminated	36
End Pending	29
(D) Desired	

(R) - Revised Data provided by CPCMS



Delinquency Cases are disposed either formally, at a proceeding held before a judge or hearing officer, or informally without a proceeding. Informal dispositions include informal adjustments supervised by a juvenile probation officer; consent decrees agreed upon with the District Attorney after a petition is filed; or other prepetition process by the juvenile probation department.

2022 Population estimate: 82,957

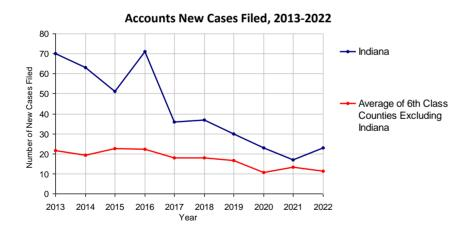
Class of County: 6th

No. of Common Pleas Court Judgeships: 3



2022 Accounts	No. of Cases	
Cases Pending 1/1/2022	18 ^(R))
New Cases Filed in 2022	23	
Cases Available for Processing	41	
Processed By:		
Contested before a Judge	0	
Contested before a Non-Judicial Officer	0	
Uncontested	22	100.0%
Other	0	
Cases Processed	22	100.0%
Cases Pending 12/31/2022	19	

(R) - Revised



2022 Population estimate: 82,957

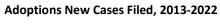
Class of County: 6th

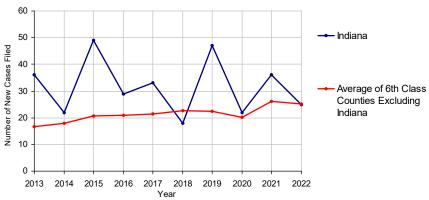
No. of Common Pleas Court Judgeships: 3



2022 Adoptions		No. of Cases	
Cases Pending 1/1/2022		18 ^(R))
New Cases Filed in 2022		25	
Cases Available for Processing		43	
Processed By:			
Contested before a Judge	Granted	0	
	Denied	0	
Uncontested	Granted	31	96.9%
	Denied	0	
Other		1	3.1%
Cases Processed		32	100.0%
Cases Pending 12/31/2022		11	

(R) - Revised





2022 Population estimate: 82,957

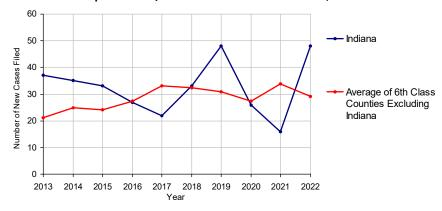
Class of County: 6th

No. of Common Pleas Court Judgeships: 3



2022 Relinquishments/Terminations	No. of Cases	
Cases Pending 1/1/2022	19	
New Cases Filed in 2022	48	
Cases Available for Processing	67	
Processed By:		
Contested before a Judge	0	
Uncontested	36	100.0%
Other	0	
Cases Processed	36	100.0%
Cases Pending 12/31/2022	31	

Relinquishments/Terminations New Cases Filed, 2013-2022



2022 Population estimate: 82,957

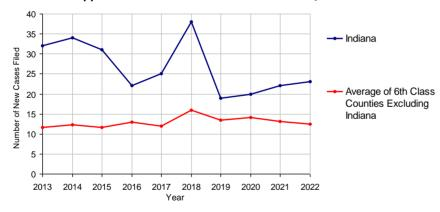
Class of County: 6th

No. of Common Pleas Court Judgeships: 3



2022 Appointment of Guardians	No. of Cases	
Cases Pending 1/1/2022	19	
New Cases Filed in 2022	23	
Cases Available for Processing	42	
Processed By:		
Contested before a Judge	0	
Uncontested	19	100.0%
Other	0	
Cases Processed	19	100.0%
Cases Pending 12/31/2022	23	

Appointment of Guardians New Cases Filed, 2013-2022



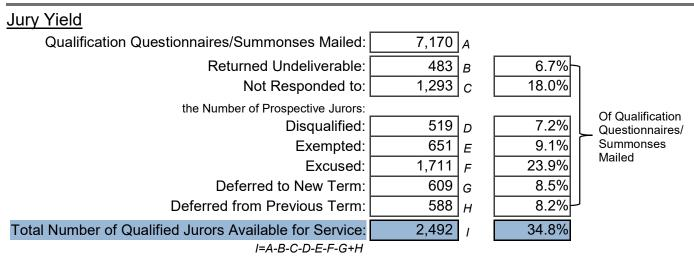
2022 Population estimate: 82,957

Class of County: 6th

No. of Common Pleas Court Judgeships: 3



2022 Jury Yield and Utilization



Jury Utilization

the Number of Jurors:

Reporting for Service:	669
Told Not to Report for Service:	1,405
Sent to Courtroom for Jury Selection (Voir Dire):	261
Impaneled or Sworn (jurors/alternates):	56
Removed for Cause/Hardship:	57
Removed by Peremptory Challenge:	54
Number of Jury Trials Started:	4

Number of Jury Trials Started:

Pool Days:

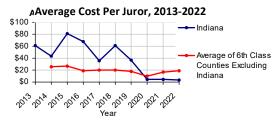
Pool Days: 18
Zero Panel Days 14

26.8%	
56.4%	and Available
39.0%	Of Jurors Reporting
8.4%	for Service

77.8% (Of Pool Days)

Jury Costs

Total Annual Budget for Juror Operations:	\$25,213.00	
Average Cost Per Juror:	\$3.52	Κ
K=J/A	-	

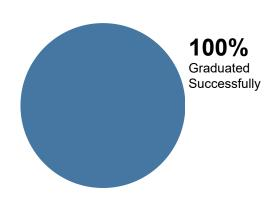


Last Modified: October 9, 2023 Page 19

2022 Problem Solving Courts

5 Discharges

Of All Court Participants Discharged:



17 Admissions

Adult Drug Court	15
Veterans Court	2

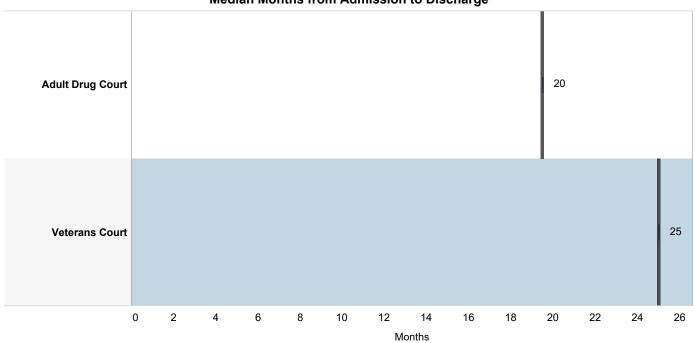
Discharge Reason

Total Discharges	Successfully Completed			
2 (100.0%)	2 (100.0%)	Adult Drug Court		
3 (100.0%)	3 (100.0%)	Veterans Court		

Last Modified: October 9, 2023

2022 Problem Solving Courts





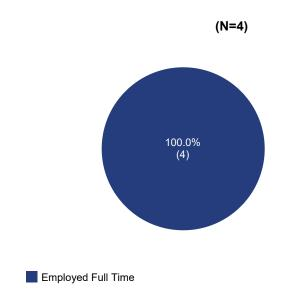
Among successful graduates, there was a 100% increase in employment.

Employed (N=5)

At Admission 40.0% (2)

At Discharge 80.0% (4)

100% of the employed successful graduates were employed full time:



Last Modified: October 9, 2023

DEPARTMENT OF RESEARCH & STATISTICS

KIM NIEVES, PH.D.
DIRECTOR

ANDREW GINDER, MPA
ASSISTANT DIRECTOR

YAN LIU, M.S.
SENIOR STATISTICAL ANALYST

SASANKA ADIKARI, PH.D DATA SCIENTIST

AMANDA PEREIRA RESEARCH ASSISTANT