2022 Lawrence Court of Common Pleas Caseload Statistics for County





We are pleased to provide you with a copy of the 2022 County Caseload Display pages. They can also be viewed on the AOPC webpage at www.pacourts.us in the *News & Statistics* section under *Research & Statistics*.

Should you have any questions or comments, please do not hesitate to contact me at 717.231.3300.

Sincerely,

Sasanka Adikari, Ph.D.

Data Scientist

Department of Research and Statistics

Table of Contents

CPCMS Criminal	Page 1
CPCMS Criminal - New Cases by Case Type	Page 2
Civil	Page 3
Civil - Docketed Cases Listed by Case Type	Page 4
Protection From Abuse	Page 5
Spousal & Child Support and Paternity	Page 6
Custody/Partial Custody/Visitation	Page 7
Divorce	Page 8
Juvenile Dependency - Active Dependent Inventory	Page 9
Juvenile Dependency - Adjudicated Dependent Inventory	Page 10
Juvenile Delinquency - Cases Pending Disposition	Page 11
Juvenile Delinquency - New Cases by Case Type	Page 12
Juvenile Delinquency - Formal Dispositions	Page 13
Juvenile Delinquency - Informal Dispositions	Page 14
Accounts	Page 15
Adoptions	Page 16
Relinquishments/Terminations	Page 17
Appointment of Guardians	Page 18
Jury Yield and Utilization	Page 19
Problem Solving Courts	Pages 20-2

2022 Population estimate: 84,849

Class of County: 5th

No. of Common Pleas Court Judgeships: 4

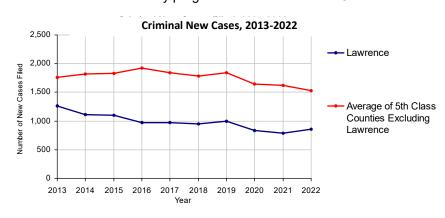


2022 Criminal	No. of Cases	
Cases Pending 1/1/2022	484	
New Cases Filed in 2022	862	
Reopened Cases	100	
Cases Available for Processing	1,446	
Processed by:		
Withdrawn/Dismissed	117	12.2%
Diversionary Disposition*	213	22.2%
Guilty Plea	551	57.3%
Non-Jury Trial	5	0.5%
Jury Trial	5	0.5%
Inactive	69	7.2%
Other	1	0.1%
Total Cases Processed	961	100.0%
Cases Pending 12/31/2022	485	
Cases Awaiting Sentencing	185	

Age of Pend as of 12/3	•	es
0-60 Days	125	25.8%
61-120 Days	120	24.7%
121-180 Days	81	16.7%
181-240 Days	46	9.5%
241-300 Days	35	7.2%
301-360 Days	13	2.7%
Over 360 Days	65	13.4%
Total	485	100.0%

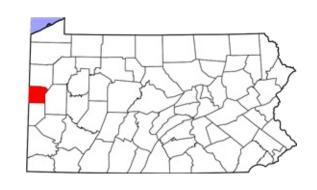
Data provided by CPCMS

^{*} Includes other diversionary programs such as Veterans Court.



2022 Population: 84,849 Class of County: 5th

No. of Common Pleas Judgeships: 4

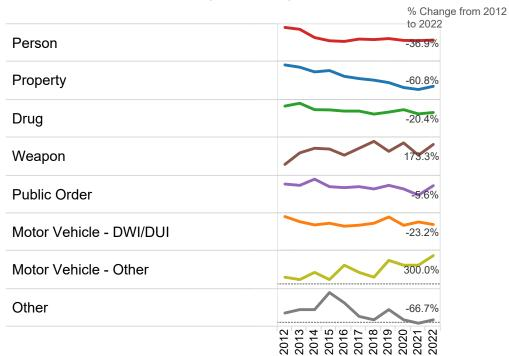


2022 Criminal - New Cases by Offense Type

Case Type	Felony	Misdemeanor	Summary	Total	
Person	62	66	0	128	14.8%
Property	116	86	0	202	23.4%
Drug	73	52	0	125	14.5%
Weapon	32	9	0	41	4.8%
Public Order	38	47	0	85	9.9%
Motor Vehicle - DWI/DUI	12	256	0	268	31.1%
Motor Vehicle - Other	0	12	0	12	1.4%
Other	1	0	0	1	0.1%
Total	334	528	0	862	100.0%
	38.7%	61.3%	0.0%	100.0%	

Data provided by CPCMS

Criminal New Cases by Offense Type, 2012-2022



Last Modified: August 21, 2023

Page 2

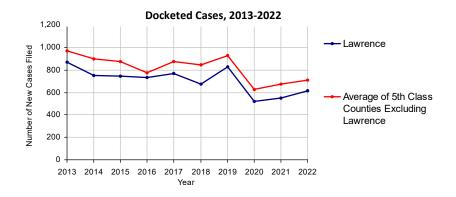
2022 Population estimate: 84,849

Class of County: 5th

No. of Common Pleas Court Judgeships: 4



2022 Civil	Civil Action	Other	Total			
Cases Pending 1/1/2022	872	486	1,358			
Docketed Cases	396	220	616			
Arbitration Appeals	0	0	0	A (D !!		
Transferred In	0	0	0	Age of Pendin	•) S
Returned to Active	0	0	0	as of 12/31		
Cases Available for Processing	1,268	706	1,974	(Civil Action	(Only)	
_	,		,-	0-6 months	192	21.9%
Processed By:				7-12 months	86	9.8%
Default Judgments	94	64	158	13-18 months	78	8.9%
Cases Decided by Arbitration Boar	d 21	0	21	19-24 months	84	9.6%
Dispositive Motions	1	4	5	25-30 months	67	7.6%
Settlements	1	1	2	31-36 months	46	5.2%
Moved to Inactive Status	3	2	5	37-42 months	43	4.9%
Transferred/Withdrawn	6	4	10	43-48 months	36	4.1%
Dismissed/Discontinued	205	56	261	49-54 months	28	3.2%
Administrative Purge	46	11	57	55-60 months	30	3.4%
Other	13	20	33	61-66 months	26	3.0%
Jury Trial	1	0	1	67-72 months	27	3.1%
Non-Jury Trial	0	1	1	Over 72 months	134	15.3%
Total Cases Processed	391	163	554	Total	877	100.0%
Cases Pending 12/31/2022	877	543	1,420			



2022 Population estimate: 84,849

Class of County: 5th

No. of Common Pleas Court Judgeships: 4



2022 Civil - Docketed Cases Listed by Case Type

TORT	73	11.9%	REAL PROPERTY	195	31.7%
(does not include mass tort)			Ejectment*	17	
Intentional	1		Eminent Domain/Condemnation*	13	
Malicious Prosecution	0		Ground Rent	0	
Motor Vehicle	41		Landlord/Tenant Dispute	9	
Nuisance	0		Mortgage Foreclosure:		
Premise Liability	12		Residential*	123	
Product Liability	2		Commercial*	1	
Slander/Libel/Defamation	3		Partition of Real Property*	7	
Other	14		Quiet Title*	19	
MASS TORT	1	0.2%	Other*	6	
Asbestos	0		CIVIL APPEALS	6	1.0%
Tobacco	0		- Administrative Agencies		
Toxic Tort - DES	0		Board of Assessment*	2	
Toxic Tort - Implant	0		Board of Elections*	1	
Toxic Waste	0		Dept. of Transportation*	3	
Other	1		Zoning Board*	0	
DDOFFOOIONAL LIADILITY			Statutory Appeal - Other*	0	
PROFESSIONAL LIABILITY	8	1.3%	Other*	0	
Dental	0		MICOSI I ANISOLIO		
Legal	1		MISCELLANEOUS	28	4.5%
Medical Malpractice	6		Common Law/		
Other	1		Statutory Arbitration*	0	
CONTRACT	305	49.5%	Declaratory Judgment*	4	
(does not include judgments)		45.670	Mandamus*	1	
Buyer Plaintiff	5		Non-Domestic Relations		
Debt Collection: Credit Card	133		Restraining Order*	0	
Debt Collection: Other	141		Quo Warranto*	0	
Employment Dispute: Discrimination	1		Replevin*	6	
Employment Dispute: Other	4		Other*	17	
Other	21				
Of the Docketed Cases:			TOTAL DOCKETED CASES:	616	100.0%
Pro Se Filings: 1 0.2%	Class	Action Suits:	1 0.2% MDJ Appeals:	1	1 1.8%

*Civil Other

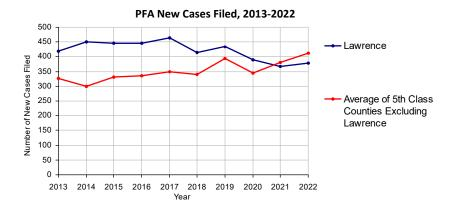
2022 Population estimate: 84,849

Class of County: 5th

No. of Common Pleas Court Judgeships: 4



2022 Protection From Abuse		;
Cases Pending 1/1/2022	158	
New Cases Filed in 2022	379	
Of these, Petitions Requesting Temporary Orders: 379 (100.0%) Temporary Orders DENIED: 35 (9.2%), Temporary Orders GRANTED: 344 (90.8%)		
Cases Available for Processing	537	
Processed By:		
Temporary Order DENIED After Ex Parte Hearing and No Evidentiary Hearing Scheduled	32	9.0%
Temporary Order DISMISSED After Evidentiary Hearing and No Final Order Entered	37	10.5%
Final Order DENIED After Evidentiary Hearing Before a Judge or a Judicial Officer	3	0.8%
Final Order GRANTED After Evidentiary Hearing Before a Judge or a Judicial Officer	109	30.8%
Plaintiff Did Not Appear For Evidentiary Hearing	104	29.4%
Final Order by STIPULATION OR AGREEMENT Between the Parties	19	5.4%
Petition WITHDRAWN by Plaintiff	50	14.1%
TRANSFERRED to Another Jurisdiction	0	
Other	0	
Cases Processed		100.0%
Cases Pending 12/31/2022	183	



2022 Population estimate: 84,849

Class of County: 5th

No. of Common Pleas Court Judgeships: 4



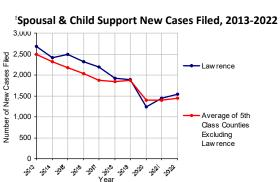
2022 Spousal & Child Support	No. of Petitions	5
Cases Pending 1/1/2022	276	
New Cases Filed in 2022	1,544	
Dockets Transferred In (+)	9	
Dockets Transferred Out (-)	20	
Cases Available for Processing	1,809	
Processed By:		
Judge	102	6.5%
Intake Officer	1,465	93.5%
Hearing Officer	0	
Other	0	
Cases Processed	1,567	100.0%
Cases Pending 12/31/2022	242	

Data provided by PACSES

2022 Paternity	No. of Cases	
Acknowledgements Filed:		
Non-Domestic Relations Section	105	72.9%
During Conference	28	19.4%
Non-Stipulated (post genetic test)	0	
Pre-Trial Conference	11	7.6%
Total	144	100.0%
Established:		
Stipulated by Genetic Tests	29	30.9%
Default - Father Failed to Appear	2	2.1%
Adjudication by Court Proceeding	0	
Out of State	63	67.0%
Total	94	100.0%
Cases Pending 12/31/2022	35	

Data provided by PACSES

Last Modified: February 23, 2023



DEFINITIONS:

ACKNOWLEDGEMENTS FILED:

NON-DOMESTIC RELATIONS SECTION: The voluntary Acknowledgement of Paternity by the alleged father. DURING CONFERENCE: The alleged father signed the Acknowledgement of Paternity-Waiver of Trial (PE-010) at the initial child support conference.

NON-STIPULATED (POST GENETIC TEST): The alleged father signed the Acknowledgement of Paternity-Waiver of Trial after genetic tests were conducted and resulted in the alleged father being determined to be the biological father. PRE-TRIAL CONFERENCE: The alleged father signed the Acknowledgement of Paternity-Waiver of Trial at the pre-trial conference.

ESTABLISHED:

STIPULATED BY GENETIC TESTS: The alleged father requested genetic tests and signed a stipulation that if the test results had a 99% or higher probability of paternity then the alleged father would be stipulated as the biological father of the child.

DEFAULT - FATHER FAILED TO APPEAR: The alleged father failed to appear after being served for either a support conference, hearing, or genetic test and a default paternity order was entered by the court.

ADJUDICATION BY COURT PROCEEDING: The alleged father was determined to be the biological father of the child through a court proceeding.

OUT OF STATE: Paternity was established in another state, "Out of state only".

2022 Population Estimate: 84,849

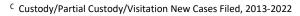
Class of County: 5th

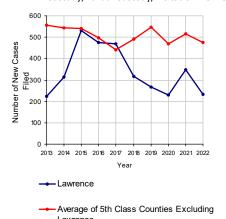
No. of Common Pleas Court Judgeships: 4



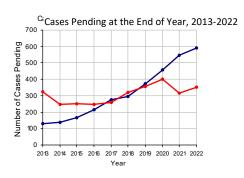
2022 Custody/Partial Custody/Visitation	No. of Petitions	
Cases Pending 1/1/2022	556 (R)	
New Cases Filed in 2022	232	
Cases Available for Processing	788	
Processed By:		
Judge	53	27.0%
Non-Judicial Officer	140	71.4%
Administrative Review/Purge	0	
Other	3	1.5%
Cases Processed	196	100.0%
Cases Pending 12/31/2022	592	

(R) - Revised





Note: Clearance Rate = Cases Processed / New Cases Filed



2022 Population estimate: 84,849

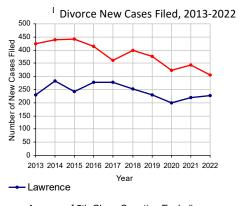
Class of County: 5th

No. of Common Pleas Court Judgeships: 4



2022 Divorce	No. of Petitions	
Cases Pending 1/1/2022	328 ^(R)	
New Cases Filed in 2022	228	
Cases Available for Processing	556	
Processed By:		
Contested Before a Judge	7	3.2%
Contested Before a Non-Judicial Officer	8	3.7%
Uncontested	170	78.3%
Administrative Review/Purge	30	13.8%
Other	2	0.9%
Cases Processed	217	100.0%
Cases Pending 12/31/2022	339	

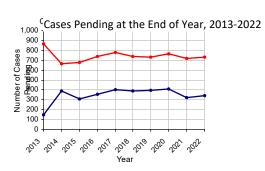
(R) - Revised



 Average of 5th Class Counties Excluding Lawrence



Note: Clearance Rate = Cases Processed / New Cases Filed



2022 Population estimate: 84,849

Class of County: 5th

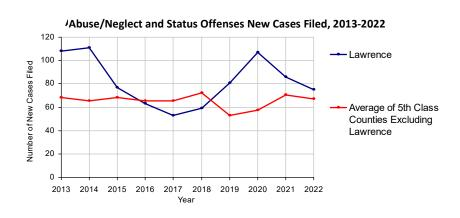
No. of Common Pleas Court Judgeships: 4



2022 Juvenile Dependency - Petitions Pending Adjudication

	Abuse/ Neglect	Status Offenses	Total
Cases Pending 1/1/2022	13	0	13
New Petitions Filed in 2022	75	0	75
Other	3	0	3
Total Petitions Available for Processing	91	0	91
Processed by:			
Adjudicated Dependent			
Judge	11	0	11
Juvenile Court Hearing Officer	48	0	48
Adjudicated NOT Dependent			
Judge	1	0	1
Juvenile Court Hearing Officer	6	0	6
Withdrawn/Dismissed/Transferred	4	0	4
Other	6	0	6
Total Petitions Processed	76	0	76
Cases Pending 12/31/2022	15	0	15

Data provided by CPCMS



Last Modified: August 30, 2023 Page 9

2022 Population estimate: 84,849

Class of County: 5th

No. of Common Pleas Court Judgeships: 4



2022 Juvenile Dependency - Adjudicated Dependent Inventory

	Abuse/ Neglect		Status Offenses	Tota	 I
Cases Pending 1/1/2022	210		1	211	
New Adjudicated Dependent Cases	59		0	59	
Other	3		0	3	
Total Adjudicated Dependent Cases	272		1	273	
Court Supervision Terminated:					
Family Reunification	48	47.5%	0	48	47.5%
Adoption	15	14.9%	0	15	14.9%
Placement with a Relative/Guardian	30	29.7%	0	30	29.7%
Aged Out	6	5.9%	0	6	5.9%
Other Permanency Outcomes*	2	2.0%	0	2	2.0%
Other**	0		0	0	
Total Adjudicated Dependent Cases Terminated	101	100.0%	0	100.0% 101	100.0%
Cases Pending 12/31/2022	171		1	172	

Data provided by CPCMS

Last Modified: August 30, 2023 Page 10

^{*} Other Permanency Outcomes include: adjudicated delinquent, death due to natural causes, emancipation, permanent living arrangement, and parent has come forward.

^{**} Other includes cases where court supervision is terminated due to transfer out of jurisdiction, withdrawal and administrative closure.

2022 Population estimate: 84,849

Class of County: 5th

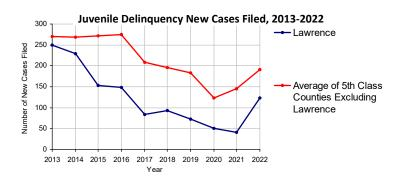
No. of Common Pleas Court Judgeships: 4



2022 Juvenile Delinquency - Cases Pending Disposition

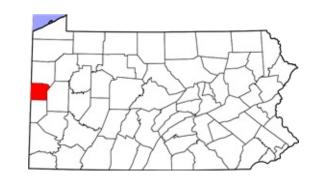
Begin Pending	12
New Cases	123
Consent Decree Revoked	2
Informal Adjustment Program Revoked	0
Alternative Program Revoked	0
Warrant Returned	2
Other	2
Total Cases Available for Disposition	141
Warrant Issued	3
Disposed by:	
Adjudicated Delinquent by a Judge	26
Adjudicated Delinquent by a Juvenile	
Court Hearing Officer	5
Consent Decree Entered	51
Informal Adjustment Program Entered	8
Warned and Counseled (Pre-Petition)	0
Dismissed/Withdrawn/Transferred	15
Transferred to Criminal Court	3
Other	3
Total Cases Disposed	111
End Pending	27
D. C. Constant L. Lley ODOMO	

Data provided by CPCMS



2022 Population: 84,849 Class of County: 5th

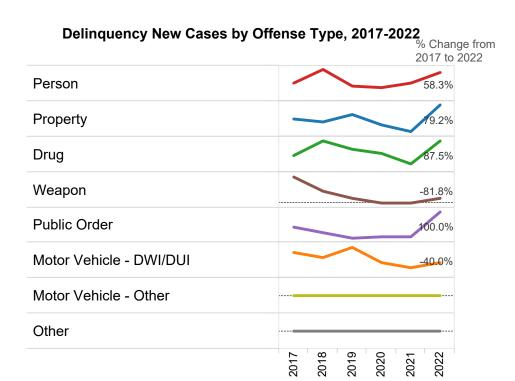
No. of Common Pleas Judgeships: 4



2022 Delinquency - New Cases by Offense Type

Case Type	Felony	Misdemeanor	Summary	Total	
Person	5	33	0	38	30.9%
Property	26	17	0	43	35.0%
Drug	3	12	0	15	12.2%
Weapon	1	1	0	2	1.6%
Public Order	2	20	0	22	17.9%
Motor Vehicle - DWI/DUI	0	3	0	3	2.4%
Motor Vehicle - Other	0	0	0	0	0.0%
Other	0	0	0	0	0.0%
Total	37	86	0	123	100.0%
	30.1%	69.9%	0.0%	100.0%	

Data provided by CPCMS



Last Modified: August 21, 2023

Page 12

2022 Population estimate: 84,849

Class of County: 5th

No. of Common Pleas Court Judgeships: 4



2022 Juvenile Delinquency - Formal Dispositions

Begin Pending	71
Adjudicated Delinquent by a Judge	26
Adjudicated Delinquent by a Juvenile	-
Court Hearing Officer	5
Warrant Returned	2
Other	1
Total Adjudicated Delinquent Cases	105
Warrant Issued	4
Court Supervision Terminated:	
Conditions Satisfied	5
Compelling Reasons	0
Reached Age 21	8
Transferred to Another Juvenile Court	0
Other	4
Total Adjudicated Delinquent Cases	
Terminated	17
End Pending	84
(D) D : I	

(R) - Revised

Data provided by CPCMS

Page 13

2022 Population estimate: 84,849

Class of County: 5th

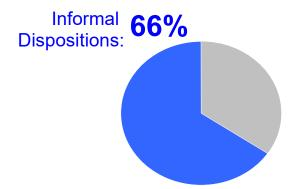
No. of Common Pleas Court Judgeships: 4



2022 Juvenile Delinquency - Informal Dispositions

	•
Pending Consent Decrees	17
Pending Informal Adjustments	3
New Consent Decrees	51
New Informal Adjustments	8
Warrant Returned	0
Other	3
Cases Informally Disposed	82
Warrant Issued	0
Terminated by:	
Consent Decree Completed	24
Informal Adjustment Completed	3
Consent Decree Revoked	2
Informal Adjustment Program Revoked	0
Other	4
Total Informally Disposed Cases Terminated	33
End Pending	49
(D) Desired	

(R) - Revised Data provided by CPCMS



Delinquency Cases are disposed either formally, at a proceeding held before a judge or hearing officer, or informally without a proceeding. Informal dispositions include informal adjustments supervised by a juvenile probation officer; consent decrees agreed upon with the District Attorney after a petition is filed; or other prepetition process by the juvenile probation department.

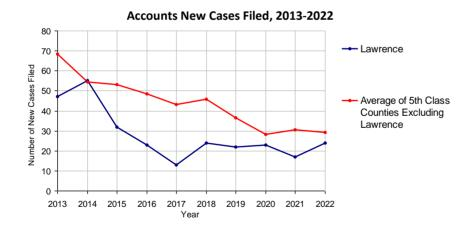
2022 Population estimate: 84,849

Class of County: 5th

No. of Common Pleas Court Judgeships: 4



2022 Accounts	No. of Cases	
Cases Pending 1/1/2022	61	
New Cases Filed in 2022	24	
Cases Available for Processing	85	
Processed By:		
Contested before a Judge	0	
Contested before a Non-Judicial Officer	0	
Uncontested	21	100.0%
Other	0	
Cases Processed	21	100.0%
Cases Pending 12/31/2022	64	



2022 Population estimate: 84,849

Class of County: 5th

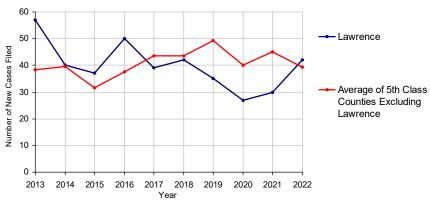
No. of Common Pleas Court Judgeships: 4



2022 Adoptions		No. of Cases	
Cases Pending 1/1/2022		30 ^(R))
New Cases Filed in 2022		42	
Cases Available for Processing		72	
Processed By:			
Contested before a Judge	Granted	0	
	Denied	0	
Uncontested	Granted	39	100.0%
	Denied	0	
Other		0	
Cases Processed		39	100.0%
Cases Pending 12/31/2022		33	

(R) - Revised

Adoptions New Cases Filed, 2013-2022



2022 Population estimate: 84,849

Class of County: 5th

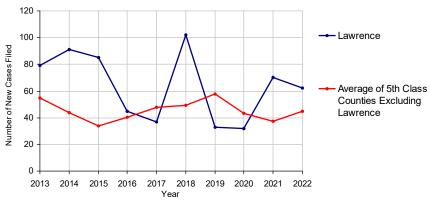
No. of Common Pleas Court Judgeships: 4



2022 Relinquishments/Terminations	No. of Cases	
Cases Pending 1/1/2022	118 ^{(R})
New Cases Filed in 2022	62	
Cases Available for Processing	180	
Processed By:		
Contested before a Judge	0	
Uncontested	71	100.0%
Other	0	
Cases Processed	71	100.0%
Cases Pending 12/31/2022	109	

(R) - Revised

Relinquishments/Terminations New Cases Filed, 2013-2022



2022 Population estimate: 84,849

Class of County: 5th

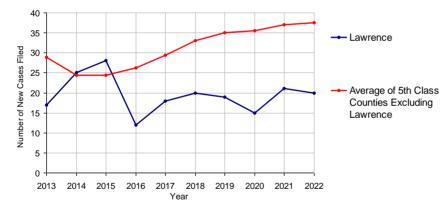
No. of Common Pleas Court Judgeships: 4



2022 Appointment of Guardians	No. of Cases	
Cases Pending 1/1/2022	41 ^(R)	
New Cases Filed in 2022	20	
Cases Available for Processing	61	
Processed By:		
Contested before a Judge	0	
Uncontested	18	100.0%
Other	0	
Cases Processed	18	100.0%
Cases Pending 12/31/2022	43	

(R) - Revised

Appointment of Guardians New Cases Filed, 2013-2022



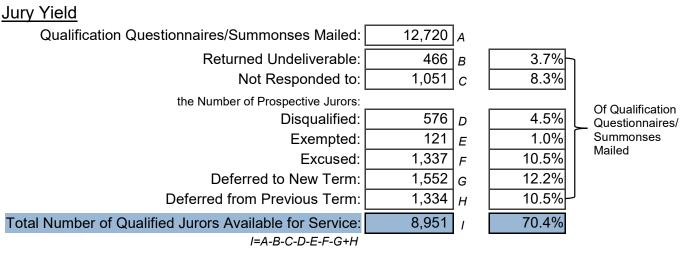
2022 Population estimate: 84,849

Class of County: 5th

No. of Common Pleas Court Judgeships: 4



2022 Jury Yield and Utilization



Jury Utilization

the Number of Jurors:

Reporting for Service:	675
Told Not to Report for Service:	
Sent to Courtroom for Jury Selection (Voir Dire):	410
Impaneled or Sworn (jurors/alternates):	110
Removed for Cause/Hardship:	95
Removed by Peremptory Challenge	96

Number of Jury Trials Started: 22

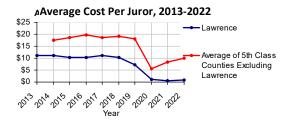
Pool Days: 9
Zero Panel Days 0

7.5%			
1.3%	and Available		
60.7%	Of Jurors Reporting		
16.3%	for Service		

(Of Pool Days)

Jury Costs

T	otal Annual Budget for Juror Operations:	\$10,000.00	J
	Average Cost Per Juror:	\$0.79	Κ
	K=.I/A		



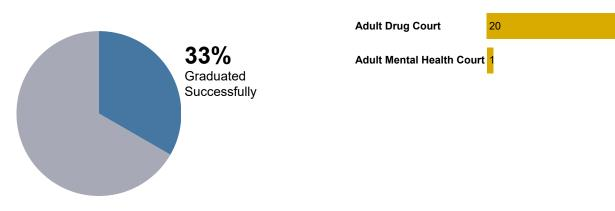
Last Modified: October 9, 2023 Page 19

2022 Problem Solving Courts

15 Discharges

21 Admissions

Of All Court Participants Discharged:



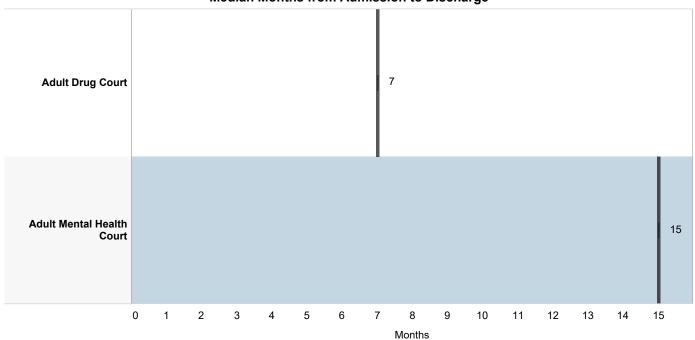
Discharge Reason

Total Discharges	Voluntarily Withdrew	Unsuccessful /Non-Compliant	Successfully Completed	
11 (100.0%)	2 (18.2%)	8 (72.7%)	1 (9.1%)	Adult Drug Court
4 (100.0%)			4 (100.0%)	Adult Mental Health Court

Last Modified: October 9, 2023 Page 20

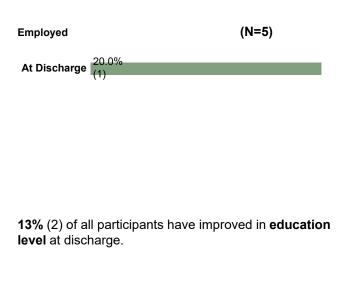
2022 Problem Solving Courts

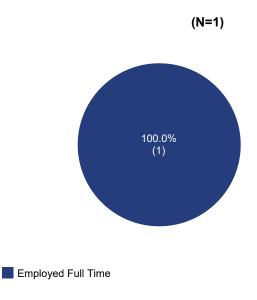




Among successful graduates, there was a increase in employment.

100% of the employed successful graduates were employed full time:





Last Modified: October 9, 2023

DEPARTMENT OF RESEARCH & STATISTICS

KIM NIEVES, PH.D.
DIRECTOR

ANDREW GINDER, MPA
ASSISTANT DIRECTOR

YAN LIU, M.S.
SENIOR STATISTICAL ANALYST

SASANKA ADIKARI, PH.D DATA SCIENTIST

AMANDA PEREIRA RESEARCH ASSISTANT