2022 Lebanon Court of Common Pleas Caseload Statistics for County





We are pleased to provide you with a copy of the 2022 County Caseload Display pages. They can also be viewed on the AOPC webpage at www.pacourts.us in the *News & Statistics* section under *Research & Statistics*.

Should you have any questions or comments, please do not hesitate to contact me at 717.231.3300.

Sincerely,

Sasanka Adikari, Ph.D.

Data Scientist

Department of Research and Statistics

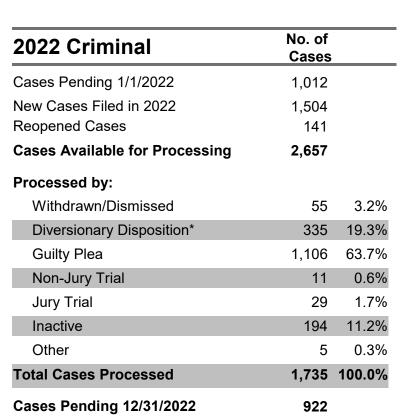
Table of Contents

CPCMS Criminal	Page 1
CPCMS Criminal - New Cases by Case Type	Page 2
Civil	Page 3
Civil - Docketed Cases Listed by Case Type	Page 4
Protection From Abuse	Page 5
Spousal & Child Support and Paternity	Page 6
Custody/Partial Custody/Visitation	Page 7
Divorce	Page 8
Juvenile Dependency - Active Dependent Inventory	Page 9
Juvenile Dependency - Adjudicated Dependent Inventory	Page 10
Juvenile Delinquency - Cases Pending Disposition	Page 11
Juvenile Delinquency - New Cases by Case Type	Page 12
Juvenile Delinquency - Formal Dispositions	Page 13
Juvenile Delinquency - Informal Dispositions	Page 14
Accounts	Page 15
Adoptions	Page 16
Relinquishments/Terminations	Page 17
Appointment of Guardians	Page 18
Jury Yield and Utilization	Page 19
Problem Solving Courts	Pages 20-2

2022 Population estimate: 144,011

Class of County: 5th

No. of Common Pleas Court Judgeships: 4



Age of Pendi as of 12/3	•	S
0-60 Days	241	26.1%
61-120 Days	229	24.8%
121-180 Days	164	17.8%
181-240 Days	107	11.6%
241-300 Days	56	6.1%
301-360 Days	43	4.7%

8.9%

100.0%

82

922

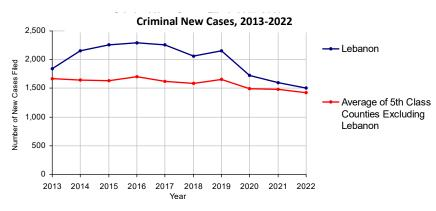
Over 360 Days

Total

Data provided by CPCMS

Cases Awaiting Sentencing

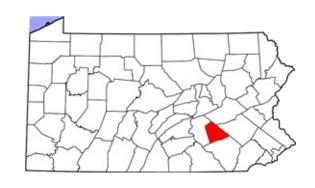
^{*} Includes other diversionary programs such as Veterans Court.



544

2022 Population: 144,011 Class of County: 5th

No. of Common Pleas Judgeships: 4

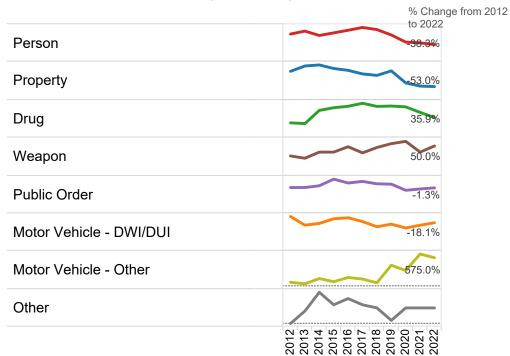


2022 Criminal - New Cases by Offense Type

Case Type	Felony	Misdemeanor	Summary	Total	
Person	65	135	1	201	13.4%
Property	127	137	0	264	17.6%
Drug	67	352	1	420	27.9%
Weapon	25	14	0	39	2.6%
Public Order	32	125	1	158	10.5%
Motor Vehicle - DWI/DUI	15	348	0	363	24.1%
Motor Vehicle - Other	4	41	9	54	3.6%
Other	5	0	0	5	0.3%
Total	340	1,152	12	1,504	100.0%
	22.6%	76.6%	0.8%	100.0%	

Data provided by CPCMS

Criminal New Cases by Offense Type, 2012-2022



Last Modified: August 21, 2023

Page 2

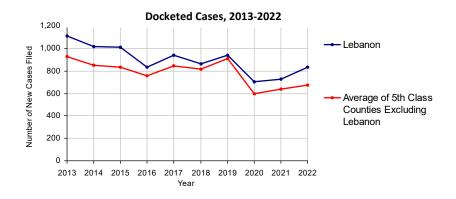
2022 Population estimate: 144,011

Class of County: 5th

No. of Common Pleas Court Judgeships: 4



2022 Civil	Civil Action	Other	Total			
Cases Pending 1/1/2022	846	289	1,135			
Docketed Cases	477	359	836			
Arbitration Appeals	5	0	5 '	A (5 !!		
Transferred In	3	0	3	Age of Pendi	-) S
Returned to Active	5	0	5	as of 12/3		
Cases Available for Processing	1,336	648	1,984	(Civil Actio	n Only)	
_	,		,	0-6 months	361	35.9%
Processed By:				7-12 months	108	10.7%
Default Judgments	130	42	172	13-18 months	86	8.5%
Cases Decided by Arbitration Boar	d 10	1	11	19-24 months	80	8.0%
Dispositive Motions	10	114	124	25-30 months	56	5.6%
Settlements	117	49	166	31-36 months	41	4.1%
Moved to Inactive Status	0	0	0	37-42 months	34	3.4%
Transferred/Withdrawn	2	10	12	43-48 months	26	2.6%
Dismissed/Discontinued	55	30	85	49-54 months	18	1.8%
Administrative Purge	0	0	0	55-60 months	15	1.5%
Other	0	1	1	61-66 months	18	1.8%
Jury Trial	1	0	1	67-72 months	14	1.4%
Non-Jury Trial	5	5	10	Over 72 months	149	14.8%
Total Cases Processed	330	252	582	Total	1,006	100.0%
Cases Pending 12/31/2022	1,006	396	1,402			



2022 Population estimate: 144,011

Class of County: 5th

No. of Common Pleas Court Judgeships: 4



2022 Civil - Docketed Cases Listed by Case Type

TORT	121	14.5%	REAL F	ROPER	ΓΥ	180	21.5%
(does not include mass tort)			Ejectme	nt*		17	
Intentional	4		•		Condemnation*	1	
Malicious Prosecution	1		Ground	Rent		0	
Motor Vehicle	75		_	I <mark>/Tenant D</mark>	Dispute	16	
Nuisance	1			e Foreclos		. •	
Premise Liability	19			Residentia		106	
Product Liability	2			Commercia		6	
Slander/Libel/Defamation	1			of Real P		9	
Other	18		Quiet Tit		·oporty	6	
MASS TORT	0		Other*			19	
Asbestos	0		CIVIL A	PPEALS	,	59	7.1%
Tobacco	0		- Adı	ninistrativ	e Agencies		
Toxic Tort - DES	0		Board of	Assessm	ent*	2	
Toxic Tort - Implant	0		Board of	Elections	*	0	
Toxic Waste	0		Dept. of Transportation*		40		
Other	0		Zoning E	Board*		4	
PROFESSIONAL LIABILITY	_	0.69/	Statutory	y Appeal -	Other*	3	
Dental	5	0.6%	Other*			10	
Legal	1		MISCEI	LLANEO	US	136	16.3%
Medical Malpractice	4		Commoi	n Law/			
Other	0			tutory Arb	itration*	0	
CONTRACT				ory Judgn		108	
CONTRACT	335	40.1%	Mandam	nus*		2	
(does not include judgments) Buyer Plaintiff	8		Non-Dor	<mark>nestic Rel</mark>	ations		
Debt Collection: Credit Card	184		Re	estraining	Order*	0	
Debt Collection: Other	118		Quo Wa	rranto*		0	
	0		Replevir	1*		5	
Employment Dispute: Discrimination Employment Dispute: Other	2		Other*			21	
Other	23						
			TOTAL	DOCKETE	ED CASES:	836	100.0%
Of the Docketed Cases:							
Pro Se Filings: 51 6.1%	Class	Action Suits:	1	0.1%	MDJ Appeals:	4	9 5.9%

*Civil Other

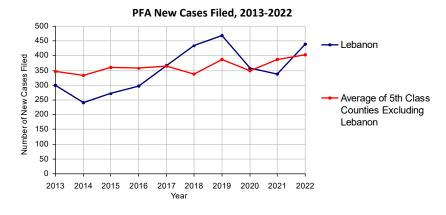
2022 Population estimate: 144,011

Class of County: 5th

No. of Common Pleas Court Judgeships: 4



2022 Protection From Abuse	No. of Petitions	i
Cases Pending 1/1/2022	58	
New Cases Filed in 2022	439	
Of these, Petitions Requesting Temporary Orders: 439 (100.0%) Temporary Orders DENIED: 27 (6.2%), Temporary Orders GRANTED: 412 (93.8%)		
Cases Available for Processing	497	
Processed By:		
Temporary Order DENIED After Ex Parte Hearing and No Evidentiary Hearing Scheduled	20	4.6%
Temporary Order DISMISSED After Evidentiary Hearing and No Final Order Entered	0	
Final Order DENIED After Evidentiary Hearing Before a Judge or a Judicial Officer	12	2.8%
Final Order GRANTED After Evidentiary Hearing Before a Judge or a Judicial Officer	79	18.2%
Plaintiff Did Not Appear For Evidentiary Hearing	85	19.6%
Final Order by STIPULATION OR AGREEMENT Between the Parties	134	30.9%
Petition WITHDRAWN by Plaintiff	103	23.8%
TRANSFERRED to Another Jurisdiction	0	
Other	0	
Cases Processed	433	100.0%
Cases Pending 12/31/2022	64	



2022 Population estimate: 144,011

Class of County: 5th

No. of Common Pleas Court Judgeships: 4

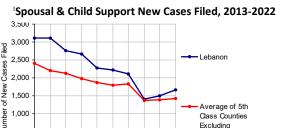


2022 Spousal & Child Support	No. of Petitions	3
Cases Pending 1/1/2022	323	
New Cases Filed in 2022	1,670	
Dockets Transferred In (+)	19	
Dockets Transferred Out (-)	44	
Cases Available for Processing	1,968	
Processed By:		
Judge	39	2.5%
Intake Officer	1,230	78.6%
Hearing Officer	296	18.9%
Other	0	
Cases Processed	1,565	100.0%
Cases Pending 12/31/2022	403	

Data provided by PACSES

2022 Paternity	No. of Cases	
Acknowledgements Filed:		
Non-Domestic Relations Section	207	89.6%
During Conference	23	10.0%
Non-Stipulated (post genetic test)	1	0.4%
Pre-Trial Conference	0	
Total	231	100.0%
Established:		
Stipulated by Genetic Tests	10	13.7%
Default - Father Failed to Appear	5	6.8%
Adjudication by Court Proceeding	0	
Out of State	58	79.5%
Total	73	100.0%
Cases Pending 12/31/2022	59	

Data provided by PACSES



DEFINITIONS:

\$\frac{1}{2} \cdot \frac{1}{2} \cdot \frac{1}{2}

500

ACKNOWLEDGEMENTS FILED:

NON-DOMESTIC RELATIONS SECTION: The voluntary Acknowledgement of Paternity by the alleged father. DURING CONFERENCE: The alleged father signed the Acknowledgement of Paternity-Waiver of Trial (PE-010) at the initial child support conference.

NON-STIPULATED (POST GENETIC TEST): The alleged father signed the Acknowledgement of Paternity-Waiver of Trial after genetic tests were conducted and resulted in the alleged father being determined to be the biological father. PRE-TRIAL CONFERENCE: The alleged father signed the Acknowledgement of Paternity-Waiver of Trial at the pre-trial conference.

ESTABLISHED:

STIPULATED BY GENETIC TESTS: The alleged father requested genetic tests and signed a stipulation that if the test results had a 99% or higher probability of paternity then the alleged father would be stipulated as the biological father of the child.

DEFAULT - FATHER FAILED TO APPEAR: The alleged father failed to appear after being served for either a support conference, hearing, or genetic test and a default paternity order was entered by the court.

ADJUDICATION BY COURT PROCEEDING: The alleged father was determined to be the biological father of the child through a court proceeding.

OUT OF STATE: Paternity was established in another state, "Out of state only".

No of

2022 Population Estimate: 144,011

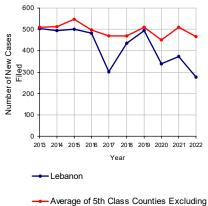
Class of County: 5th

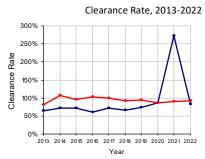
No. of Common Pleas Court Judgeships: 4



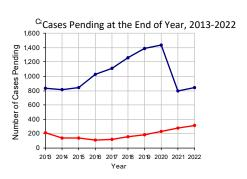
2022 Custody/Partial Custody/Visitation	No. of Petitions	
Cases Pending 1/1/2022	791	
New Cases Filed in 2022	278	
Cases Available for Processing	1,069	
Processed By:		
Judge	10	4.4%
Non-Judicial Officer	64	27.9%
Administrative Review/Purge	0	
Other	155	67.7%
Cases Processed	229	100.0%
Cases Pending 12/31/2022	840	







Note: Clearance Rate = Cases Processed / New Cases Filed



Lebanon

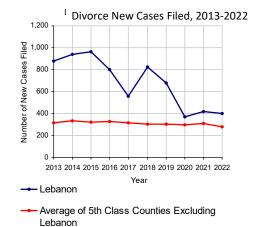
2022 Population estimate: 144,011

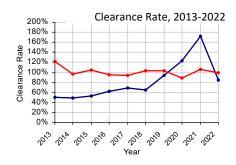
Class of County: 5th

No. of Common Pleas Court Judgeships: 4

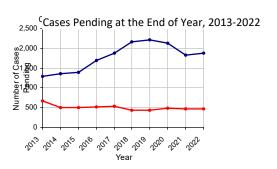


2022 Divorce	No. of Petitions	
Cases Pending 1/1/2022	1,823	
New Cases Filed in 2022	398	
Cases Available for Processing	2,221	
Processed By:		
Contested Before a Judge	11	3.3%
Contested Before a Non-Judicial Officer	4	1.2%
Uncontested	315	93.5%
Administrative Review/Purge	0	
Other	7	2.1%
Cases Processed	337	100.0%
Cases Pending 12/31/2022	1,884	





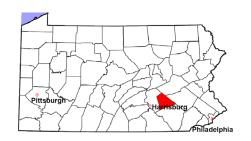
Note: Clearance Rate = Cases Processed / New Cases Filed



2022 Population estimate: 144,011

Class of County: 5th

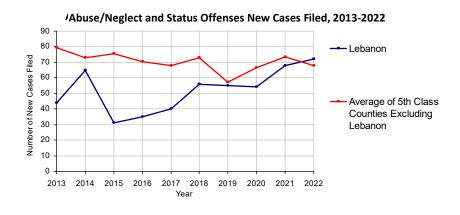
No. of Common Pleas Court Judgeships: 4



2022 Juvenile Dependency - Petitions Pending Adjudication

	Abuse/ Neglect	Status Offenses	Total
Cases Pending 1/1/2022	5	0	5
New Petitions Filed in 2022	58	14	72
Other	4	0	4
Total Petitions Available for Processing	67	14	81
Processed by:			
Adjudicated Dependent			
Judge	51	14	65
Juvenile Court Hearing Officer	0	0	0
Adjudicated NOT Dependent			
Judge	0	0	0
Juvenile Court Hearing Officer	0	0	0
Withdrawn/Dismissed/Transferred	0	0	0
Other	3	0	3
Total Petitions Processed	54	14	68
Cases Pending 12/31/2022	13	0	13

Data provided by CPCMS

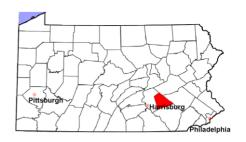


Last Modified: August 30, 2023 Page 9

2022 Population estimate: 144,011

Class of County: 5th

No. of Common Pleas Court Judgeships: 4



2022 Juvenile Dependency - Adjudicated Dependent Inventory

	Abuse/ Neglect		Status Offenses		Total	
Cases Pending 1/1/2022	125		28		153	
New Adjudicated Dependent Cases	51		14		65	
Other	1		0		1	
Total Adjudicated Dependent Cases	177		42		219	
Court Supervision Terminated:						
Family Reunification	13	27.7%	4	36.4%	17	29.3%
Adoption	15	31.9%	0		15	25.9%
Placement with a Relative/Guardian	10	21.3%	2	18.2%	12	20.7%
Aged Out	7	14.9%	5	45.5%	12	20.7%
Other Permanency Outcomes*	0		0		0	
Other**	2	4.3%	0		2	3.4%
Total Adjudicated Dependent Cases Terminated	47	100.0%	11	100.0%	58	100.0%
Cases Pending 12/31/2022	130		31		161	

Data provided by CPCMS

Last Modified: August 30, 2023 Page 10

^{*} Other Permanency Outcomes include: adjudicated delinquent, death due to natural causes, emancipation, permanent living arrangement, and parent has come forward.

^{**} Other includes cases where court supervision is terminated due to transfer out of jurisdiction, withdrawal and administrative closure.

2022 Population estimate: 144,011

Class of County: 5th

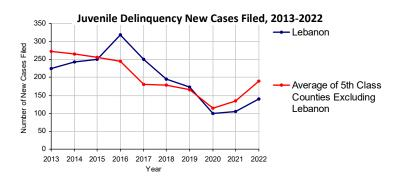
No. of Common Pleas Court Judgeships: 4



2022 Juvenile Delinquency - Cases Pending Disposition


Begin Pending	70
New Cases	140
Consent Decree Revoked	9
Informal Adjustment Program Revoked	2
Alternative Program Revoked	0
Warrant Returned	6
Other	48
Total Cases Available for Disposition	275
Warrant Issued	11
Disposed by:	
Adjudicated Delinquent by a Judge	36
Adjudicated Delinquent by a Juvenile	
Court Hearing Officer	0
Consent Decree Entered	61
Informal Adjustment Program Entered*	51
Warned and Counseled (Pre-Petition)	0
Dismissed/Withdrawn/Transferred	10
Transferred to Criminal Court	0
Other	11
Total Cases Disposed*	169
End Pending	95

Data provided by CPCMS



2022 Population: 144,011 Class of County: 5th

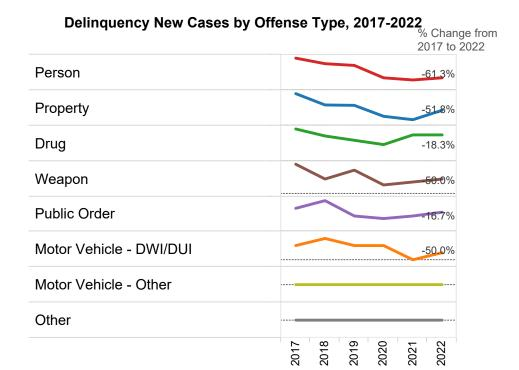
No. of Common Pleas Judgeships: 4



2022 Delinquency - New Cases by Offense Type

Case Type	Felony	Misdemeanor	Summary	Total	
Person	6	23	0	29	20.7%
Property	17	24	0	41	29.3%
Drug	4	45	0	49	35.0%
Weapon	0	5	0	5	3.6%
Public Order	4	11	0	15	10.7%
Motor Vehicle - DWI/DUI	0	1	0	1	0.7%
Motor Vehicle - Other	0	0	0	0	0.0%
Other	0	0	0	0	0.0%
Total	31	109	0	140	100.0%
	22.1%	77.9%	0.0%	100.0%	

Data provided by CPCMS



Last Modified: August 21, 2023

Page 12

2022 Population estimate: 144,011

Class of County: 5th

No. of Common Pleas Court Judgeships: 4



2022 Juvenile Delinquency - Formal Dispositions

Begin Pending	86
Adjudicated Delinquent by a Judge	36
Adjudicated Delinquent by a Juvenile Court Hearing Officer	0
Warrant Returned	4
Other	0
Total Adjudicated Delinquent Cases	126
Warrant Issued	14
Court Supervision Terminated:	
Conditions Satisfied	24
Compelling Reasons	2
Reached Age 21	4
Transferred to Another Juvenile Court	1
Other	2
Total Adjudicated Delinquent Cases	
Terminated	33
End Pending	79

(R) - Revised

Data provided by CPCMS

2022 Population estimate: 144,011

Class of County: 5th

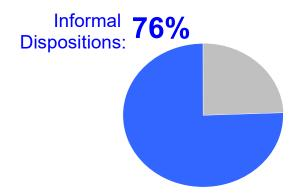
No. of Common Pleas Court Judgeships: 4



2022 Juvenile Delinquency - Informal Dispositions

2022 Gavornio Bonniquonoy	
Pending Consent Decrees	35
Pending Informal Adjustments	14
New Consent Decrees	61
New Informal Adjustments	51
Warrant Returned	1
Other	3
Cases Informally Disposed	165
Warrant Issued	0
Terminated by:	
Consent Decree Completed	34
Informal Adjustment Completed	44
Consent Decree Revoked	9
Informal Adjustment Program Revoked	2
Other	28
Total Informally Disposed Cases Terminated	117
End Pending	48
End Pending	48

(R) - Revised Data provided by CPCMS



Delinquency Cases are disposed either formally, at a proceeding held before a judge or hearing officer, or informally without a proceeding. Informal dispositions include informal adjustments supervised by a juvenile probation officer; consent decrees agreed upon with the District Attorney after a petition is filed; or other prepetition process by the juvenile probation department.

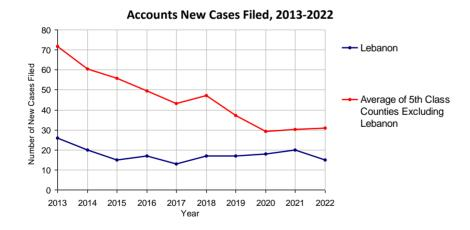
2022 Population estimate: 144,011

Class of County: 5th

No. of Common Pleas Court Judgeships: 4



2022 Accounts	No. of Cases	
Cases Pending 1/1/2022	9	
New Cases Filed in 2022	17	
Cases Available for Processing	26	
Processed By:		
Contested before a Judge	1	5.6%
Contested before a Non-Judicial Officer	0	
Uncontested	16	88.9%
Other	1	5.6%
Cases Processed	18	100.0%
Cases Pending 12/31/2022	8	



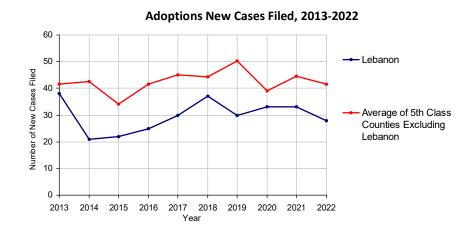
2022 Population estimate: 144,011

Class of County: 5th

No. of Common Pleas Court Judgeships: 4



2022 Adoptions		No. of Cases	
Cases Pending 1/1/2022		0	
New Cases Filed in 2022		36	
Cases Available for Processing		36	
Processed By:			
Contested before a Judge	Granted	0	
	Denied	0	
Uncontested	Granted	32	100.0%
	Denied	0	
Other		0	
Cases Processed		32	100.0%
Cases Pending 12/31/2022		4	



2022 Population estimate: 144,011

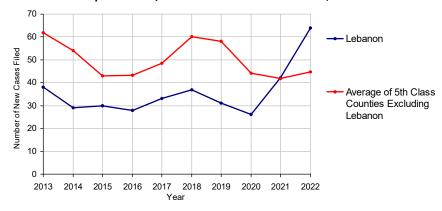
Class of County: 5th

No. of Common Pleas Court Judgeships: 4



2022 Relinquishments/Terminations	No. of Cases	
Cases Pending 1/1/2022	11	
New Cases Filed in 2022	72	
Cases Available for Processing	83	
Processed By:		
Contested before a Judge	2	3.3%
Uncontested	56	93.3%
Other	2	3.3%
Cases Processed	60	100.0%
Cases Pending 12/31/2022	23	

Relinquishments/Terminations New Cases Filed, 2013-2022



2022 Population estimate: 144,011

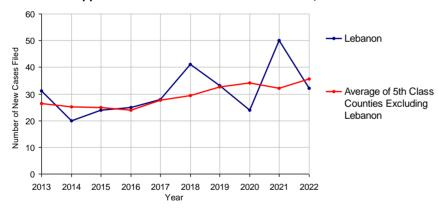
Class of County: 5th

No. of Common Pleas Court Judgeships: 4



2022 Appointment of Guardians	No. of Cases	
Cases Pending 1/1/2022	10	
New Cases Filed in 2022	38	
Cases Available for Processing	48	
Processed By:		
Contested before a Judge	0	
Uncontested	29	80.6%
Other	7	19.4%
Cases Processed	36	100.0%
Cases Pending 12/31/2022	12	

Appointment of Guardians New Cases Filed, 2013-2022



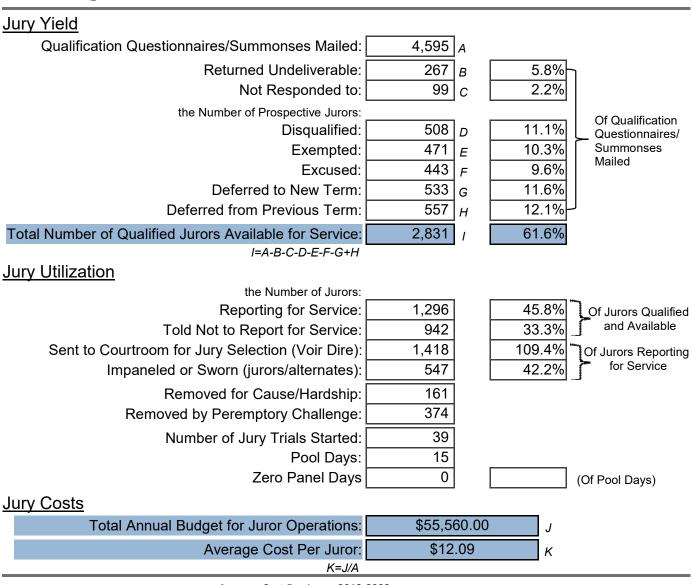
2022 Population estimate: 144,011

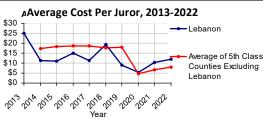
Class of County: 5th

No. of Common Pleas Court Judgeships: 4



2022 Jury Yield and Utilization





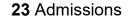
Note: Due to incomplete data, Average Cost Per Juror for 2013 is estimated by dividing Total Budget for Juror Operations by the Number

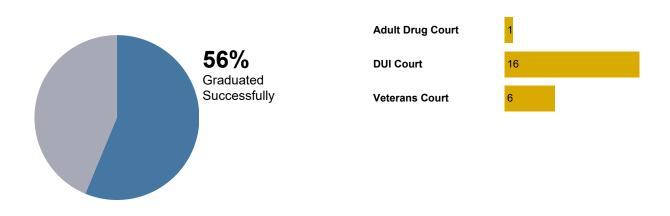
Last Modified: October 9, 2023 Page 19

2022 Problem Solving Courts

16 Discharges

Of All Court Participants Discharged:





Page 20

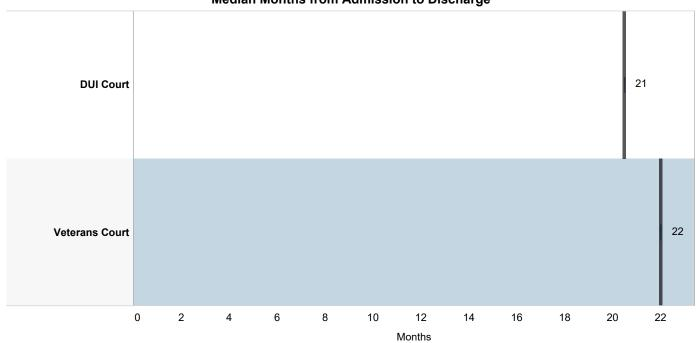
Discharge Reason

Total Discharges	Other	Unsuccessful /Non-Compliant	Successfully Completed	
14 (100.0%)	1 (7.1%)	4 (28.6%)	9 (64.3%)	DUI Court
(100.0%)		2 (100.0%)		Veterans Court

Last Modified: October 9, 2023

2022 Problem Solving Courts





Among successful graduates, there was a 13% increase in employment.

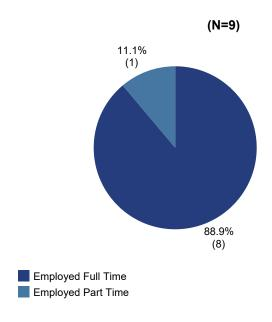
Employed (N=9)

At Admission 88.9% (8)

At Discharge 100.0% (9)

19% (3) of all participants have improved in **education level** at discharge.

89% of the employed successful graduates were employed full time:



Last Modified: October 9, 2023

DEPARTMENT OF RESEARCH & STATISTICS

KIM NIEVES, PH.D.
DIRECTOR

ANDREW GINDER, MPA
ASSISTANT DIRECTOR

YAN LIU, M.S.
SENIOR STATISTICAL ANALYST

SASANKA ADIKARI, PH.D DATA SCIENTIST

AMANDA PEREIRA RESEARCH ASSISTANT