2022 Lehigh Court of Common Pleas Caseload Statistics for County





We are pleased to provide you with a copy of the 2022 County Caseload Display pages. They can also be viewed on the AOPC webpage at www.pacourts.us in the *News & Statistics* section under *Research & Statistics*.

Should you have any questions or comments, please do not hesitate to contact me at 717.231.3300.

Sincerely,

Sasanka Adikari, Ph.D.

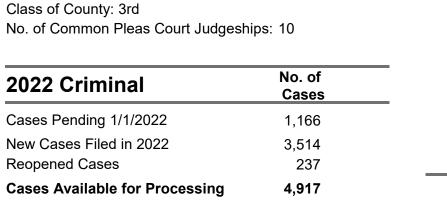
Data Scientist

Department of Research and Statistics

Table of Contents

CPCMS Criminal	Page 1
CPCMS Criminal - New Cases by Case Type	Page 2
Civil	Page 3
Civil - Docketed Cases Listed by Case Type	Page 4
Protection From Abuse	Page 5
Spousal & Child Support and Paternity	Page 6
Custody/Partial Custody/Visitation	Page 7
Divorce	Page 8
Juvenile Dependency - Active Dependent Inventory	Page 9
Juvenile Dependency - Adjudicated Dependent Inventory	Page 10
Juvenile Delinquency - Cases Pending Disposition	Page 11
Juvenile Delinquency - New Cases by Case Type	Page 12
Juvenile Delinquency - Formal Dispositions	Page 13
Juvenile Delinquency - Informal Dispositions	Page 14
Accounts	Page 15
Adoptions	Page 16
Relinquishments/Terminations	Page 17
Appointment of Guardians	Page 18
Jury Yield and Utilization	Page 19
Problem Solving Courts	Pages 20-2

2022 Population estimate: 376,317



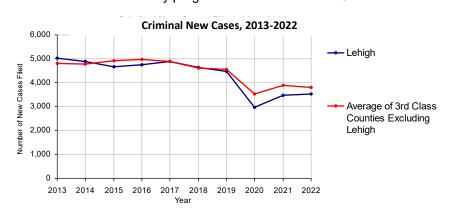
Processed by:

Total Cases Processed	3,779	100.0%
Other	16	0.4%
Inactive	203	5.4%
Jury Trial	19	0.5%
Non-Jury Trial	8	0.2%
Guilty Plea	2,213	58.6%
Diversionary Disposition*	1,211	32.0%
Withdrawn/Dismissed	109	2.9%
i locessed by.		

Cases Pending 12/31/2022	1,138
Cases Awaiting Sentencing	176

Data provided by CPCMS

^{*} Includes other diversionary programs such as Veterans Court.





Age of Pendas of 12/	es	
0-60 Days	584	51.3%
61-120 Days	244	21.4%
121-180 Days	125	11.0%
181-240 Days	60	5.3%
241-300 Days	38	3.3%
301-360 Days	32	2.8%
Over 360 Days	55	4.8%
Total	1,138	100.0%

2022 Population: 376,317 Class of County: 3rd

No. of Common Pleas Judgeships: 10

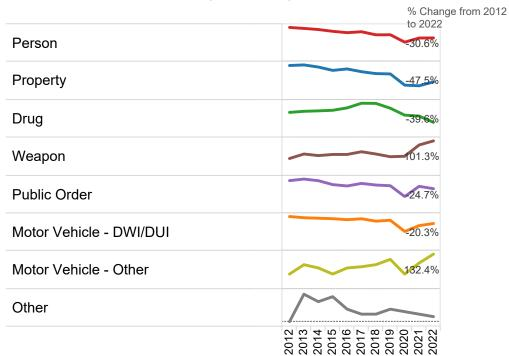


2022 Criminal - New Cases by Offense Type

Case Type	Felony	Misdemeanor	Summary	Total	
Person	177	209	0	386	11.0%
Property	355	342	0	697	19.8%
Drug	164	369	0	533	15.2%
Weapon	101	54	0	155	4.4%
Public Order	70	219	0	289	8.2%
Motor Vehicle - DWI/DUI	50	1,316	0	1,366	38.9%
Motor Vehicle - Other	7	79	0	86	2.4%
Other	2	0	0	2	0.1%
Total	926	2,588	0	3,514	100.0%
	26.4%	73.6%	0.0%	100.0%	

Data provided by CPCMS

Criminal New Cases by Offense Type, 2012-2022



Last Modified: August 21, 2023

Page 2

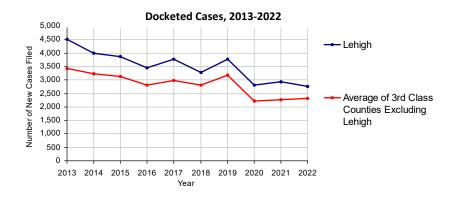
2022 Population estimate: 376,317

Class of County: 3rd

No. of Common Pleas Court Judgeships: 10



2022 Civil	Civil Action	Other	Total			
Cases Pending 1/1/2022	2,193	714	2,907			
Docketed Cases	1,811	954	2,765			
Arbitration Appeals	36	24	60	A (D !!		
Transferred In	20	3	23	Age of Pendi	•	es
Returned to Active	23	22	45	as of 12/3		
Cases Available for Processing	4,083	1,717	5,800	(Civil Actio	n Only)	
_	•	•	,	0-6 months	851	44.0%
Processed By:				7-12 months	289	15.0%
Default Judgments	500	174	674	13-18 months	243	12.6%
Cases Decided by Arbitration Boar	d 156	131	287	19-24 months	145	7.5%
Dispositive Motions	26	21	47	25-30 months	104	5.4%
Settlements	793	240	1,033	31-36 months	76	3.9%
Moved to Inactive Status	11	14	25	37-42 months	45	2.3%
Transferred/Withdrawn	52	25	77	43-48 months	53	2.7%
Dismissed/Discontinued	468	235	703	49-54 months	77	4.0%
Administrative Purge	35	7	42	55-60 months	9	0.5%
Other	81	163	244	61-66 months	10	0.5%
Jury Trial	16	0	16	67-72 months	6	0.3%
Non-Jury Trial	12	5	17	Over 72 months	25	1.3%
Total Cases Processed	2,150	1,015	3,165	Total	1,933	100.0%
Cases Pending 12/31/2022	1,933	702	2,635			



2022 Population estimate: 376,317

Class of County: 3rd

No. of Common Pleas Court Judgeships: 10



2022 Civil - Docketed Cases Listed by Case Type

TORT	651	23.5%	REAL PROPERTY	412	14.9%
(does not include mass tort)			Ejectment*	33	
Intentional	11		Eminent Domain/Condemnation*	1	
Malicious Prosecution	0		Ground Rent	0	
Motor Vehicle	398		Landlord/Tenant Dispute	9	
Nuisance	4		Mortgage Foreclosure:		
Premise Liability	112		Residential*	320	
Product Liability	10		Commercial*	11	
Slander/Libel/Defamation	5		Partition of Real Property*	14	
Other	111		Quiet Title*	9	
MASS TORT	0		Other*	15	
Asbestos	0		CIVIL APPEALS	470	17.0%
Tobacco	0		- Administrative Agencies		
Toxic Tort - DES	0		Board of Assessment*	60	
Toxic Tort - Implant	0		Board of Elections*	0	
Toxic Waste	0		Dept. of Transportation*	118	
Other	0		Zoning Board*	15	
DDOFFECIONAL LIADILITY			Statutory Appeal - Other*	7	
PROFESSIONAL LIABILITY	38	1.4%	Other*	270	
Dental	0		MISCELLANEOUS	0.4	0.00/
Legal	2			81	2.9%
Medical Malpractice	29		Common Law/	0	
Other	7		Statutory Arbitration*	0	
CONTRACT	1,113	40.3%	Declaratory Judgment*	10	
(does not include judgments)			Mandamus*	3	
Buyer Plaintiff	27		Non-Domestic Relations	00	
Debt Collection: Credit Card	471		Restraining Order*	23	
Debt Collection: Other	462		Quo Warranto*	1	
Employment Dispute:Discrimination	6		Replevin*	15	
Employment Dispute: Other	10		Other*	29	
Other	137		TOTAL DOOKETED OAGES	0.705	400.00/
Of the Docketed Cases:			TOTAL DOCKETED CASES:	2,765	100.0%
Pro Se Filings: 229 8.3%	Class	Action Suits:	1 <0.1% MDJ Appeals	: 26	6 9.6%

*Civil Other

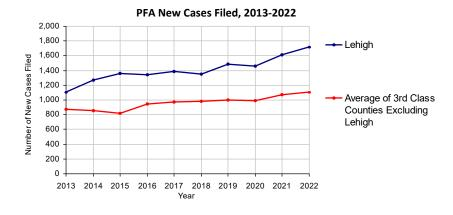
2022 Population estimate: 376,317

Class of County: 3rd

No. of Common Pleas Court Judgeships: 10



2022 Protection From Abuse	No. of Petitions	.
Cases Pending 1/1/2022	89	
New Cases Filed in 2022	1,723	
Of these, Petitions Requesting Temporary Orders: 1,723 (100.0%) Temporary Orders DENIED: 278 (16.1%), Temporary Orders GRANTED: 1,445 (83.9%)		
Cases Available for Processing	1,812	
Processed By:		
Temporary Order DENIED After Ex Parte Hearing and No Evidentiary Hearing Scheduled	121	7.0%
Temporary Order DISMISSED After Evidentiary Hearing and No Final Order Entered	248	14.3%
Final Order DENIED After Evidentiary Hearing Before a Judge or a Judicial Officer	1	0.1%
Final Order GRANTED After Evidentiary Hearing Before a Judge or a Judicial Officer	292	16.8%
Plaintiff Did Not Appear For Evidentiary Hearing	372	21.5%
Final Order by STIPULATION OR AGREEMENT Between the Parties	312	18.0%
Petition WITHDRAWN by Plaintiff	384	22.1%
TRANSFERRED to Another Jurisdiction	0	
Other	4	0.2%
Cases Processed	1,734	100.0%
Cases Pending 12/31/2022	78	



2022 Population estimate: 376,317

Class of County: 3rd

No. of Common Pleas Court Judgeships: 10

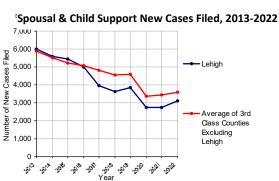


2022 Spousal & Child Support	No. of Petitions	3
Cases Pending 1/1/2022	602	
New Cases Filed in 2022	3,108	
Dockets Transferred In (+)	65	
Dockets Transferred Out (-)	72	
Cases Available for Processing	3,703	
Processed By:		
Judge	56	1.8%
Intake Officer	2,588	84.9%
Hearing Officer	403	13.2%
Other	0	
Cases Processed	3,047	100.0%
Cases Pending 12/31/2022	656	

Data provided by PACSES

2022 Paternity	No. of Cases	
Acknowledgements Filed:		
Non-Domestic Relations Section	516	83.0%
During Conference	98	15.8%
Non-Stipulated (post genetic test)	0	
Pre-Trial Conference	8	1.3%
Total	622	100.0%
Established:		
Stipulated by Genetic Tests	45	15.3%
Default - Father Failed to Appear	43	14.6%
Adjudication by Court Proceeding	0	
Out of State	206	70.1%
Total	294	100.0%
Cases Pending 12/31/2022	149	

Data provided by PACSES



DEFINITIONS:

ACKNOWLEDGEMENTS FILED:

NON-DOMESTIC RELATIONS SECTION: The voluntary Acknowledgement of Paternity by the alleged father. DURING CONFERENCE: The alleged father signed the Acknowledgement of Paternity-Waiver of Trial (PE-010) at the initial child support conference.

NON-STIPULATED (POST GENETIC TEST): The alleged father signed the Acknowledgement of Paternity-Waiver of Trial after genetic tests were conducted and resulted in the alleged father being determined to be the biological father. PRE-TRIAL CONFERENCE: The alleged father signed the Acknowledgement of Paternity-Waiver of Trial at the pre-trial conference.

ESTABLISHED:

STIPULATED BY GENETIC TESTS: The alleged father requested genetic tests and signed a stipulation that if the test results had a 99% or higher probability of paternity then the alleged father would be stipulated as the biological father of the child.

DEFAULT - FATHER FAILED TO APPEAR: The alleged father failed to appear after being served for either a support conference, hearing, or genetic test and a default paternity order was entered by the court.

ADJUDICATION BY COURT PROCEEDING: The alleged father was determined to be the biological father of the child through a court proceeding.

OUT OF STATE: Paternity was established in another state, "Out of state only".

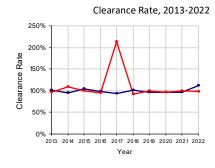
2022 Population Estimate: 376,317

Class of County: 3rd

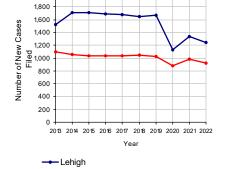
No. of Common Pleas Court Judgeships: 10



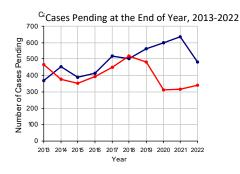
2022 Custody/Partial Custody/Visitation	No. of Petitions	
Cases Pending 1/1/2022	634	
New Cases Filed in 2022	1,239	
Cases Available for Processing	1,873	
Processed By:		
Judge	139	10.0%
Non-Judicial Officer	632	45.4%
Administrative Review/Purge	101	7.3%
Other	521	37.4%
Cases Processed	1,393	100.0%
Cases Pending 12/31/2022	480	







 Average of 3rd Class Counties Excluding Lehigh Note: Clearance Rate = Cases Processed / New Cases Filed



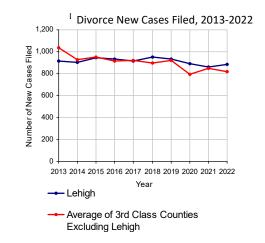
2022 Population estimate: 376,317

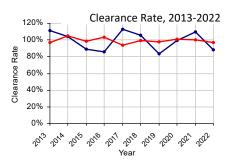
Class of County: 3rd

No. of Common Pleas Court Judgeships: 10

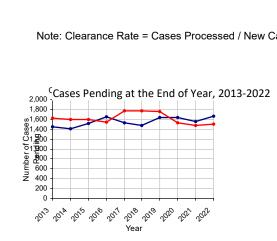


2022 Divorce	No. of Petitions	
Cases Pending 1/1/2022	1,562	
New Cases Filed in 2022	887	
Cases Available for Processing	2,449	
Processed By:		
Contested Before a Judge	1	0.1%
Contested Before a Non-Judicial Officer	103	13.2%
Uncontested	570	72.8%
Administrative Review/Purge	97	12.4%
Other	12	1.5%
Cases Processed	783	100.0%
Cases Pending 12/31/2022	1,666	





Note: Clearance Rate = Cases Processed / New Cases Filed



2022 Population estimate: 376,317

Class of County: 3rd

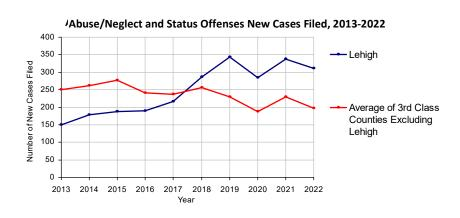
No. of Common Pleas Court Judgeships: 10



2022 Juvenile Dependency - Petitions Pending Adjudication

	Abuse/ Neglect	Status Offenses	Total
Cases Pending 1/1/2022	65	0	65
New Petitions Filed in 2022	308	3	311
Other	41	0	41
Total Petitions Available for Processing	414	3	417
Processed by:			
Adjudicated Dependent			
Judge	11	0	11
Juvenile Court Hearing Officer	171	2	173
Adjudicated NOT Dependent			
Judge	0	0	0
Juvenile Court Hearing Officer	7	0	7
Withdrawn/Dismissed/Transferred	135	0	135
Other	16	0	16
Total Petitions Processed	340	2	342
Cases Pending 12/31/2022	74	1	75

Data provided by CPCMS



Last Modified: August 30, 2023 Page 9

2022 Population estimate: 376,317

Class of County: 3rd

No. of Common Pleas Court Judgeships: 10



2022 Juvenile Dependency - Adjudicated Dependent Inventory

	Abuse/ Neglect		Status Offenses	Tota	al
Cases Pending 1/1/2022	380		0	38)
New Adjudicated Dependent Cases	182		2	18	4
Other	3		0	;	3
Total Adjudicated Dependent Cases	565		2	56	7
Court Supervision Terminated:					
Family Reunification	48	24.2%	0	4	3 24.2%
Adoption	34	17.2%	0	3.	4 17.2%
Placement with a Relative/Guardian	83	41.9%	0	8	3 41.9%
Aged Out	18	9.1%	0	1	9.1%
Other Permanency Outcomes*	9	4.5%	0	!	9 4.5%
Other**	6	3.0%	0		3.0%
Total Adjudicated Dependent Cases Terminated	198	100.0%	0	100.0% 19	3 100.0%
Cases Pending 12/31/2022	367		2	36	9

Data provided by CPCMS

Last Modified: August 30, 2023 Page 10

^{*} Other Permanency Outcomes include: adjudicated delinquent, death due to natural causes, emancipation, permanent living arrangement, and parent has come forward.

^{**} Other includes cases where court supervision is terminated due to transfer out of jurisdiction, withdrawal and administrative closure.

2022 Population estimate: 376,317

Class of County: 3rd

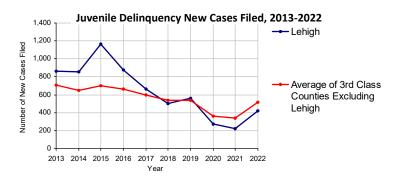
No. of Common Pleas Court Judgeships: 10



2022 Juvenile Delinquency - Cases Pending Disposition

Begin Pending	89
New Cases	423
Consent Decree Revoked	10
Informal Adjustment Program Revoked	0
Alternative Program Revoked	0
Warrant Returned	3
Other	106
Total Cases Available for Disposition	631
Warrant Issued	3
Disposed by:	
Adjudicated Delinquent by a Judge	102
Adjudicated Delinquent by a Juvenile	
Court Hearing Officer	86
Consent Decree Entered	133
Informal Adjustment Program Entered	34
Warned and Counseled (Pre-Petition)	5
Dismissed/Withdrawn/Transferred	69
Transferred to Criminal Court	0
Other	44
Total Cases Disposed	473
End Pending	155
D /	

Data provided by CPCMS



2022 Population: 376,317 Class of County: 3rd

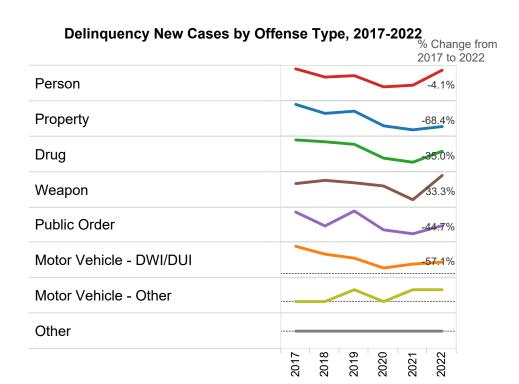
No. of Common Pleas Judgeships: 10



2022 Delinquency - New Cases by Offense Type

Case Type	Felony	Misdemeanor	Summary	Total	
Person	44	144	0	188	44.4%
Property	40	34	0	74	17.5%
Drug	2	65	0	67	15.8%
Weapon	1	39	0	40	9.5%
Public Order	3	44	0	47	11.1%
Motor Vehicle - DWI/DUI	0	6	0	6	1.4%
Motor Vehicle - Other	0	1	0	1	0.2%
Other	0	0	0	0	0.0%
Total	90	333	0	423	100.0%
	21.3%	78.7%	0.0%	100.0%	

Data provided by CPCMS



Last Modified: August 21, 2023

Page 12

2022 Population estimate: 376,317

Class of County: 3rd

No. of Common Pleas Court Judgeships: 10



2022 Juvenile Delinquency - Formal Dispositions

Begin Pending	169
Adjudicated Delinquent by a Judge	102
Adjudicated Delinquent by a Juvenile	0.0
Court Hearing Officer	86
Warrant Returned	1
Other	19
Total Adjudicated Delinquent Cases	377
Warrant Issued	1
Court Supervision Terminated:	
Conditions Satisfied	48
Compelling Reasons	89
Reached Age 21	3
Transferred to Another Juvenile Court	0
Other	22
Total Adjudicated Delinquent Cases	
Terminated	162
End Pending	214
(D) D : 1	

(R) - Revised

Data provided by CPCMS

Page 13

2022 Population estimate: 376,317

Class of County: 3rd

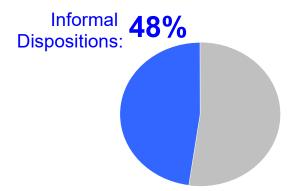
No. of Common Pleas Court Judgeships: 10



2022 Juvenile Delinquency - Informal Dispositions

Pending Consent Decrees	24
Pending Informal Adjustments	5
New Consent Decrees	133
New Informal Adjustments	26
Warrant Returned	0
Other	0
Cases Informally Disposed	188
Warrant Issued	0
Terminated by:	
Consent Decree Completed	55
Informal Adjustment Completed	21
Consent Decree Revoked	10
Informal Adjustment Program Revoked	0
Other	19
Total Informally Disposed Cases Terminated	105
End Pending	83
(D) Desired	

(R) - Revised Data provided by CPCMS



Delinquency Cases are disposed either formally, at a proceeding held before a judge or hearing officer, or informally without a proceeding. Informal dispositions include informal adjustments supervised by a juvenile probation officer; consent decrees agreed upon with the District Attorney after a petition is filed; or other prepetition process by the juvenile probation department.

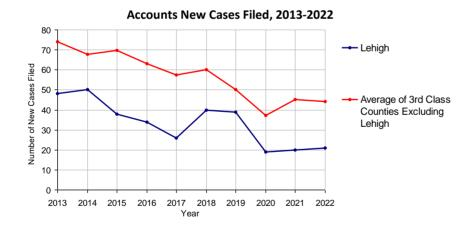
2022 Population estimate: 376,317

Class of County: 3rd

No. of Common Pleas Court Judgeships: 10



2022 Accounts	No. of Cases	
Cases Pending 1/1/2022	8	
New Cases Filed in 2022	21	
Cases Available for Processing	29	
Processed By:		
Contested before a Judge	1	4.3%
Contested before a Non-Judicial Officer	0	
Uncontested	17	73.9%
Other	5	21.7%
Cases Processed	23	100.0%
Cases Pending 12/31/2022	6	



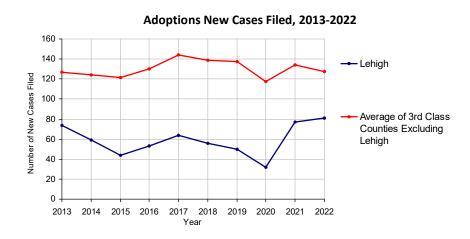
2022 Population estimate: 376,317

Class of County: 3rd

No. of Common Pleas Court Judgeships: 10



2022 Adoptions		No. of Cases	
Cases Pending 1/1/2022		7	
New Cases Filed in 2022		81	
Cases Available for Processing		88	
Processed By:			
Contested before a Judge	Granted	1	1.3%
	Denied	0	
Uncontested	Granted	72	94.7%
	Denied	0	
Other		3	3.9%
Cases Processed		76	100.0%
Cases Pending 12/31/2022		12	



2022 Population estimate: 376,317

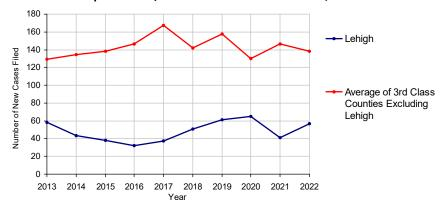
Class of County: 3rd

No. of Common Pleas Court Judgeships: 10



2022 Relinquishments/Terminations	No. of Cases	
Cases Pending 1/1/2022	3	
New Cases Filed in 2022	57	
Cases Available for Processing	60	
Processed By:		
Contested before a Judge	9	28.1%
Uncontested	18	56.3%
Other	5	15.6%
Cases Processed	32	100.0%
Cases Pending 12/31/2022	28	

Relinquishments/Terminations New Cases Filed, 2013-2022



2022 Population estimate: 376,317

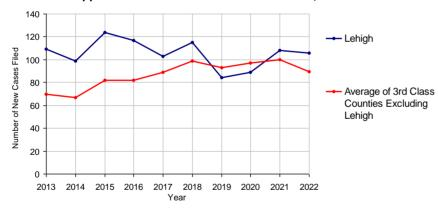
Class of County: 3rd

No. of Common Pleas Court Judgeships: 10



2022 Appointment of Guardians	No. of Cases	
Cases Pending 1/1/2022	17	
New Cases Filed in 2022	106	
Cases Available for Processing	123	
Processed By:		
Contested before a Judge	12	12.9%
Uncontested	65	69.9%
Other	16	17.2%
Cases Processed	93	100.0%
Cases Pending 12/31/2022	30	

Appointment of Guardians New Cases Filed, 2013-2022



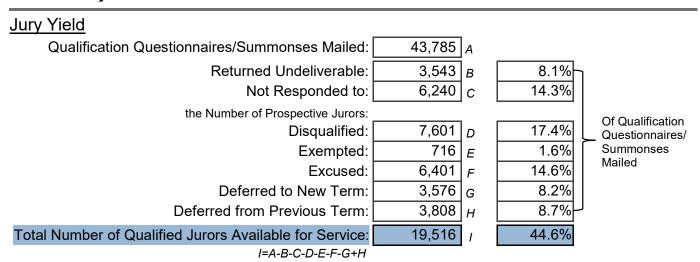
2022 Population estimate: 376,317

Class of County: 3rd

No. of Common Pleas Court Judgeships: 10



2022 Jury Yield and Utilization



Jury Utilization

the Number of Jurors:

	0.0=4
Reporting for Service:	3,651
Told Not to Report for Service:	15,641
Sent to Courtroom for Jury Selection (Voir Dire):	2,583
Impaneled or Sworn (jurors/alternates):	576
Removed for Cause/Hardship:	522
Removed by Peremptory Challenge:	518
N	4.4

Number of Jury Trials Started: 41
Pool Days: 52

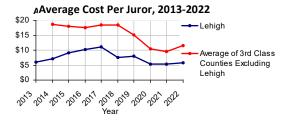
Zero Panel Days 13

18.7%
80.1%
70.7%
15.8%
Of Jurors Qualified and Available for Service

25.0% (Of Pool Days)

Jury Costs

Total Annual Budget for Juror Operations: \$248,186.00 JAverage Cost Per Juror: \$5.67 K = J/A



Last Modified: October 9, 2023 Page 19

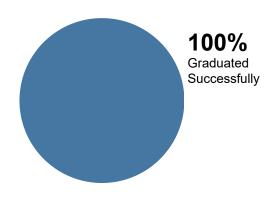
Page 20

2022 Problem Solving Courts

1 Discharges

8 Admissions

Of All Court Participants Discharged:



Adult Drug Court

8

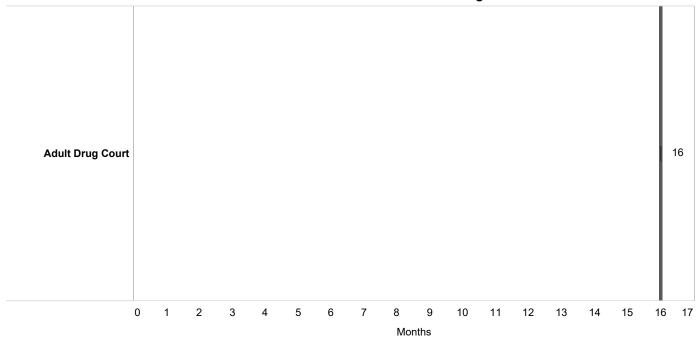
Discharge Reason

	Successfully Completed	Total Discharges
Adult Drug	1	1
Court	(100.0%)	(100.0%)

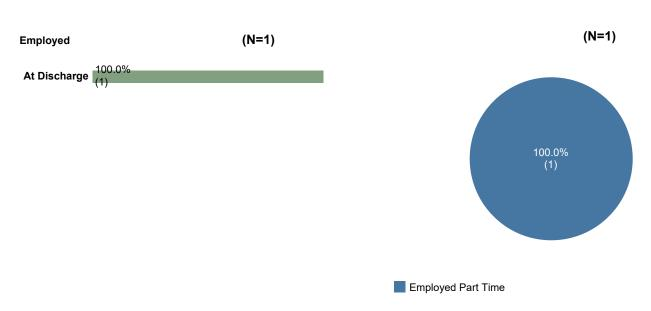
Last Modified: October 9, 2023

2022 Problem Solving Courts





Among successful graduates, there was a increase in employment.



Page 21

Last Modified: October 9, 2023

DEPARTMENT OF RESEARCH & STATISTICS

KIM NIEVES, PH.D.
DIRECTOR

ANDREW GINDER, MPA
ASSISTANT DIRECTOR

YAN LIU, M.S.
SENIOR STATISTICAL ANALYST

SASANKA ADIKARI, PH.D DATA SCIENTIST

AMANDA PEREIRA RESEARCH ASSISTANT