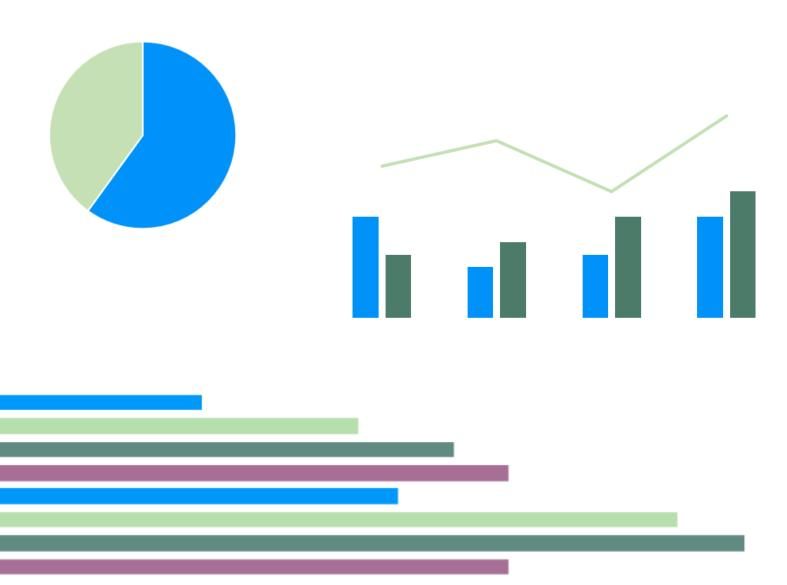
# 2022 McKean Court of Common Pleas Caseload Statistics for County





We are pleased to provide you with a copy of the 2022 County Caseload Display pages. They can also be viewed on the AOPC webpage at www.pacourts.us in the *News & Statistics* section under *Research & Statistics*.

Should you have any questions or comments, please do not hesitate to contact me at 717.231.3300.

Sincerely,

Sasanka Adikari, Ph.D.

**Data Scientist** 

Department of Research and Statistics

# **Table of Contents**

CPCMS Criminal	. Page 1
CPCMS Criminal - New Cases by Case Type	. Page 2
Civil	. Page 3
Civil - Docketed Cases Listed by Case Type	. Page 4
Protection From Abuse	. Page 5
Spousal & Child Support and Paternity	. Page 6
Custody/Partial Custody/Visitation	. Page 7
Divorce	. Page 8
Juvenile Dependency - Active Dependent Inventory	Page 9
Juvenile Dependency - Adjudicated Dependent Inventory	. Page 10
Juvenile Delinquency - Cases Pending Disposition	. Page 11
Juvenile Delinquency - New Cases by Case Type	. Page 12
Juvenile Delinquency - Formal Dispositions	. Page 13
Juvenile Delinquency - Informal Dispositions	. Page 14
Accounts	. Page 15
Adoptions	. Page 16
Relinquishments/Terminations	. Page 17
Appointment of Guardians	. Page 18
Jury Yield and Utilization	. Page 19

2022 Population estimate: 39,866

Class of County: 6th

No. of Common Pleas Court Judgeships: 2

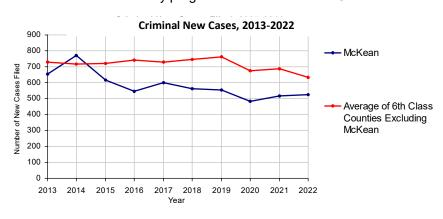


2022 Criminal	No. of Cases	
Cases Pending 1/1/2022	234	
New Cases Filed in 2022	523	
Reopened Cases	13	
Cases Available for Processing	770	
Processed by:		
Withdrawn/Dismissed	27	4.8%
Diversionary Disposition*	114	20.1%
Guilty Plea	370	65.3%
Non-Jury Trial	14	2.5%
Jury Trial	20	3.5%
Inactive	17	3.0%
Other	5	0.9%
Total Cases Processed	567	100.0%
Cases Pending 12/31/2022	203	
Cases Awaiting Sentencing	121	

Age of Pendi as of 12/3	•	es
0-60 Days	64	31.5%
61-120 Days	41	20.2%
121-180 Days	23	11.3%
181-240 Days	18	8.9%
241-300 Days	25	12.3%
301-360 Days	7	3.4%
Over 360 Days	25	12.3%
Total	203	100.0%

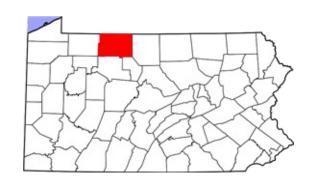
Data provided by CPCMS

<sup>\*</sup> Includes other diversionary programs such as Veterans Court.



2022 Population: 39,866 Class of County: 6th

No. of Common Pleas Judgeships: 2

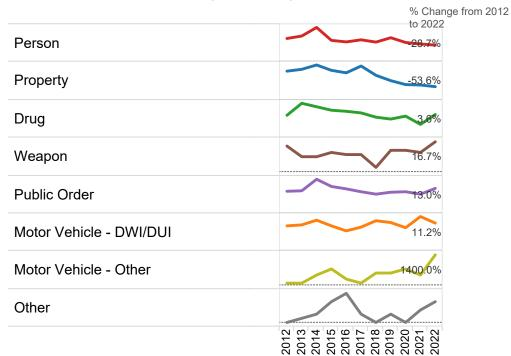


#### 2022 Criminal - New Cases by Offense Type

Case Type	Felony	Misdemeanor	Summary	Total	
Person	34	53	0	87	16.6%
Property	35	29	1	65	12.4%
Drug	33	53	0	86	16.4%
Weapon	7	6	1	14	2.7%
Public Order	21	31	0	52	9.9%
Motor Vehicle - DWI/DUI	4	194	1	199	38.0%
Motor Vehicle - Other	0	14	1	15	2.9%
Other	5	0	0	5	1.0%
Total	139	380	4	523	100.0%
	26.6%	72.7%	0.8%	100.0%	

Data provided by CPCMS

#### Criminal New Cases by Offense Type, 2012-2022



Last Modified: August 21, 2023

Page 2

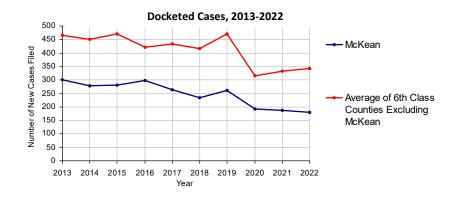
2022 Population estimate: 39,866

Class of County: 6th

No. of Common Pleas Court Judgeships: 2



2022 Civil	Civil Action	Other	Total			
Cases Pending 1/1/2022	107	58	165			
Docketed Cases	97	84	181			
Arbitration Appeals	0	0	0	A (D !!		
Transferred In	0	0	0	Age of Pendin	-	<del>)</del> S
Returned to Active	0	0	0	as of 12/31	-	
Cases Available for Processing	204	142	346	(Civil Action	Only)	
_				0-6 months	54	51.4%
Processed By:				7-12 months	18	17.1%
Default Judgments	34	23	57	13-18 months	17	16.2%
Cases Decided by Arbitration Boar	d 7	1	8	19-24 months	9	8.6%
Dispositive Motions	0	0	0	25-30 months	2	1.9%
Settlements	1	0	1	31-36 months	0	
Moved to Inactive Status	1	6	7	37-42 months	2	1.9%
Transferred/Withdrawn	1	2	3	43-48 months	2	1.9%
Dismissed/Discontinued	53	31	84	49-54 months	0	
Administrative Purge	0	0	0	55-60 months	0	
Other	2	11	13	61-66 months	1	1.0%
Jury Trial	0	0	0	67-72 months	0	
Non-Jury Trial	0	0	0	Over 72 months	0	
<b>Total Cases Processed</b>	99	74	173	Total	105	100.0%
Cases Pending 12/31/2022	105	68	173			



2022 Population estimate: 39,866

Class of County: 6th

No. of Common Pleas Court Judgeships: 2



#### 2022 Civil - Docketed Cases Listed by Case Type

TORT	20	11.0%	REAL PROPERTY	55	30.4%
(does not include mass tort)			Ejectment*	10	
Intentional	0		Eminent Domain/Condemnation*	0	
Malicious Prosecution	0		Ground Rent	0	
Motor Vehicle	11		Landlord/Tenant Dispute	0	
Nuisance	0		Mortgage Foreclosure:	J	
Premise Liability	5		Residential*	37	
Product Liability	1		Commercial*	7	
Slander/Libel/Defamation	0		Partition of Real Property*	0	
Other	3		Quiet Title*	0	
MASS TORT	0		Other*	1	
Asbestos	0		CIVIL APPEALS	17	9.4%
Tobacco	0		- Administrative Agencies		
Toxic Tort - DES	0		Board of Assessment*	0	
Toxic Tort - Implant	0		Board of Elections*		
Toxic Waste	0		Dept. of Transportation*	15	
Other	0		Zoning Board*	0	
PROFESSIONAL LIABILITY	3	1.7%	Statutory Appeal - Other*	0	
Dental	0	1.7 /0	Other*	2	
Legal	0		MISCELLANEOUS	12	6.6%
Medical Malpractice	3		Common Law/		
Other	0		Statutory Arbitration*	1	
CONTRACT			Declaratory Judgment*	2	
(does not include judgments)	74	40.9%	Mandamus*	0	
Buyer Plaintiff	2		Non-Domestic Relations		
Debt Collection: Credit Card	25		Restraining Order*	0	
Debt Collection: Other	42		Quo Warranto*	0	
Employment Dispute:Discrimination	0		Replevin*	1	
Employment Dispute: Other	1		Other*	8	
Other	4				
			TOTAL DOCKETED CASES:	181	100.0%
Of the Docketed Cases:					
Pro Se Filings: 13 7.2%	Class	Action Suits:	0 MDJ Appeals:	1	1 6.1%

<sup>\*</sup>Civil Other

2022 Population estimate: 39,866

Class of County: 6th

No. of Common Pleas Court Judgeships: 2



2022 Protection From Abuse	No. of Petitions	<b>.</b>
Cases Pending 1/1/2022	40	
New Cases Filed in 2022	88	
Of these, Petitions Requesting Temporary Orders: 88 (100.0%) Temporary Orders DENIED: 1 (1.1%), Temporary Orders GRANTED: 87 (98.9%)		
Cases Available for Processing	128	
Processed By:		
Temporary Order DENIED After Ex Parte Hearing and No Evidentiary Hearing Scheduled	0	
Temporary Order DISMISSED After Evidentiary Hearing and No Final Order Entered	0	
Final Order DENIED After Evidentiary Hearing Before a Judge or a Judicial Officer	1	1.2%
Final Order GRANTED After Evidentiary Hearing Before a Judge or a Judicial Officer	46	55.4%
Plaintiff Did Not Appear For Evidentiary Hearing	18	21.7%
Final Order by STIPULATION OR AGREEMENT Between the Parties	0	
Petition WITHDRAWN by Plaintiff	17	20.5%
TRANSFERRED to Another Jurisdiction	1	1.2%
Other	0	
Cases Processed	83	100.0%
Cases Pending 12/31/2022	45	



2022 Population estimate: 39,866

Class of County: 6th

No. of Common Pleas Court Judgeships: 2

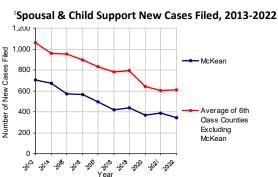


2022 Spousal & Child Support	No. of Petitions	<b>3</b>
Cases Pending 1/1/2022	115	
New Cases Filed in 2022	344	
Dockets Transferred In (+)	9	
Dockets Transferred Out (-)	7	
Cases Available for Processing	461	
Processed By:		
Judge	27	7.6%
Intake Officer	58	16.4%
Hearing Officer	267	75.6%
Other	1	0.3%
Cases Processed	353	100.0%
Cases Pending 12/31/2022	108	

Data provided by PACSES

2022 Paternity	No. of Cases	
Acknowledgements Filed:		
Non-Domestic Relations Section	38	77.6%
During Conference	3	6.1%
Non-Stipulated (post genetic test)	0	
Pre-Trial Conference	8	16.3%
Total	49	100.0%
Established:		
Stipulated by Genetic Tests	14	31.8%
Default - Father Failed to Appear	12	27.3%
Adjudication by Court Proceeding	0	
Out of State	18	40.9%
Total	44	100.0%
Cases Pending 12/31/2022	10	

Data provided by PACSES



#### **DEFINITIONS:**

#### **ACKNOWLEDGEMENTS FILED:**

NON-DOMESTIC RELATIONS SECTION: The voluntary Acknowledgement of Paternity by the alleged father. DURING CONFERENCE: The alleged father signed the Acknowledgement of Paternity-Waiver of Trial (PE-010) at the initial child support conference.

NON-STIPULATED (POST GENETIC TEST): The alleged father signed the Acknowledgement of Paternity-Waiver of Trial after genetic tests were conducted and resulted in the alleged father being determined to be the biological father. PRE-TRIAL CONFERENCE: The alleged father signed the Acknowledgement of Paternity-Waiver of Trial at the pre-trial conference.

#### **ESTABLISHED:**

STIPULATED BY GENETIC TESTS: The alleged father requested genetic tests and signed a stipulation that if the test results had a 99% or higher probability of paternity then the alleged father would be stipulated as the biological father of the child.

DEFAULT - FATHER FAILED TO APPEAR: The alleged father failed to appear after being served for either a support conference, hearing, or genetic test and a default paternity order was entered by the court.

ADJUDICATION BY COURT PROCEEDING: The alleged father was determined to be the biological father of the child through a court proceeding.

OUT OF STATE: Paternity was established in another state, "Out of state only".

2022 Population Estimate: 39,866

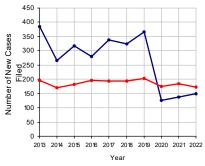
Class of County: 6th

No. of Common Pleas Court Judgeships: 2



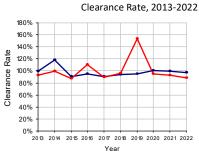
2022 Custody/Partial Custody/Visitation	No. of Petitions	
Cases Pending 1/1/2022	41	
New Cases Filed in 2022	149	
Cases Available for Processing	190	
Processed By:		
Judge	20	13.8%
Non-Judicial Officer	67	46.2%
Administrative Review/Purge	0	
Other	58	40.0%
Cases Processed	145	100.0%
Cases Pending 12/31/2022	45	



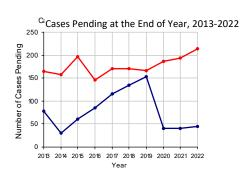


→ McKean

 Average of 6th Class Counties Excluding McKean



Note: Clearance Rate = Cases Processed / New Cases Filed



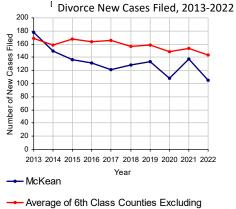
2022 Population estimate: 39,866

Class of County: 6th

No. of Common Pleas Court Judgeships: 2



2022 Divorce	No. of Petitions	
Cases Pending 1/1/2022	49	
New Cases Filed in 2022	105	
Cases Available for Processing	154	
Processed By:		
Contested Before a Judge	1	0.7%
Contested Before a Non-Judicial Officer	14	9.9%
Uncontested	97	68.3%
Administrative Review/Purge	0	
Other	30	21.1%
Cases Processed	142	100.0%
Cases Pending 12/31/2022	12	

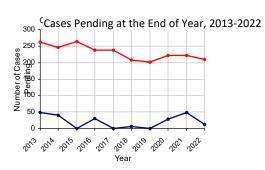


McKean

Last Modified: October 9, 2023



Note: Clearance Rate = Cases Processed / New Cases Filed



2022 Population estimate: 39,866

Class of County: 6th

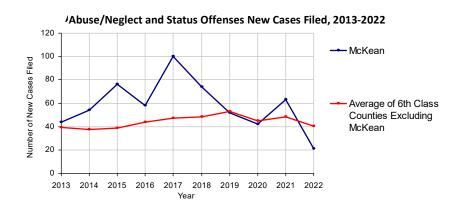
No. of Common Pleas Court Judgeships: 2



# 2022 Juvenile Dependency - Petitions Pending Adjudication

	Abuse/ Neglect	Status Offenses	Total
Cases Pending 1/1/2022	10	0	10
New Petitions Filed in 2022	21	0	21
Other	13	0	13
<b>Total Petitions Available for Processing</b>	44	0	44
Processed by:			
Adjudicated Dependent			
Judge	12	0	12
Juvenile Court Hearing Officer	15	0	15
Adjudicated NOT Dependent			
Judge	2	0	2
Juvenile Court Hearing Officer	0	0	0
Withdrawn/Dismissed/Transferred	6	0	6
Other	0	0	0
Total Petitions Processed	35	0	35
Cases Pending 12/31/2022	9	0	9

Data provided by CPCMS



Last Modified: August 30, 2023 Page 9

2022 Population estimate: 39,866

Class of County: 6th

No. of Common Pleas Court Judgeships: 2



#### 2022 Juvenile Dependency - Adjudicated Dependent Inventory

	Abuse/ Neglect		Status Offenses		Total	
Cases Pending 1/1/2022	87		9		96	
New Adjudicated Dependent Cases	27		0		27	
Other	0		0		0	
<b>Total Adjudicated Dependent Cases</b>	114		9		123	
Court Supervision Terminated:						
Family Reunification	17	33.3%	2	28.6%	19	32.8%
Adoption	19	37.3%	0		19	32.8%
Placement with a Relative/Guardian	10	19.6%	4	57.1%	14	24.1%
Aged Out	3	5.9%	1	14.3%	4	6.9%
Other Permanency Outcomes*	2	3.9%	0		2	3.4%
Other**	0		0		0	
Total Adjudicated Dependent Cases Terminated	51	100.0%	7	100.0%	58	100.0%
Cases Pending 12/31/2022	63		2		65	

Data provided by CPCMS

Last Modified: August 30, 2023 Page 10

<sup>\*</sup> Other Permanency Outcomes include: adjudicated delinquent, death due to natural causes, emancipation, permanent living arrangement, and parent has come forward.

<sup>\*\*</sup> Other includes cases where court supervision is terminated due to transfer out of jurisdiction, withdrawal and administrative closure.

2022 Population estimate: 39,866

Class of County: 6th

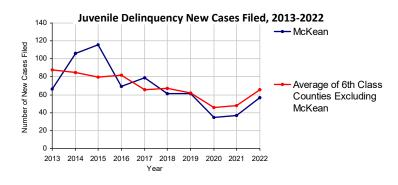
No. of Common Pleas Court Judgeships: 2



# 2022 Juvenile Delinquency - Cases Pending Disposition

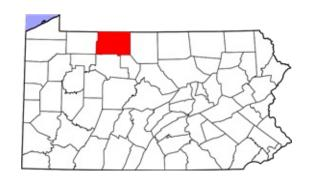
Begin Pending	9
New Cases	57
Consent Decree Revoked	0
Informal Adjustment Program Revoked	0
Alternative Program Revoked	0
Warrant Returned	0
Other	4
Total Cases Available for Disposition	70
Warrant Issued	0
Disposed by:	
Adjudicated Delinquent by a Judge	17
Adjudicated Delinquent by a Juvenile	0
Court Hearing Officer Consent Decree Entered	10
	18
Informal Adjustment Program Entered	5
Warned and Counseled (Pre-Petition)	0
Dismissed/Withdrawn/Transferred	1
Transferred to Criminal Court	0
Other	1
Total Cases Disposed	42
End Pending	28
D /	

Data provided by CPCMS



2022 Population: 39,866 Class of County: 6th

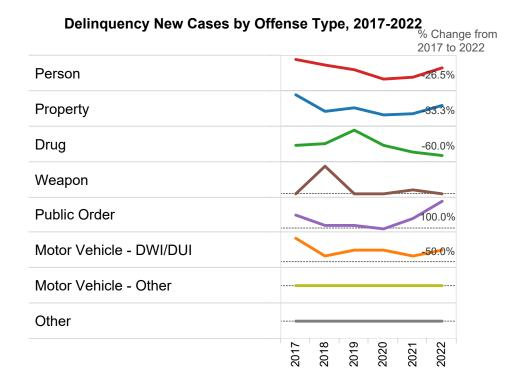
No. of Common Pleas Judgeships: 2



#### 2022 Delinquency - New Cases by Offense Type

Case Type	Felony	Misdemeanor	Summary	Total	
Person	5	19	1	25	43.9%
Property	9	9	0	18	31.6%
Drug	0	4	0	4	7.0%
Weapon	0	0	0	0	0.0%
Public Order	2	6	0	8	14.0%
Motor Vehicle - DWI/DUI	0	2	0	2	3.5%
Motor Vehicle - Other	0	0	0	0	0.0%
Other	0	0	0	0	0.0%
Total	16	40	1	57	100.0%
	28.1%	70.2%	1.8%	100.0%	

Data provided by CPCMS



Last Modified: August 21, 2023

Page 12

2022 Population estimate: 39,866

Class of County: 6th

No. of Common Pleas Court Judgeships: 2



# 2022 Juvenile Delinquency - Formal Dispositions

Begin Pending	24
Adjudicated Delinquent by a Judge	17
Adjudicated Delinquent by a Juvenile	0
Court Hearing Officer	0
Warrant Returned	0
Other	2
Total Adjudicated Delinquent Cases	43
Warrant Issued	0
Court Supervision Terminated:	
Conditions Satisfied	4
Compelling Reasons	0
Reached Age 21	0
Transferred to Another Juvenile Court	0
Other	2
Total Adjudicated Delinquent Cases	
Terminated	6
End Pending	37

(R) - Revised

Data provided by CPCMS

Page 13

2022 Population estimate: 39,866

Class of County: 6th

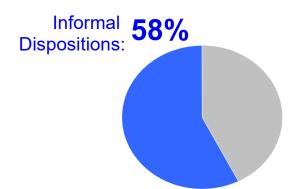
No. of Common Pleas Court Judgeships: 2



#### 2022 Juvenile Delinquency - Informal Dispositions

Pending Consent Decrees	12
Pending Informal Adjustments	4
New Consent Decrees	18
New Informal Adjustments	5
Warrant Returned	0
Other	1
Cases Informally Disposed	40
Warrant Issued	0
Terminated by:	
Consent Decree Completed	10
Informal Adjustment Completed	0
Consent Decree Revoked	0
Informal Adjustment Program Revoked	0
Other	8
Total Informally Disposed Cases Terminated	18
End Pending	22
(0) 0 : 1	

(R) - Revised Data provided by CPCMS



Delinquency Cases are disposed either formally, at a proceeding held before a judge or hearing officer, or informally without a proceeding. Informal dispositions include informal adjustments supervised by a juvenile probation officer; consent decrees agreed upon with the District Attorney after a petition is filed; or other prepetition process by the juvenile probation department.

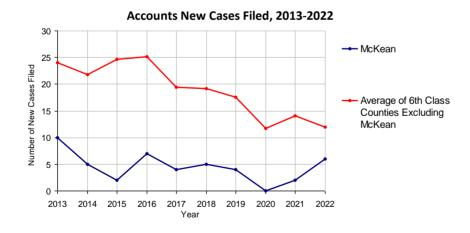
2022 Population estimate: 39,866

Class of County: 6th

No. of Common Pleas Court Judgeships: 2



2022 Accounts	No. of Cases	
Cases Pending 1/1/2022	0	
New Cases Filed in 2022	6	
Cases Available for Processing	6	
Processed By:		
Contested before a Judge	1	50.0%
Contested before a Non-Judicial Officer	0	
Uncontested	1	50.0%
Other	0	
Cases Processed	2	100.0%
Cases Pending 12/31/2022	4	



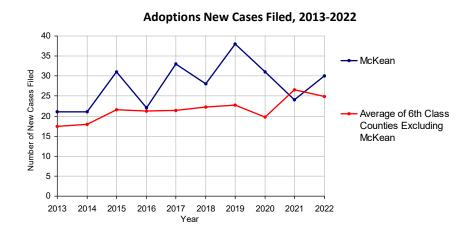
2022 Population estimate: 39,866

Class of County: 6th

No. of Common Pleas Court Judgeships: 2



2022 Adoptions		No. of Cases	
Cases Pending 1/1/2022		6	
New Cases Filed in 2022		30	
Cases Available for Processing		36	
Processed By:			
Contested before a Judge	Granted	1	3.6%
	Denied	0	
Uncontested	Granted	27	96.4%
	Denied	0	
Other		0	
Cases Processed		28	100.0%
Cases Pending 12/31/2022		8	



2022 Population estimate: 39,866

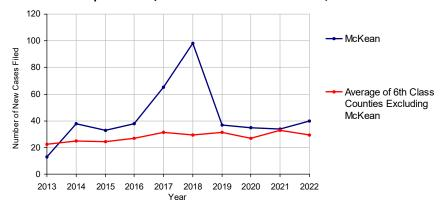
Class of County: 6th

No. of Common Pleas Court Judgeships: 2



2022 Relinquishments/Terminations	No. of Cases	
Cases Pending 1/1/2022	24	
New Cases Filed in 2022	40	
Cases Available for Processing	64	
Processed By:		
Contested before a Judge	0	
Uncontested	53	98.1%
Other	1	1.9%
Cases Processed	54	100.0%
Cases Pending 12/31/2022	10	

#### Relinquishments/Terminations New Cases Filed, 2013-2022



2022 Population estimate: 39,866

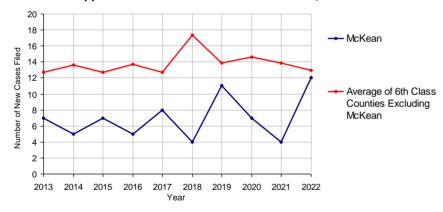
Class of County: 6th

No. of Common Pleas Court Judgeships: 2



2022 Appointment of Guardians	No. of Cases	
Cases Pending 1/1/2022	0	
New Cases Filed in 2022	12	
Cases Available for Processing	12	
Processed By:		
Contested before a Judge	0	
Uncontested	8	88.9%
Other	1	11.1%
Cases Processed	9	100.0%
Cases Pending 12/31/2022	3	

#### Appointment of Guardians New Cases Filed, 2013-2022



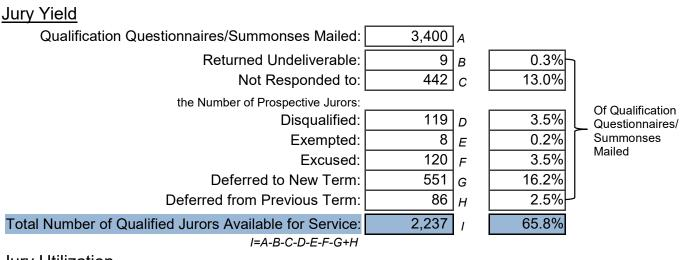
2022 Population estimate: 39,866

Class of County: 6th

No. of Common Pleas Court Judgeships: 2



#### 2022 Jury Yield and Utilization



#### **Jury Utilization**

the Number of Jurors:

Reporting for Service:	2,181
Told Not to Report for Service:	535
Sent to Courtroom for Jury Selection (Voir Dire):	1,786
Impaneled or Sworn (jurors/alternates):	321
Removed for Cause/Hardship:	405
Removed by Peremptory Challenge:	311

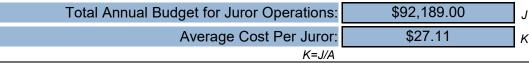
Number of Jury Trials Started: 23
Pool Days: 29

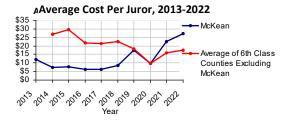
Zero Panel Days 6

97.5%	Of Jurors Qualified
23.9%	and Available
81.9%	Of Jurors Reporting
14.7%	for Service

20.7% (Of Pool Days)

#### **Jury Costs**





Last Modified: October 9, 2023 Page 19

#### DEPARTMENT OF RESEARCH & STATISTICS

KIM NIEVES, PH.D.
DIRECTOR

ANDREW GINDER, MPA
ASSISTANT DIRECTOR

YAN LIU, M.S.
SENIOR STATISTICAL ANALYST

SASANKA ADIKARI, PH.D DATA SCIENTIST

AMANDA PEREIRA RESEARCH ASSISTANT