





ANDREA B. TUOMINEN COURT ADMINISTRATOR OF PENNSYLVANIA



We are pleased to provide you with a copy of the 2022 County Caseload Display pages. They can also be viewed on the AOPC webpage at <u>www.pacourts.us</u> in the *News & Statistics* section under *Research & Statistics*.

Should you have any questions or comments, please do not hesitate to contact me at 717.231.3300.

Sincerely,

Sasanka Adikari, Ph.D. Data Scientist Department of Research and Statistics

Table of Contents

CPCMS Criminal	Page 1
CPCMS Criminal - New Cases by Case Type	Page 2
Civil	Page 3
Civil - Docketed Cases Listed by Case Type	Page 4
Protection From Abuse	Page 5
Spousal & Child Support and Paternity	Page 6
Custody/Partial Custody/Visitation	Page 7
Divorce	Page 8
Juvenile Dependency - Active Dependent Inventory	Page 9
Juvenile Dependency - Adjudicated Dependent Inventory	Page 10
Juvenile Delinquency - Cases Pending Disposition	Page 11
Juvenile Delinquency - New Cases by Case Type	Page 12
Juvenile Delinquency - Formal Dispositions	Page 13
Juvenile Delinquency - Informal Dispositions	Page 14
Accounts	Page 15
Adoptions	Page 16
Relinquishments/Terminations	Page 17
Appointment of Guardians	Page 18
Jury Yield and Utilization	Page 19
Problem Solving Courts	Pages 20-21

2022 Population estimate: 326,369 Class of County: 3rd No. of Common Pleas Court Judgeships: 10

2022 Criminal	No. of Cases	
Cases Pending 1/1/2022	2,422	
New Cases Filed in 2022	3,648	
Reopened Cases	536	
Cases Available for Processing	6,606	
Processed by:		
Withdrawn/Dismissed	194	4.3%
Diversionary Disposition*	627	13.8%
Guilty Plea	2,978	65.6%
Non-Jury Trial	27	0.6%
Jury Trial	38	0.8%
Inactive	573	12.6%
Other	100	2.2%
Total Cases Processed	4,537	100.0%
Cases Pending 12/31/2022	2,069	

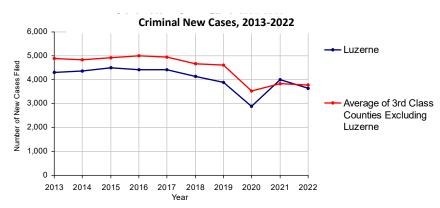


Age of Pend	•	es
as of 12/3	31/2022	
0-60 Days	585	28.3%
61-120 Days	375	18.1%
121-180 Days	276	13.3%
181-240 Days	198	9.6%
241-300 Days	146	7.1%
301-360 Days	83	4.0%
Over 360 Days	406	19.6%
Total	2,069	100.0%

Data provided by CPCMS

Cases Awaiting Sentencing

* Includes other diversionary programs such as Veterans Court.



663

2022 Population: 326,369 Class of County: 3rd No. of Common Pleas Judgeships: 10



2022 Criminal - New Cases by Offense Type

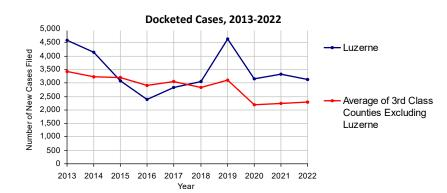
Case Type	Felony	Misdemeanor	Summary	Total	
Person	209	306	0	515	14.1%
Property	345	383	3	731	20.0%
Drug	190	427	0	617	16.9%
Weapon	84	46	0	130	3.6%
Public Order	131	356	2	489	13.4%
Motor Vehicle - DWI/DUI	49	1,054	0	1,103	30.2%
Motor Vehicle - Other	3	47	3	53	1.5%
Other	8	1	1	10	0.3%
Total	1,019	2,620	9	3,648	100.0%
	27.9%	71.8%	0.2%	100.0%	

Data provided by CPCMS

Criminal New Cases by Offense Type, 2012-2022 % Change from 2012 to 2022 11.7% Person Property 51.0% -0.8% Drug 225.0% Weapon Public Order 23.8% Motor Vehicle - DWI/DUI 11.8% Motor Vehicle - Other 381.8% Other 2012 2013 2015 2015 2016 2017 2018 2019 2020 2021 2021 2022 2022 Last Modified: August 21, 2023 Page 2



2022 Civil	Civil Action	Other	Total			
Cases Pending 1/1/2022	4,058	3,518	7,576			
Docketed Cases	1,835	1,289	3,124			
Arbitration Appeals	25	2	27			
Transferred In	0	0	0	Age of Pendi	•	es
Returned to Active	0	0	0	as of 12/3		
Cases Available for Processing	5,918	4,809	10,727	(Civil Actio	n Only)	
-	-,	,	- ,	0-6 months	931	24.8%
Processed By:				7-12 months	541	<mark>14.4%</mark>
Default Judgments	262	278	540	13-18 months	595	15.8%
Cases Decided by Arbitration Boar	d 84	13	97	19-24 months	455	12.1%
Dispositive Motions	0	0	0	25-30 months	396	10.5%
Settlements	101	0	101	31-36 months	305	8.1%
Moved to Inactive Status	0	0	0	37-42 months	170	4.5%
Transferred/Withdrawn	89	21	110	43-48 months	101	2.7%
Dismissed/Discontinued	970	409	1,379	49-54 months	72	1.9%
Administrative Purge	654	1,146	1,800	55-60 months	42	1.1%
Other	0	0	0	61-66 months	21	0.6%
Jury Trial	4	0	4	67-72 months	18	0.5%
Non-Jury Trial	0	0	0	Over 72 months	107	2.9%
Total Cases Processed	2,164	1,867	4,031	Total	3,754	100.0%
Cases Pending 12/31/2022	3,754	2,942	6,696			



2022 Population estimate: 326,369 Class of County: 3rd No. of Common Pleas Court Judgeships: 10



2022 Civil - Docketed Cases Listed by Case Type

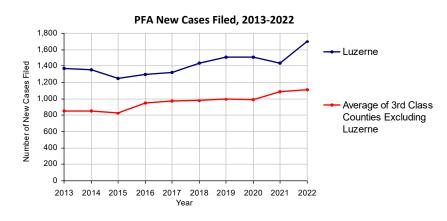
TORT(does not include mass tort)IntentionalMalicious ProsecutionMotor VehicleNuisancePremise LiabilityProduct LiabilitySlander/Libel/DefamationOtherMASS TORTAsbestosTobaccoToxic Tort - DESToxic Tort - ImplantToxic WasteOtherPROFESSIONAL LIABILITYDentalLegal	569 16 5 326 2 95 10 5 110 5 110 0 0 1 1 0 0 0	0.1%
Intentional Malicious Prosecution Motor Vehicle Nuisance Premise Liability Product Liability Slander/Libel/Defamation Other MASS TORT Asbestos Tobacco Toxic Tort - DES Toxic Tort - DES Toxic Tort - Implant Toxic Waste Other PROFESSIONAL LIABILITY Dental	5 326 2 95 10 5 110 4 0 0 1 0	0.1%
Malicious ProsecutionMotor VehicleNuisancePremise LiabilityProduct LiabilitySlander/Libel/DefamationOtherMASS TORTAsbestosTobaccoToxic Tort - DESToxic Tort - ImplantToxic WasteOther	5 326 2 95 10 5 110 4 0 0 1 0	0.1%
Motor Vehicle Nuisance Premise Liability Product Liability Slander/Libel/Defamation Other MASS TORT Asbestos Tobacco Toxic Tort - DES Toxic Tort - Implant Toxic Waste Other PROFESSIONAL LIABILITY Dental	326 2 95 10 5 110 4 0 0 1 0	0.1%
Nuisance Premise Liability Product Liability Slander/Libel/Defamation Other MASS TORT Asbestos Tobacco Toxic Tort - DES Toxic Tort - Implant Toxic Waste Other PROFESSIONAL LIABILITY Dental	2 95 10 5 110 4 0 0 1 0	0.1%
Premise Liability Product Liability Slander/Libel/Defamation Other MASS TORT Asbestos Tobacco Toxic Tort - DES Toxic Tort - Implant Toxic Waste Other PROFESSIONAL LIABILITY Dental	95 10 5 110 4 0 0 1 0	0.1%
Product Liability Slander/Libel/Defamation Other MASS TORT Asbestos Tobacco Toxic Tort - DES Toxic Tort - Implant Toxic Waste Other PROFESSIONAL LIABILITY Dental	10 5 110 4 0 0 1 1 0	0.1%
Slander/Libel/Defamation Other MASS TORT Asbestos Tobacco Toxic Tort - DES Toxic Tort - Implant Toxic Waste Other PROFESSIONAL LIABILITY Dental	5 110 4 0 0 1 1 0	0.1%
Other MASS TORT Asbestos Tobacco Toxic Tort - DES Toxic Tort - Implant Toxic Waste Other PROFESSIONAL LIABILITY Dental	110 4 0 0 1 1 0	0.1%
MASS TORT Asbestos Tobacco Toxic Tort - DES Toxic Tort - Implant Toxic Waste Other PROFESSIONAL LIABILITY Dental	4 0 0 1 0	0.1%
Asbestos Tobacco Toxic Tort - DES Toxic Tort - Implant Toxic Waste Other PROFESSIONAL LIABILITY Dental	0 0 1 0	0.1%
Tobacco Toxic Tort - DES Toxic Tort - Implant Toxic Waste Other PROFESSIONAL LIABILITY Dental	0 1 0	
Toxic Tort - DES Toxic Tort - Implant Toxic Waste Other PROFESSIONAL LIABILITY Dental	1 0	
Toxic Tort - Implant Toxic Waste Other PROFESSIONAL LIABILITY Dental	0	
Toxic Waste Other PROFESSIONAL LIABILITY Dental		
Other PROFESSIONAL LIABILITY Dental	0	
PROFESSIONAL LIABILITY Dental		
Dental	3	
	63	2.0%
Legal	2	
	4	
Medical Malpractice	53	
Other	4	
CONTRACT	1,018	32.6%
(does not include judgments)		
Buyer Plaintiff	26	
Debt Collection: Credit Card	<mark>486</mark>	
Debt Collection: Other	360	
Employment Dispute:Discrimination	2	
Employment Dispute: Other	10	
Other	<mark>134</mark>	
Of the Docketed Cases:		
Pro Se Filings: 409 13.1%		Action S

REAL PROPERTY	1,078	34.5%
Ejectment*	37	
Eminent Domain/Condemnation*	8	
Ground Rent	0	
Landlord/Tenant Dispute	<mark>181</mark>	
Mortgage Foreclosure:		
Residential*	391	
Commercial*	8	
Partition of Real Property*	11	
Quiet Title*	89	
Other*	<mark>353</mark>	
CIVIL APPEALS	271	8.7%
- Administrative Agencies		
Board of Assessment*	39	
Board of Elections*	3	
Dept. of Transportation*	155	
Zoning Board*	<mark>15</mark>	
Statutory Appeal - Other*	3	
Other*	<mark>56</mark>	
MISCELLANEOUS	121	3.9%
Common Law/		
Statutory Arbitration*	0	
Declaratory Judgment*	12	
Mandamus*	5	
Non-Domestic Relations		
Restraining Order*	0	
Quo Warranto*	0	
Replevin*	<mark>15</mark>	
Other*	89	
TOTAL DOCKETED CASES:	3,124	100.0%
1 <0.1% MDJ Appeals:	31	3 10.0%

*Civil Other

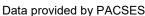


2022 Protection From Abuse	No. of Petitions	;
Cases Pending 1/1/2022	0	
New Cases Filed in 2022	1,706	
Of these, Petitions Requesting Temporary Orders: 1,706 (100.0%) Temporary Orders DENIED: 194 (11.4%), Temporary Orders GRANTED: 1,512 (88.6%)		
Cases Available for Processing	1,706	
Processed By:		
Temporary Order DENIED After Ex Parte Hearing and No Evidentiary Hearing Scheduled	32	2.0%
Temporary Order DISMISSED After Evidentiary Hearing and No Final Order Entered	0	
Final Order DENIED After Evidentiary Hearing Before a Judge or a Judicial Officer	132	8.3%
Final Order GRANTED After Evidentiary Hearing Before a Judge or a Judicial Officer	307	19.2%
Plaintiff Did Not Appear For Evidentiary Hearing	325	20.3%
Final Order by STIPULATION OR AGREEMENT Between the Parties	421	26.3%
Petition WITHDRAWN by Plaintiff	376	23.5%
TRANSFERRED to Another Jurisdiction	0	
Other	7	0.4%
Cases Processed	1,600	100.0%
Cases Pending 12/31/2022	106	



2022 Population estimate: 326,369 Class of County: 3rd No. of Common Pleas Court Judgeships: 10

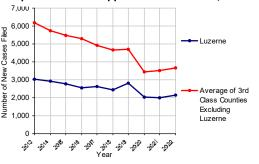
No. of 22 Spousal & Child Support Petitions	
ses Pending 1/1/2022 562	
w Cases Filed in 2022 2,144	
ckets Transferred In (+) 35	
ckets Transferred Out (-) 21	
ses Available for Processing 2,720	
cessed By:	
Judge 46 2.	0%
Intake Officer 2,183 96.	3%
Hearing Officer 38 1.	7%
Other 0	
ses Processed 2,267 <i>100.</i>	0%
ses Pending 12/31/2022 453	
ses Pending 12/31/2022 453	



2022 Paternity	No. of Cases	
Acknowledgements Filed:		
Non-Domestic Relations Section	471	88.4%
During Conference	59	11.1%
Non-Stipulated (post genetic test)	3	0.6%
Pre-Trial Conference	0	
Total	533	100.0%
Established:		
Stipulated by Genetic Tests	47	21.4%
Default - Father Failed to Appear	20	9.1%
Adjudication by Court Proceeding	0	
Out of State	153	69.5%
Total	220	100.0%
Cases Pending 12/31/2022	139	

Pittsburgh Phitsburgh Philadelphi

Spousal & Child Support New Cases Filed, 2013-2022



DEFINITIONS:

ACKNOWLEDGEMENTS FILED:

NON-DOMESTIC RELATIONS SECTION: The voluntary Acknowledgement of Paternity by the alleged father. DURING CONFERENCE: The alleged father signed the Acknowledgement of Paternity-Waiver of Trial (PE-010) at the initial child support conference.

NON-STIPULATED (POST GENETIC TEST): The alleged father signed the Acknowledgement of Paternity-Waiver of Trial after genetic tests were conducted and resulted in the alleged father being determined to be the biological father. PRE-TRIAL CONFERENCE: The alleged father signed the Acknowledgement of Paternity-Waiver of Trial at the pre-trial conference.

ESTABLISHED:

STIPULATED BY GENETIC TESTS: The alleged father requested genetic tests and signed a stipulation that if the test results had a 99% or higher probability of paternity then the alleged father would be stipulated as the biological father of the child.

DEFAULT - FATHER FAILED TO APPEAR: The alleged father failed to appear after being served for either a support conference, hearing, or genetic test and a default paternity order was entered by the court.

ADJUDICATION BY COURT PROCEEDING: The alleged father was determined to be the biological father of the child through a court proceeding.

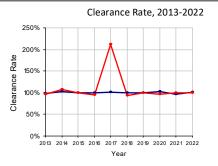
OUT OF STATE: Paternity was established in another state, "Out of state only".

Data provided by PACSES

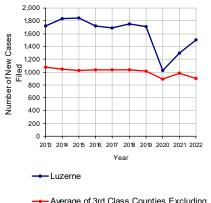
2022 Population Estimate: 326,369 Class of County: 3rd No. of Common Pleas Court Judgeships: 10



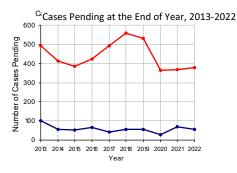
2022 Custody/Partial Custody/Visitation	No. of Petitions	
Cases Pending 1/1/2022	68	
New Cases Filed in 2022	1,498	
Cases Available for Processing	1,566	
Processed By:		
Judge	422	27.9%
Non-Judicial Officer	1,088	72.1%
Administrative Review/Purge	0	
Other	0	
Cases Processed	1,510	100.0%
Cases Pending 12/31/2022	56	



^C Custody/Partial Custody/Visitation New Cases Filed, 2013-2022



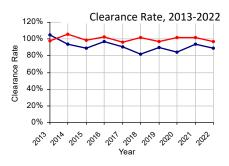
 Average of 3rd Class Counties Excluding Luzerne Note: Clearance Rate = Cases Processed / New Cases Filed



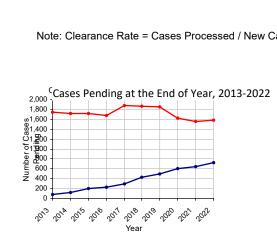
2022 Population estimate: 326,369 Class of County: 3rd No. of Common Pleas Court Judgeships: 10

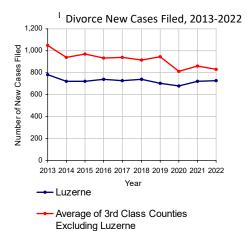


2022 Divorce	No. of Petitions	
Cases Pending 1/1/2022	651	
New Cases Filed in 2022	727	
Cases Available for Processing	1,378	
Processed By:		
Contested Before a Judge	0	
Contested Before a Non-Judicial Officer	81	12.5%
Uncontested	566	87.5%
Administrative Review/Purge	0	
Other	0	
Cases Processed	647	100.0%
Cases Pending 12/31/2022	731	



Note: Clearance Rate = Cases Processed / New Cases Filed





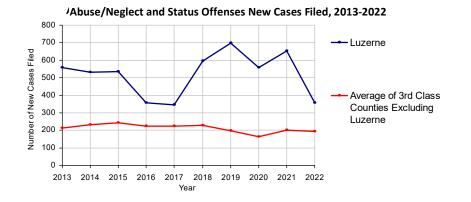
2022 Population estimate: 326,369 Class of County: 3rd No. of Common Pleas Court Judgeships: 10



2022 Juvenile Dependency - Petitions Pending Adjudication

	Abuse/ Neglect	Status Offenses	Total
Cases Pending 1/1/2022	28	72	100
New Petitions Filed in 2022	272	86	358
Other	73	35	108
Total Petitions Available for Processing	373	193	566
Processed by:			
Adjudicated Dependent			
Judge	25	5	30
Juvenile Court Hearing Officer	221	66	287
Adjudicated NOT Dependent			
Judge	3	0	3
Juvenile Court Hearing Officer	19	10	29
Withdrawn/Dismissed/Transferred	59	78	137
Other	17	8	25
Total Petitions Processed	344	167	511
Cases Pending 12/31/2022	29	26	55

Data provided by CPCMS



2022 Population estimate: 326,369 Class of County: 3rd No. of Common Pleas Court Judgeships: 10



2022 Juvenile Dependency - Adjudicated Dependent Inventory

	Abuse/ Neglect		Status Offenses	;	Total	
Cases Pending 1/1/2022	790		83		873	
New Adjudicated Dependent Cases	246		71		317	
Other	0		0		0	
Total Adjudicated Dependent Cases	1,036		154		1,190	
Court Supervision Terminated:						
Family Reunification	82	16.2%	5	5.8%	87	14.7%
Adoption	75	14.8%	0		75	12.7%
Placement with a Relative/Guardian	322	63.6%	74	86.0%	396	66.9%
Aged Out	13	2.6%	7	8.1%	20	3.4%
Other Permanency Outcomes*	4	0.8%	0		4	0.7%
Other**	10	2.0%	0		10	1.7%
Total Adjudicated Dependent Cases Terminated	506	100.0%	86	100.0%	592	100.0%
Cases Pending 12/31/2022	530		68		598	

Data provided by CPCMS

* Other Permanency Outcomes include: adjudicated delinquent, death due to natural causes, emancipation, permanent living arrangement, and parent has come forward.

** Other includes cases where court supervision is terminated due to transfer out of jurisdiction, withdrawal and administrative closure.

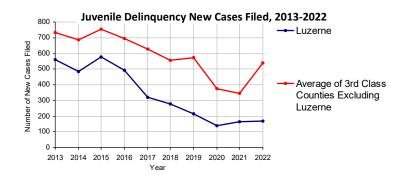
2022 Population estimate: 326,369 Class of County: 3rd No. of Common Pleas Court Judgeships: 10



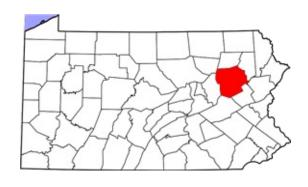
2022 Juvenile Delinquency - Cases Pending Disposition

Begin Pending	102
New Cases	167
Consent Decree Revoked	0
Informal Adjustment Program Revoked	1
Alternative Program Revoked	0
Warrant Returned	2
Other	32
Total Cases Available for Disposition	304
Warrant Issued	16
Disposed by:	
Adjudicated Delinquent by a Judge	56
Adjudicated Delinquent by a Juvenile Court Hearing Officer	0
Consent Decree Entered	42
Informal Adjustment Program Entered	52
Warned and Counseled (Pre-Petition)	9
Dismissed/Withdrawn/Transferred	25
Transferred to Criminal Court	0
Other	12
Total Cases Disposed	196
End Pending	92

Data provided by CPCMS



2022 Population: 326,369 Class of County: 3rd No. of Common Pleas Judgeships: 10



2022 Delinquency - New Cases by Offense Type

Case Type	Felony	Misdemeanor	Summary	Total	
Person	17	65	0	82	49.1%
Property	35	11	0	46	27.5%
Drug	0	5	0	5	3.0%
Weapon	1	10	0	11	6.6%
Public Order	4	14	0	18	10.8%
Motor Vehicle - DWI/DUI	0	5	0	5	3.0%
Motor Vehicle - Other	0	0	0	0	0.0%
Other	0	0	0	0	0.0%
Total	57	110	0	167	100.0%
	34.1%	65.9%	0.0%	100.0%	

Data provided by CPCMS

Delinquency New Cases b	y Offense Type, 2017-2022 % Char 2017 to
Person	-32.2%
Property	-51.6%
Drug	-88.9%
Weapon	-15.4%
Public Order	57.1%
Motor Vehicle - DWI/DUI	0.0%
Motor Vehicle - Other	-100.0%
Other	
	2017 2018 2019 2020 2021 2022

2022 Population estimate: 326,369 Class of County: 3rd No. of Common Pleas Court Judgeships: 10



2022 Juvenile Delinquency - Formal Dispositions

Begin Pending	71
Adjudicated Delinquent by a Judge	56
Adjudicated Delinquent by a Juvenile Court Hearing Officer	0
Warrant Returned	15
Other	3
Total Adjudicated Delinquent Cases	145
Warrant Issued	15
Court Supervision Terminated:	
Conditions Satisfied	22
Compelling Reasons	4
Reached Age 21	3
Transferred to Another Juvenile Court	2
Other	6
Total Adjudicated Delinquent Cases Terminated	37
End Pending	93

(R) - Revised Data provided by CPCMS

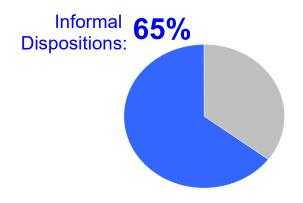
2022 Population estimate: 326,369 Class of County: 3rd No. of Common Pleas Court Judgeships: 10



2022 Juvenile Delinquency - Informal Dispositions

Pending Consent Decrees	21
Pending Informal Adjustments	18
New Consent Decrees	42
New Informal Adjustments	52
Warrant Returned	9
Other	11
Cases Informally Disposed	153
Warrant Issued	10
Terminated by:	
Consent Decree Completed	15
Informal Adjustment Completed	38
Consent Decree Revoked	0
Informal Adjustment Program Revoked	1
Other	24
Total Informally Disposed Cases Terminated	78
End Pending	65

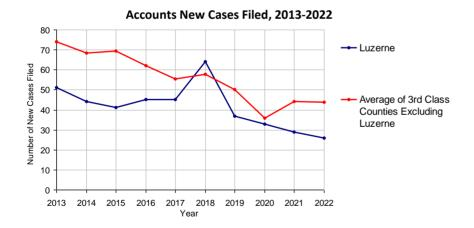
(R) - Revised Data provided by CPCMS



Delinquency Cases are disposed either formally, at a proceeding held before a judge or hearing officer, or informally without a proceeding. Informal dispositions include informal adjustments supervised by a juvenile probation officer; consent decrees agreed upon with the District Attorney after a petition is filed; or other prepetition process by the juvenile probation department.

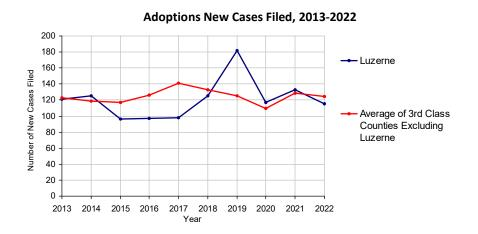


2022 Accounts	No. of Cases	
Cases Pending 1/1/2022	1	
New Cases Filed in 2022	26	
Cases Available for Processing	27	
Processed By:		
Contested before a Judge	4	15.4%
Contested before a Non-Judicial Officer	0	
Uncontested	22	84.6%
Other	0	
Cases Processed	26	100.0%
Cases Pending 12/31/2022	1	



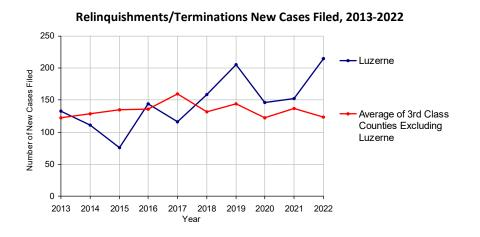


2022 Adoptions		No. of Cases	
Cases Pending 1/1/2022		65	
New Cases Filed in 2022		115	
Cases Available for Processing		180	
Processed By:			
Contested before a Judge	Granted	0	
	Denied	0	
Uncontested	Granted	123	99.2%
	Denied	0	
Other		1	0.8%
Cases Processed		124	100.0%
Cases Pending 12/31/2022		56	



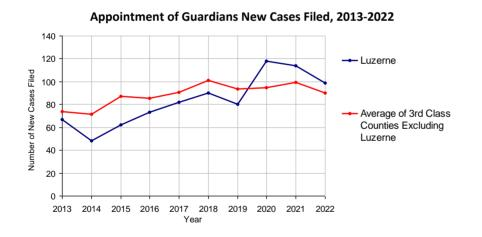


2022 Relinquishments/Terminations	No. of Cases	
Cases Pending 1/1/2022	281	
New Cases Filed in 2022	215	
Cases Available for Processing	496	
Processed By:		
Contested before a Judge	140	89.7%
Uncontested	2	1.3%
Other	14	9.0%
Cases Processed	156	100.0%
Cases Pending 12/31/2022	340	





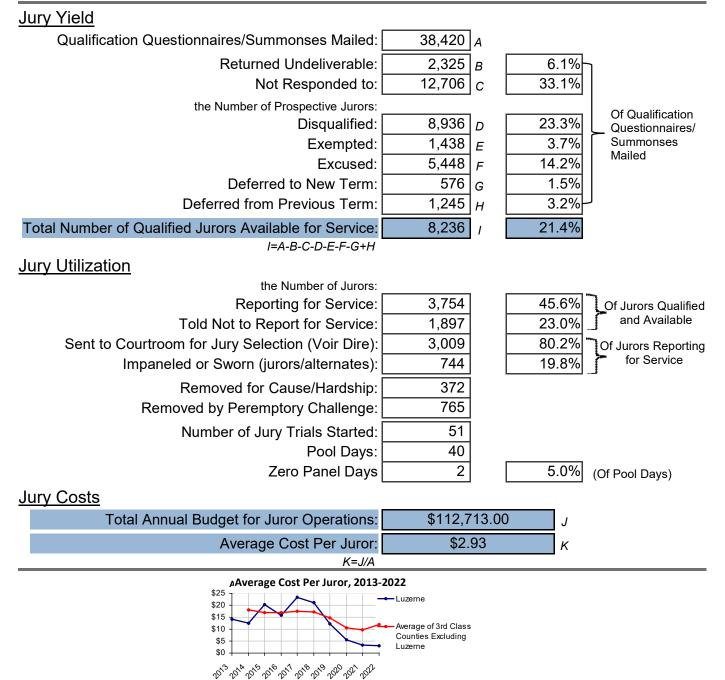
2022 Appointment of Guardians	No. of Cases	
Cases Pending 1/1/2022	43	
New Cases Filed in 2022	99	
Cases Available for Processing	142	
Processed By:		
Contested before a Judge	38	32.2%
Uncontested	20	16.9%
Other	60	50.8%
Cases Processed	118	100.0%
Cases Pending 12/31/2022	24	



2022 Population estimate: 326,369 Class of County: 3rd No. of Common Pleas Court Judgeships: 10



2022 Jury Yield and Utilization

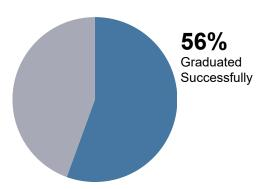


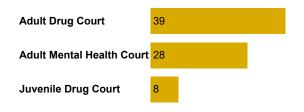
Year

2022 Problem Solving Courts

36 Discharges

Of All Court Participants Discharged:



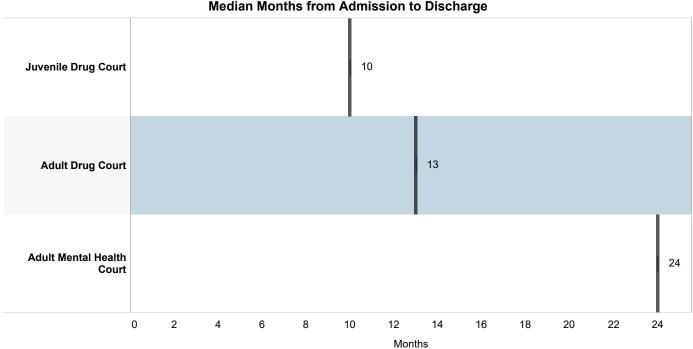


75 Admissions

Discharge Reason

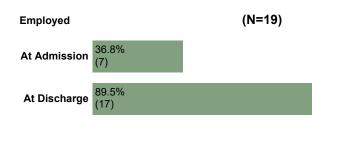
	Successfully Completed	Unsuccessful /Non-Compliant	Unsuccessful /Absconded	Other	Total Discharges
Adult Dru Cou	0	11 (50.0%)	1 (4.5%)		22 (100.0%)
Adult Ment Health Cou		2 (16.7%)		2 (16.7%)	12 (100.0%)
Juvenile Dru Cou					2 (100.0%)

2022 Problem Solving Courts



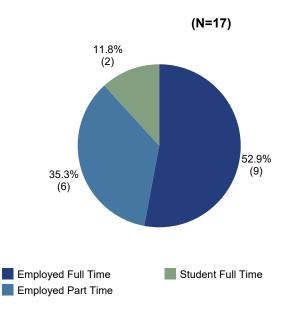
Median Months from Admission to Discharge

Among successful graduates, there was a 143% increase in employment.



8% (3) of all participants have improved in education level at discharge.

53% of the employed successful graduates were employed full time:



DEPARTMENT OF RESEARCH & STATISTICS

KIM NIEVES, PH.D. DIRECTOR

ANDREW GINDER, MPA ASSISTANT DIRECTOR

YAN LIU, M.S. SENIOR STATISTICAL ANALYST

SASANKA ADIKARI, PH.D DATA SCIENTIST

AMANDA PEREIRA RESEARCH ASSISTANT