2022 Lycoming Court of Common Pleas Caseload Statistics for County





We are pleased to provide you with a copy of the 2022 County Caseload Display pages. They can also be viewed on the AOPC webpage at www.pacourts.us in the *News & Statistics* section under *Research & Statistics*.

Should you have any questions or comments, please do not hesitate to contact me at 717.231.3300.

Sincerely,

Sasanka Adikari, Ph.D.

Data Scientist

Department of Research and Statistics

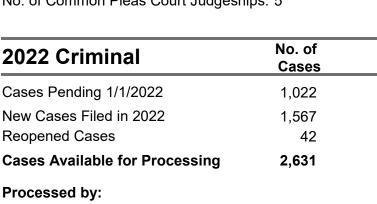
Table of Contents

CPCMS Criminal	Page 1
CPCMS Criminal - New Cases by Case Type	Page 2
Civil	Page 3
Civil - Docketed Cases Listed by Case Type	Page 4
Protection From Abuse	Page 5
Spousal & Child Support and Paternity	Page 6
Custody/Partial Custody/Visitation	Page 7
Divorce	Page 8
Juvenile Dependency - Active Dependent Inventory	Page 9
Juvenile Dependency - Adjudicated Dependent Inventory	Page 10
Juvenile Delinquency - Cases Pending Disposition	Page 11
Juvenile Delinquency - New Cases by Case Type	Page 12
Juvenile Delinquency - Formal Dispositions	Page 13
Juvenile Delinquency - Informal Dispositions	Page 14
Accounts	Page 15
Adoptions	Page 16
Relinquishments/Terminations	Page 17
Appointment of Guardians	Page 18
Jury Yield and Utilization	Page 19
Problem Solving Courts	Pages 20-2

2022 Population estimate: 113,104

Class of County: 5th

No. of Common Pleas Court Judgeships: 5

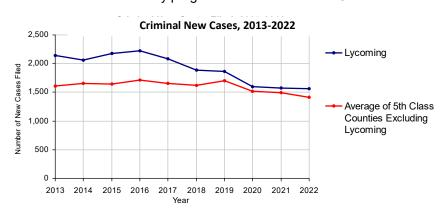


Total Cases Processed	1 705	100.0%
Other	10	0.6%
Inactive	22	1.3%
Jury Trial	20	1.2%
Non-Jury Trial	4	0.2%
Guilty Plea	1,249	73.3%
Diversionary Disposition*	230	13.5%
Withdrawn/Dismissed	170	10.0%

Cases Pending 12/31/2022	926		
Cases Awaiting Sentencing	157		

Data provided by CPCMS

^{*} Includes other diversionary programs such as Veterans Court.





Age of Pendas of 12/	•	es
0-60 Days	224	24.2%
61-120 Days	143	15.4%
121-180 Days	106	11.4%
181-240 Days	84	9.1%
241-300 Days	87	9.4%
301-360 Days	56	6.0%
Over 360 Days	226	24.4%
Total	926	100.0%

2022 Population: 113,104 Class of County: 5th

No. of Common Pleas Judgeships: 5

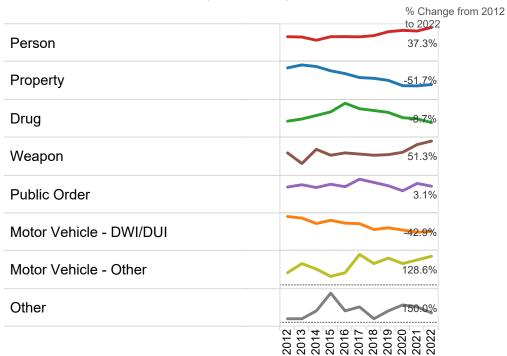


2022 Criminal - New Cases by Offense Type

Case Type	Felony	Misdemeanor	Summary	Total	
Person	146	167	0	313	20.0%
Property	142	132	2	276	17.6%
Drug	202	113	0	315	20.1%
Weapon	51	8	0	59	3.8%
Public Order	63	101	2	166	10.6%
Motor Vehicle - DWI/DUI	20	397	0	417	26.6%
Motor Vehicle - Other	0	16	0	16	1.0%
Other	5	0	0	5	0.3%
Total	629	934	4	1,567	100.0%
	40.1%	59.6%	0.3%	100.0%	

Data provided by CPCMS

Criminal New Cases by Offense Type, 2012-2022



Last Modified: August 21, 2023

Page 2

2022 Population estimate: 113,104

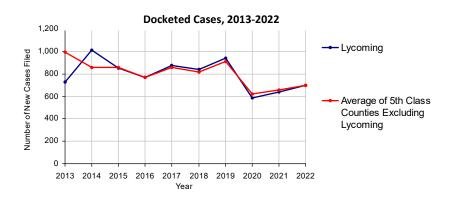
Class of County: 5th

No. of Common Pleas Court Judgeships: 5



2022 Civil	Civil Action	Other	Total			
Cases Pending 1/1/2022	573	171	744 (R)			
Docketed Cases	447	252	699			
Arbitration Appeals	4	0	4 -			
Transferred In	3	0	3	Age of Pendin	•	es
Returned to Active	2	5	7	as of 12/31		
Cases Available for Processing	1,029	428	1,457 =	(Civil Action	Only)	
_	,		, -	0-6 months	228	41.8%
Processed By:				7-12 months	79	14.5%
Default Judgments	117	63	180	13-18 months	82	15.0%
Cases Decided by Arbitration Boar	d 29	2	31	19-24 months	54	9.9%
Dispositive Motions	4	5	9	25-30 months	39	7.2%
Settlements	114	32	146	31-36 months	29	5.3%
Moved to Inactive Status	9	3	12	37-42 months	7	1.3%
Transferred/Withdrawn	7	16	23	43-48 months	11	2.0%
Dismissed/Discontinued	91	46	137	49-54 months	5	0.9%
Administrative Purge	69	14	83	55-60 months	4	0.7%
Other	36	4	40	61-66 months	2	0.4%
Jury Trial	3	2	5	67-72 months	3	0.6%
Non-Jury Trial	5	24	29	Over 72 months	2	0.4%
Total Cases Processed	484	211	695	Total		100.0%
Cases Pending 12/31/2022	545	217	762			

(R) - Revised



2022 Population estimate: 113,104

Class of County: 5th

No. of Common Pleas Court Judgeships: 5



2022 Civil - Docketed Cases Listed by Case Type

TORT	88	12.6%	REAL PROPERTY	199	28.5%
(does not include mass tort)			Ejectment*	20	
Intentional	7		Eminent Domain/Condemnation*	2	
Malicious Prosecution	0		Ground Rent	0	
Motor Vehicle	33		Landlord/Tenant Dispute	44	
Nuisance	1		Mortgage Foreclosure:		
Premise Liability	20		Residential*	108	
Product Liability	0		Commercial*	2	
Slander/Libel/Defamation	1		Partition of Real Property*	5	
Other	26		Quiet Title*	12	
MASS TORT	0		Other*	6	
Asbestos	0		CIVIL APPEALS	55	7.9%
Tobacco	0		- Administrative Agencies		
Toxic Tort - DES	0		Board of Assessment*	1	
Toxic Tort - Implant	0		Board of Elections*	0	
Toxic Waste	0		Dept. of Transportation*	44	
Other	0		Zoning Board*	2	
PROFESSIONAL LIABILITY	7	4.00/	Statutory Appeal - Other*	5	
Dental	7	1.0%	Other*	3	
Legal	2		MISCELLANEOUS	42	6.0%
Medical Malpractice	5		Common Law/		
Other	0		Statutory Arbitration*	0	
CONTRACT			Declaratory Judgment*	5	
(does not include judgments)	308	44.1%	Mandamus*	6	
	E		Non-Domestic Relations		
Buyer Plaintiff Debt Collection: Credit Card	5 114		Restraining Order*	7	
Debt Collection: Other	157		Quo Warranto*	0	
			Replevin*	4	
Employment Dispute: Discrimination	0		Other*	20	
Employment Dispute: Other	1				
Other	31		TOTAL DOCKETED CASES:	699	100.0%
Of the Docketed Cases:					
Pro Se Filings: 20 2.9%	Class	Action Suits:	1 0.1% MDJ Appeals:	4	9 7.0%

^{*}Civil Other

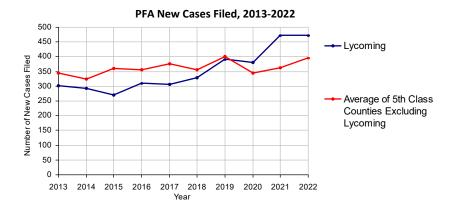
2022 Population estimate: 113,104

Class of County: 5th

No. of Common Pleas Court Judgeships: 5



2022 Protection From Abuse	No. of Petitions	S
Cases Pending 1/1/2022	43	
New Cases Filed in 2022	472	
Of these, Petitions Requesting Temporary Orders: 472 (100.0%) Temporary Orders DENIED: 54 (11.4%), Temporary Orders GRANTED: 418 (88.6%)		
Cases Available for Processing	515	
Processed By:		
Temporary Order DENIED After Ex Parte Hearing and No Evidentiary Hearing Scheduled	54	11.1%
Temporary Order DISMISSED After Evidentiary Hearing and No Final Order Entered	4	0.8%
Final Order DENIED After Evidentiary Hearing Before a Judge or a Judicial Officer	28	5.8%
Final Order GRANTED After Evidentiary Hearing Before a Judge or a Judicial Officer	82	16.9%
Plaintiff Did Not Appear For Evidentiary Hearing	45	9.3%
Final Order by STIPULATION OR AGREEMENT Between the Parties	173	35.7%
Petition WITHDRAWN by Plaintiff	99	20.4%
TRANSFERRED to Another Jurisdiction	0	
Other	0	
Cases Processed	485	100.0%
Cases Pending 12/31/2022	30	



2022 Population estimate: 113,104

Class of County: 5th

No. of Common Pleas Court Judgeships: 5

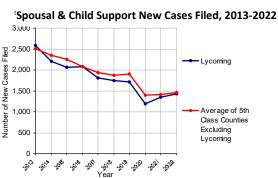


2022 Spousal & Child Support	No. of Petitions	3
Cases Pending 1/1/2022	155	
New Cases Filed in 2022	1,424	
Dockets Transferred In (+)	19	
Dockets Transferred Out (-)	19	
Cases Available for Processing	1,579	
Processed By:		
Judge	17	1.2%
Intake Officer	1,235	83.6%
Hearing Officer	224	15.2%
Other	1	0.1%
Cases Processed	1,477	100.0%
Cases Pending 12/31/2022	102	

Data provided by PACSES

2022 Paternity	No. of Cases	
Acknowledgements Filed:		
Non-Domestic Relations Section	180	92.3%
During Conference	14	7.2%
Non-Stipulated (post genetic test)	0	
Pre-Trial Conference	1	0.5%
Total	195	100.0%
Established:		
Stipulated by Genetic Tests	18	32.1%
Default - Father Failed to Appear	4	7.1%
Adjudication by Court Proceeding	9	16.1%
Out of State	25	44.6%
Total	56	100.0%
Cases Pending 12/31/2022	33	

Data provided by PACSES



DEFINITIONS:

ACKNOWLEDGEMENTS FILED:

NON-DOMESTIC RELATIONS SECTION: The voluntary Acknowledgement of Paternity by the alleged father. DURING CONFERENCE: The alleged father signed the Acknowledgement of Paternity-Waiver of Trial (PE-010) at the initial child support conference.

NON-STIPULATED (POST GENETIC TEST): The alleged father signed the Acknowledgement of Paternity-Waiver of Trial after genetic tests were conducted and resulted in the alleged father being determined to be the biological father. PRE-TRIAL CONFERENCE: The alleged father signed the Acknowledgement of Paternity-Waiver of Trial at the pre-trial conference.

ESTABLISHED:

STIPULATED BY GENETIC TESTS: The alleged father requested genetic tests and signed a stipulation that if the test results had a 99% or higher probability of paternity then the alleged father would be stipulated as the biological father of the child.

DEFAULT - FATHER FAILED TO APPEAR: The alleged father failed to appear after being served for either a support conference, hearing, or genetic test and a default paternity order was entered by the court.

ADJUDICATION BY COURT PROCEEDING: The alleged father was determined to be the biological father of the child through a court proceeding.

OUT OF STATE: Paternity was established in another state, "Out of state only".

2022 Population Estimate: 113,104

Class of County: 5th

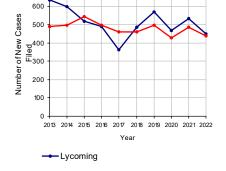
No. of Common Pleas Court Judgeships: 5



2022 Custody/Partial Custody/Visitation	No. of Petitions	
Cases Pending 1/1/2022	247	
New Cases Filed in 2022	451	
Cases Available for Processing	698	
Processed By:		
Judge	102	21.7%
Non-Judicial Officer	256	54.4%
Administrative Review/Purge	0	
Other	113	24.0%
Cases Processed	471	100.0%
Cases Pending 12/31/2022	227	

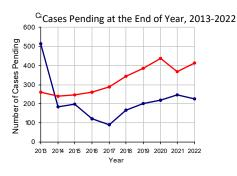


 $^{\rm C}$ Custody/Partial Custody/Visitation New Cases Filed, 2013-2022



700

 Average of 5th Class Counties Excluding Lycoming Note: Clearance Rate = Cases Processed / New Cases Filed



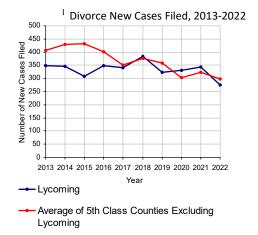
2022 Population estimate: 113,104

Class of County: 5th

No. of Common Pleas Court Judgeships: 5

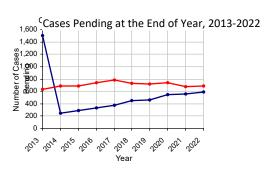


2022 Divorce	No. of Petitions	
Cases Pending 1/1/2022	556	
New Cases Filed in 2022	276	
Cases Available for Processing	832	
Processed By:		
Contested Before a Judge	0	
Contested Before a Non-Judicial Officer	0	
Uncontested	246	100.0%
Administrative Review/Purge	0	
Other	0	
Cases Processed	246	100.0%
Cases Pending 12/31/2022	586	





Note: Clearance Rate = Cases Processed / New Cases Filed



2022 Population estimate: 113,104

Class of County: 5th

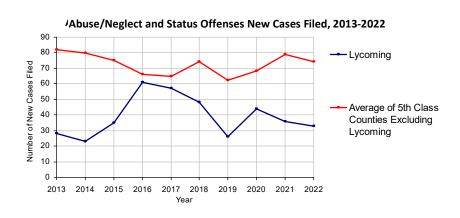
No. of Common Pleas Court Judgeships: 5



2022 Juvenile Dependency - Petitions Pending Adjudication

	Abuse/ Neglect	Status Offenses	Total
Cases Pending 1/1/2022	2	0	2
New Petitions Filed in 2022	33	0	33
Other	2	0	2
Total Petitions Available for Processing	37	0	37
Processed by:			
Adjudicated Dependent			
Judge	9	0	9
Juvenile Court Hearing Officer	21	0	21
Adjudicated NOT Dependent			
Judge	0	0	0
Juvenile Court Hearing Officer	0	0	0
Withdrawn/Dismissed/Transferred	1	0	1
Other	2	0	2
Total Petitions Processed	33	0	33
Cases Pending 12/31/2022	4	0	4

Data provided by CPCMS



Last Modified: August 30, 2023 Page 9

2022 Population estimate: 113,104

Class of County: 5th

No. of Common Pleas Court Judgeships: 5



2022 Juvenile Dependency - Adjudicated Dependent Inventory

	Abuse/ Neglect		Status Offenses	5 Tot	al
Cases Pending 1/1/2022	51		0	5	1
New Adjudicated Dependent Cases	30		0	3	0
Other	0		0		0
Total Adjudicated Dependent Cases	81		0	8	1
Court Supervision Terminated:					
Family Reunification	7	18.4%	0		7 18.4%
Adoption	11	28.9%	0	1	1 28.9%
Placement with a Relative/Guardian	15	39.5%	0	1	5 39.5%
Aged Out	1	2.6%	0		1 2.6%
Other Permanency Outcomes*	1	2.6%	0		1 2.6%
Other**	3	7.9%	0		3 7.9%
Total Adjudicated Dependent Cases Terminated	38	100.0%	0	100.0% 3	8 100.0%
Cases Pending 12/31/2022	43		0	4	3

Data provided by CPCMS

Last Modified: August 30, 2023 Page 10

^{*} Other Permanency Outcomes include: adjudicated delinquent, death due to natural causes, emancipation, permanent living arrangement, and parent has come forward.

^{**} Other includes cases where court supervision is terminated due to transfer out of jurisdiction, withdrawal and administrative closure.

2022 Population estimate: 113,104

Class of County: 5th

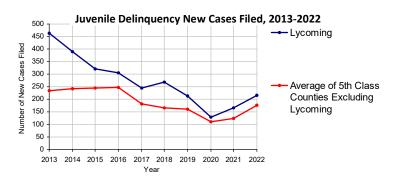
No. of Common Pleas Court Judgeships: 5



2022 Juvenile Delinquency - Cases Pending Disposition

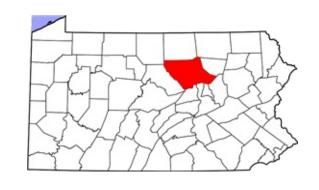
Begin Pending	102
New Cases	217
Consent Decree Revoked	11
Informal Adjustment Program Revoked	0
Alternative Program Revoked	0
Warrant Returned	1
Other	9
Total Cases Available for Disposition	340
Warrant Issued	1
Disposed by:	
Adjudicated Delinquent by a Judge	42
Adjudicated Delinquent by a Juvenile	
Court Hearing Officer	25
Consent Decree Entered	98
Informal Adjustment Program Entered	0
Warned and Counseled (Pre-Petition)	0
Dismissed/Withdrawn/Transferred	74
Transferred to Criminal Court	1
Other	2
Total Cases Disposed	242
End Pending	97

Data provided by CPCMS



2022 Population: 113,104 Class of County: 5th

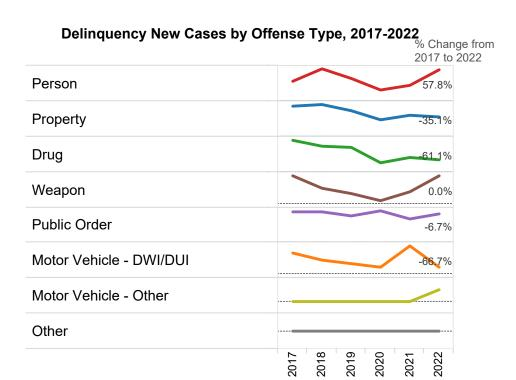
No. of Common Pleas Judgeships: 5



2022 Delinquency - New Cases by Offense Type

Case Type	Felony	Misdemeanor	Summary	Total	
Person	30	71	0	101	46.5%
Property	17	31	0	48	22.1%
Drug	1	20	0	21	9.7%
Weapon	1	15	0	16	7.4%
Public Order	2	26	0	28	12.9%
Motor Vehicle - DWI/DUI	0	2	0	2	0.9%
Motor Vehicle - Other	1	0	0	1	0.5%
Other	0	0	0	0	0.0%
Total	52	165	0	217	100.0%
	24.0%	76.0%	0.0%	100.0%	

Data provided by CPCMS



Last Modified: August 21, 2023

Page 12

2022 Population estimate: 113,104

Class of County: 5th

No. of Common Pleas Court Judgeships: 5



2022 Juvenile Delinquency - Formal Dispositions

zozz oaronno Bonnquonoy	
Begin Pending	88
Adjudicated Delinquent by a Judge	42
Adjudicated Delinquent by a Juvenile	
Court Hearing Officer	25
Warrant Returned	10
Other	0
Total Adjudicated Delinquent Cases	165
Warrant Issued	11
Court Supervision Terminated:	
Conditions Satisfied	46
Compelling Reasons	3
Reached Age 21	0
Transferred to Another Juvenile Court	0
Other	4
Total Adjudicated Delinquent Cases	
Terminated	53
End Pending	101

(R) - Revised

Data provided by CPCMS

Page 13

2022 Population estimate: 113,104

Class of County: 5th

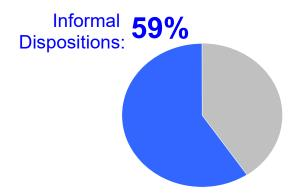
No. of Common Pleas Court Judgeships: 5



2022 Juvenile Delinquency - Informal Dispositions

ZOZZ Gavernie Denniquency	
Pending Consent Decrees	43
Pending Informal Adjustments	0
New Consent Decrees	98
New Informal Adjustments	0
Warrant Returned	0
Other	39
Cases Informally Disposed	180
Warrant Issued	0
Terminated by:	
Consent Decree Completed	66
Informal Adjustment Completed	0
Consent Decree Revoked	11
Informal Adjustment Program Revoked	0
Other	1
Total Informally Disposed Cases Terminated	78
End Pending	102
(D) Pavisad	

(R) - Revised Data provided by CPCMS



Delinquency Cases are disposed either formally, at a proceeding held before a judge or hearing officer, or informally without a proceeding. Informal dispositions include informal adjustments supervised by a juvenile probation officer; consent decrees agreed upon with the District Attorney after a petition is filed; or other prepetition process by the juvenile probation department.

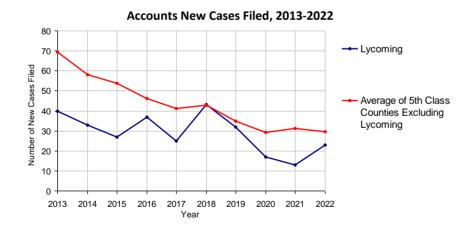
2022 Population estimate: 113,104

Class of County: 5th

No. of Common Pleas Court Judgeships: 5



2022 Accounts	No. of Cases	
Cases Pending 1/1/2022	3	
New Cases Filed in 2022	23	
Cases Available for Processing	26	
Processed By:		
Contested before a Judge	0	
Contested before a Non-Judicial Officer	0	
Uncontested	12	100.0%
Other	0	
Cases Processed	12	100.0%
Cases Pending 12/31/2022	14	



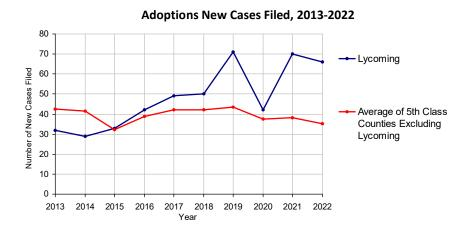
2022 Population estimate: 113,104

Class of County: 5th

No. of Common Pleas Court Judgeships: 5



2022 Adoptions		No. of Cases	
Cases Pending 1/1/2022		26	
New Cases Filed in 2022		66	
Cases Available for Processing		92	
Processed By:			
Contested before a Judge	Granted	8	11.6%
	Denied	0	
Uncontested	Granted	47	68.1%
	Denied	0	
Other		14	20.3%
Cases Processed		69	100.0%
Cases Pending 12/31/2022		23	



2022 Population estimate: 113,104

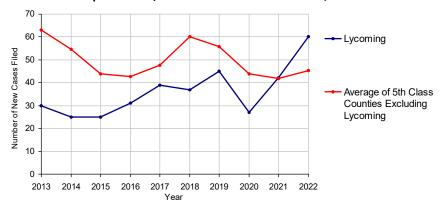
Class of County: 5th

No. of Common Pleas Court Judgeships: 5



2022 Relinquishments/Terminations	No. of Cases	
Cases Pending 1/1/2022	23	
New Cases Filed in 2022	60	
Cases Available for Processing	83	
Processed By:		
Contested before a Judge	19	37.3%
Uncontested	27	52.9%
Other	5	9.8%
Cases Processed	51	100.0%
Cases Pending 12/31/2022	32	

Relinquishments/Terminations New Cases Filed, 2013-2022



2022 Population estimate: 113,104

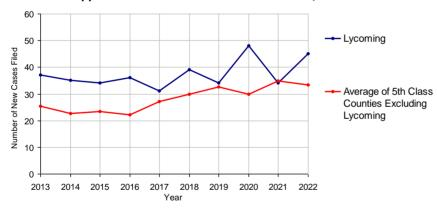
Class of County: 5th

No. of Common Pleas Court Judgeships: 5



2022 Appointment of Guardians	No. of Cases	
Cases Pending 1/1/2022	13	
New Cases Filed in 2022	45	
Cases Available for Processing	58	
Processed By:		
Contested before a Judge	4	7.8%
Uncontested	39	76.5%
Other	8	15.7%
Cases Processed	51	100.0%
Cases Pending 12/31/2022	7	

Appointment of Guardians New Cases Filed, 2013-2022



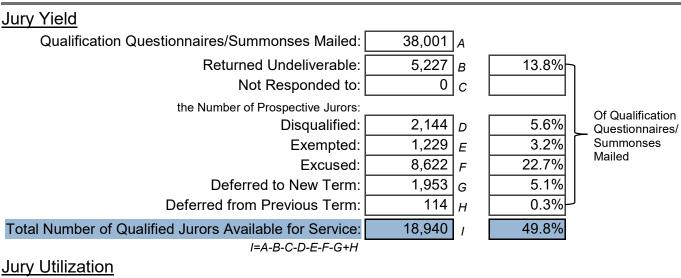
2022 Population estimate: 113,104

Class of County: 5th

No. of Common Pleas Court Judgeships: 5



2022 Jury Yield and Utilization



the Number of Jurors:

Reporting for Service:	5,166
Told Not to Report for Service:	1,755
Sent to Courtroom for Jury Selection (Voir Dire):	2,190
Impaneled or Sworn (jurors/alternates):	672
Removed for Cause/Hardship:	337
Removed by Peremptory Challenge:	650

Number of Jury Trials Started: 26

Pool Days: 26 3 Zero Panel Days

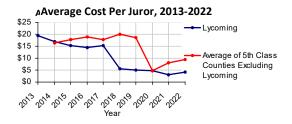
21.070	Or Jurors Qualified
9.3%	and Available
42.4%	Of Jurors Reporting
13.0%	for Service

27.3% Of Jurara Qualified

11.5% (Of Pool Days)

Jury Costs

Total Annual Budget for Juror Operations:	\$162,047.00	J
Average Cost Per Juror:	\$4.26	Κ
K=.1/A		

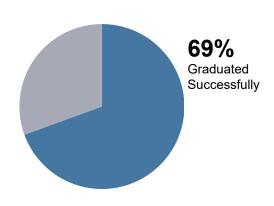


Page 19 Last Modified: October 9, 2023

2022 Problem Solving Courts

72 Discharges

Of All Court Participants Discharged:



61 Admissions

Adult Drug Court	34
DUI Court	14
Adult Mental Health Court	7
Veterans Court	6

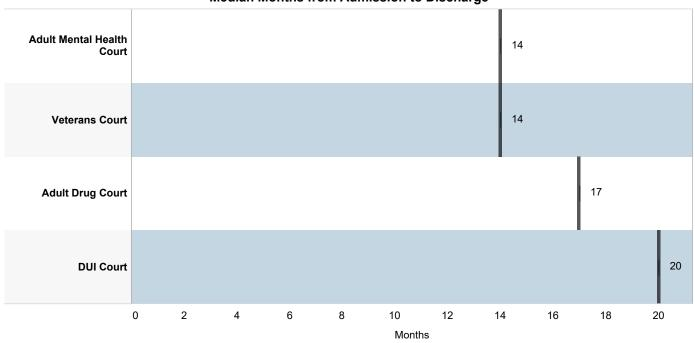
Discharge Reason

	Successfully Completed	Unsuccessful/ New Offense	Unsuccessful /Non-Compliant	Other	Total Discharges
Adult Drug Court	22 (64.7%)	1 (2.9%)	6 (17.6%)	5 (14.7%)	34 (100.0%)
DUI Court	15 (75.0%)		3 (15.0%)	2 (10.0%)	20 (100.0%)
Adult Mental Health Court	7 (70.0%)		3 (30.0%)		10 (100.0%)
Veterans Court	6 (75.0%)			2 (25.0%)	8 (100.0%)

Last Modified: October 9, 2023

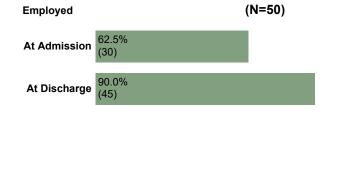
2022 Problem Solving Courts



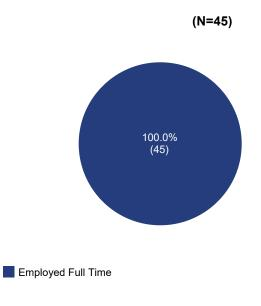


Among successful graduates, there was a 50% increase in employment.

100% of the employed successful graduates were employed full time:



15% (11) of all participants have improved in **education level** at discharge.



Last Modified: October 9, 2023

DEPARTMENT OF RESEARCH & STATISTICS

KIM NIEVES, PH.D.
DIRECTOR

ANDREW GINDER, MPA
ASSISTANT DIRECTOR

YAN LIU, M.S.
SENIOR STATISTICAL ANALYST

SASANKA ADIKARI, PH.D DATA SCIENTIST

AMANDA PEREIRA RESEARCH ASSISTANT