2022 Mifflin Court of Common Pleas Caseload Statistics for County





We are pleased to provide you with a copy of the 2022 County Caseload Display pages. They can also be viewed on the AOPC webpage at www.pacourts.us in the *News & Statistics* section under *Research & Statistics*.

Should you have any questions or comments, please do not hesitate to contact me at 717.231.3300.

Sincerely,

Sasanka Adikari, Ph.D.

Data Scientist

Department of Research and Statistics

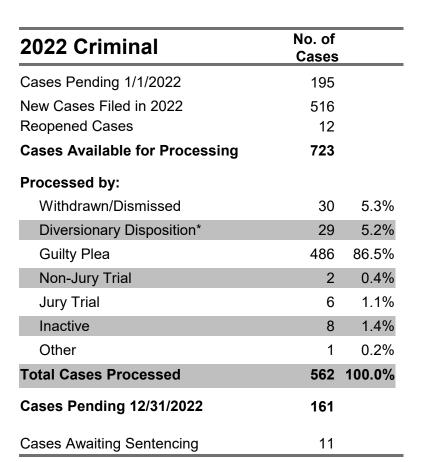
Table of Contents

CPCMS Criminal	Page 1
CPCMS Criminal - New Cases by Case Type	Page 2
Civil	Page 3
Civil - Docketed Cases Listed by Case Type	Page 4
Protection From Abuse	Page 5
Spousal & Child Support and Paternity	Page 6
Custody/Partial Custody/Visitation	Page 7
Divorce	Page 8
Juvenile Dependency - Active Dependent Inventory	Page 9
Juvenile Dependency - Adjudicated Dependent Inventory	Page 10
Juvenile Delinquency - Cases Pending Disposition	Page 11
Juvenile Delinquency - New Cases by Case Type	Page 12
Juvenile Delinquency - Formal Dispositions	Page 13
Juvenile Delinquency - Informal Dispositions	Page 14
Accounts	Page 15
Adoptions	Page 16
Relinquishments/Terminations	Page 17
Appointment of Guardians	Page 18
Jury Yield and Utilization	Page 19
Problem Solving Courts	Pages 20-2

2022 Population estimate: 45,988

Class of County: 6th

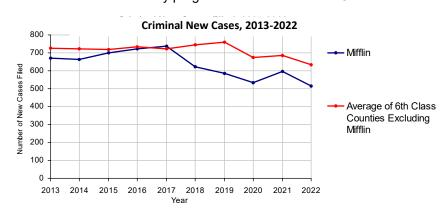
No. of Common Pleas Court Judgeships: 2



Age of Pend as of 12/3	es	
0-60 Days	61	37.9%
61-120 Days	32	19.9%
121-180 Days	21	13.0%
181-240 Days	13	8.1%
241-300 Days	8	5.0%
301-360 Days	3	1.9%
Over 360 Days	23	14.3%
Total	161	100.0%

Data provided by CPCMS

^{*} Includes other diversionary programs such as Veterans Court.



2022 Population: 45,988 Class of County: 6th

No. of Common Pleas Judgeships: 2

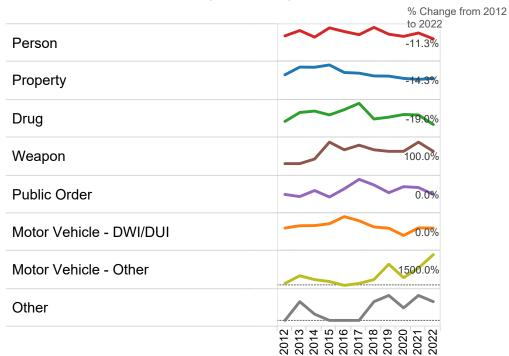


2022 Criminal - New Cases by Offense Type

Case Type	Felony	Misdemeanor	Summary	Total	
Person	51	43	0	94	18.2%
Property	66	66	0	132	25.6%
Drug	23	41	0	64	12.4%
Weapon	11	5	0	16	3.1%
Public Order	11	33	0	44	8.5%
Motor Vehicle - DWI/DUI	3	144	0	147	28.5%
Motor Vehicle - Other	3	13	0	16	3.1%
Other	3	0	0	3	0.6%
Total	171	345	0	516	100.0%
	33.1%	66.9%	0.0%	100.0%	

Data provided by CPCMS

Criminal New Cases by Offense Type, 2012-2022



Last Modified: August 21, 2023

Page 2

2022 Population estimate: 45,988

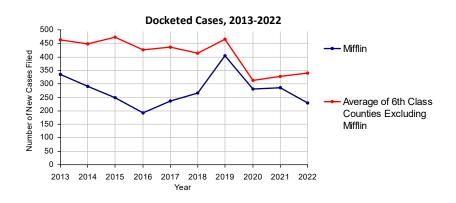
Class of County: 6th

No. of Common Pleas Court Judgeships: 2



2022 Civil	Civil Action	Other	Total			
Cases Pending 1/1/2022	154	268	422 (R)			
Docketed Cases	113	116	229			
Arbitration Appeals	0	0	0 -			
Transferred In	0	0	0	Age of Pendin	•	es
Returned to Active	2	0	2	as of 12/31		
Cases Available for Processing	269	384	653 =	(Civil Action	Only)	
_		• • • • • • • • • • • • • • • • • • • •		0-6 months	40	28.0%
Processed By:				7-12 months	20	14.0%
Default Judgments	55	34	89	13-18 months	19	13.3%
Cases Decided by Arbitration Boar	d 0	0	0	19-24 months	16	11.2%
Dispositive Motions	0	0	0	25-30 months	9	6.3%
Settlements	12	6	18	31-36 months	9	6.3%
Moved to Inactive Status	0	0	0	37-42 months	6	4.2%
Transferred/Withdrawn	0	1	1	43-48 months	8	5.6%
Dismissed/Discontinued	46	55	101	49-54 months	6	4.2%
Administrative Purge	12	11	23	55-60 months	2	1.4%
Other	1	19	20	61-66 months	2	1.4%
Jury Trial	0	0	0	67-72 months	3	2.1%
Non-Jury Trial	0	0	0	Over 72 months	3	2.1%
Total Cases Processed	126	126	252	Total	143	100.0%
Cases Pending 12/31/2022	143	258	401			

(R) - Revised



2022 Population estimate: 45,988

Class of County: 6th

No. of Common Pleas Court Judgeships: 2



2022 Civil - Docketed Cases Listed by Case Type

TORT	13	5.7%	REAL I	PROPERT	Υ	52	22.7%
(does not include mass tort)			Ejectme	nt*		6	
Intentional	0		Eminen	t Domain/C	ondemnation*	2	
Malicious Prosecution	0		Ground	Rent		0	
Motor Vehicle	9		_	d/Tenant D	ispute	8	
Nuisance	0			je Foreclos	<u> </u>	J	
Premise Liability	2			Residential		29	
Product Liability	0			Commercia		1	
Slander/Libel/Defamation	0			of Real P		1	
Other	2		Quiet Ti		oporty	4	
MASS TORT	0		Other*			1	
Asbestos	0		CIVIL A	APPEALS		13	5.7%
Tobacco	0		- Ad	ministrative	e Agencies		
Toxic Tort - DES	0		Board o	f Assessm	ent*	1	
Toxic Tort - Implant	0		Board o	f Elections	*	1	
Toxic Waste	0		Dept. of	Transport	ation*	10	
Other	0		Zoning I	-		0	
DDOFFCCIONAL LIADULTY			Statutor	y Appeal -	Other*	0	
PROFESSIONAL LIABILITY	7	3.1%	Other*			1	
Dental	0		MICCE	LLANEOU	ıe		
Legal	0				JS	59	25.8%
Medical Malpractice	7		Commo				
Other	0			atutory Arb		0	
CONTRACT	85	37.1%		<mark>tory Judgm</mark>	ient*	2	
(does not include judgments)			Mandan			0	
Buyer Plaintiff	1			mestic Rel			
Debt Collection: Credit Card	47			estraining (Order*	0	
Debt Collection: Other	29		Quo Wa			1	
Employment Dispute:Discrimination	0		Replevi	n *		2	
Employment Dispute: Other	2		Other*			54	
Other	6						400.00/
Of the Docketed Cases:			IOIAL	DOCKETE	D CASES:	229	100.0%
Pro Se Filings: 47 20.5%	Class	Action Suits:	2	0.9%	MDJ Appeals:		5 2.2%

*Civil Other

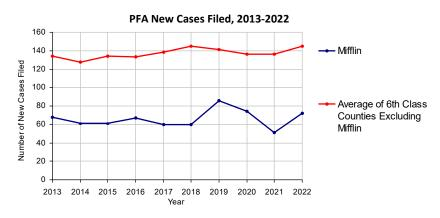
2022 Population estimate: 45,988

Class of County: 6th

No. of Common Pleas Court Judgeships: 2



2022 Protection From Abuse	No. of Petitions	.
Cases Pending 1/1/2022	2	
New Cases Filed in 2022	72	
Of these, Petitions Requesting Temporary Orders: 72 (100.0%)		
Temporary Orders DENIED: 3 (4.2%), Temporary Orders GRANTED: 69 (95.8%)		
Cases Available for Processing	74	
Processed By:		
Temporary Order DENIED After Ex Parte Hearing and No Evidentiary Hearing Scheduled	0	
Temporary Order DISMISSED After Evidentiary Hearing and No Final Order Entered	13	20.3%
Final Order DENIED After Evidentiary Hearing Before a Judge or a Judicial Officer	5	7.8%
Final Order GRANTED After Evidentiary Hearing Before a Judge or a Judicial Officer	14	21.9%
Plaintiff Did Not Appear For Evidentiary Hearing	2	3.1%
Final Order by STIPULATION OR AGREEMENT Between the Parties	19	29.7%
Petition WITHDRAWN by Plaintiff	11	17.2%
TRANSFERRED to Another Jurisdiction	0	
Other	0	
Cases Processed	64	100.0%
Cases Pending 12/31/2022	10	



2022 Population estimate: 45,988

Class of County: 6th

No. of Common Pleas Court Judgeships: 2

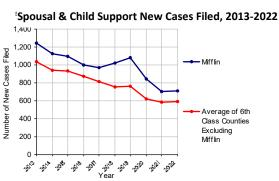


2022 Spousal & Child Support	No. of Petitions	3
Cases Pending 1/1/2022	84	
New Cases Filed in 2022	709	
Dockets Transferred In (+)	10	
Dockets Transferred Out (-)	13	
Cases Available for Processing	790	
Processed By:		
Judge	13	1.9%
Intake Officer	676	98.1%
Hearing Officer	0	
Other	0	
Cases Processed	689	100.0%
Cases Pending 12/31/2022	101	

Data provided by PACSES

2022 Paternity	No. of Cases	
Acknowledgements Filed:		
Non-Domestic Relations Section	82	93.2%
During Conference	6	6.8%
Non-Stipulated (post genetic test)	0	
Pre-Trial Conference	0	
Total	88	100.0%
Established:		
Stipulated by Genetic Tests	21	87.5%
Default - Father Failed to Appear	0	
Adjudication by Court Proceeding	0	
Out of State	3	12.5%
Total	24	100.0%
Cases Pending 12/31/2022	4	

Data provided by PACSES



DEFINITIONS:

ACKNOWLEDGEMENTS FILED:

NON-DOMESTIC RELATIONS SECTION: The voluntary Acknowledgement of Paternity by the alleged father. DURING CONFERENCE: The alleged father signed the Acknowledgement of Paternity-Waiver of Trial (PE-010) at the initial child support conference.

NON-STIPULATED (POST GENETIC TEST): The alleged father signed the Acknowledgement of Paternity-Waiver of Trial after genetic tests were conducted and resulted in the alleged father being determined to be the biological father. PRE-TRIAL CONFERENCE: The alleged father signed the Acknowledgement of Paternity-Waiver of Trial at the pre-trial conference.

ESTABLISHED:

STIPULATED BY GENETIC TESTS: The alleged father requested genetic tests and signed a stipulation that if the test results had a 99% or higher probability of paternity then the alleged father would be stipulated as the biological father of the child.

DEFAULT - FATHER FAILED TO APPEAR: The alleged father failed to appear after being served for either a support conference, hearing, or genetic test and a default paternity order was entered by the court.

ADJUDICATION BY COURT PROCEEDING: The alleged father was determined to be the biological father of the child through a court proceeding.

OUT OF STATE: Paternity was established in another state, "Out of state only".

2022 Population Estimate: 45,988

Class of County: 6th

No. of Common Pleas Court Judgeships: 2



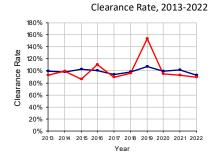
2022 Custody/Partial Custody/Visitation	No. of Petitions	
Cases Pending 1/1/2022	46	
New Cases Filed in 2022	282	
Cases Available for Processing	328	
Processed By:		
Judge	144	55.0%
Non-Judicial Officer	0	
Administrative Review/Purge	0	
Other	118	45.0%
Cases Processed	262	100.0%
Cases Pending 12/31/2022	66	



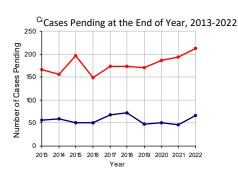
→ Mifflin

 Average of 6th Class Counties Excluding Mifflin

2013 2014 2015 2016 2017 2018 2019 2020 2021 2022



Note: Clearance Rate = Cases Processed / New Cases Filed



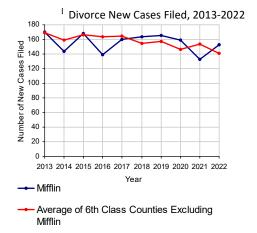
2022 Population estimate: 45,988

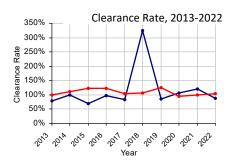
Class of County: 6th

No. of Common Pleas Court Judgeships: 2

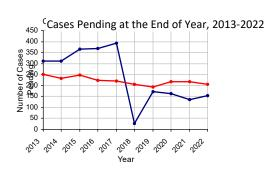


2022 Divorce	No. of Petitions	
Cases Pending 1/1/2022	135	
New Cases Filed in 2022	153	
Cases Available for Processing	288	
Processed By:		
Contested Before a Judge	0	
Contested Before a Non-Judicial Officer	0	
Uncontested	115	85.2%
Administrative Review/Purge	10	7.4%
Other	10	7.4%
Cases Processed	135	100.0%
Cases Pending 12/31/2022	153	





Note: Clearance Rate = Cases Processed / New Cases Filed



2022 Population estimate: 45,988

Class of County: 6th

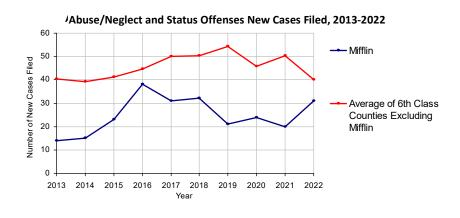
No. of Common Pleas Court Judgeships: 2



2022 Juvenile Dependency - Petitions Pending Adjudication

	Abuse/ Neglect	Status Offenses	Total
Cases Pending 1/1/2022	6	0	6
New Petitions Filed in 2022	31	0	31
Other	2	0	2
Total Petitions Available for Processing	39	0	39
Processed by:			
Adjudicated Dependent			
Judge	26	0	26
Juvenile Court Hearing Officer	0	0	0
Adjudicated NOT Dependent			
Judge	2	0	2
Juvenile Court Hearing Officer	0	0	0
Withdrawn/Dismissed/Transferred	0	0	0
Other	4	0	4
Total Petitions Processed	32	0	32
Cases Pending 12/31/2022	7	0	7

Data provided by CPCMS



Last Modified: August 30, 2023 Page 9

2022 Population estimate: 45,988

Class of County: 6th

No. of Common Pleas Court Judgeships: 2



2022 Juvenile Dependency - Adjudicated Dependent Inventory

	Abuse/ Neglect		Status Offenses		Total	
Cases Pending 1/1/2022	32		0		32	
New Adjudicated Dependent Cases	26		0		26	
Other	2		0		2	
Total Adjudicated Dependent Cases	60		0		60	
Court Supervision Terminated:						
Family Reunification	3	13.0%	0		3	13.0%
Adoption	15	65.2%	0		15	65.2%
Placement with a Relative/Guardian	2	8.7%	0		2	8.7%
Aged Out	2	8.7%	0		2	8.7%
Other Permanency Outcomes*	0		0		0	
Other**	1	4.3%	0		1	4.3%
Total Adjudicated Dependent Cases Terminated	23	100.0%	0	100.0%	23	100.0%
Cases Pending 12/31/2022	37		0		37	

Data provided by CPCMS

Page 10

^{*} Other Permanency Outcomes include: adjudicated delinquent, death due to natural causes, emancipation, permanent living arrangement, and parent has come forward.

^{**} Other includes cases where court supervision is terminated due to transfer out of jurisdiction, withdrawal and administrative closure.

2022 Population estimate: 45,988

Class of County: 6th

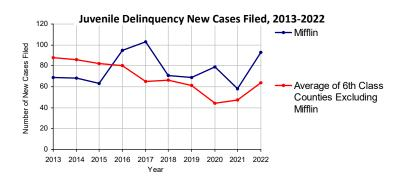
No. of Common Pleas Court Judgeships: 2



2022 Juvenile Delinquency - Cases Pending Disposition

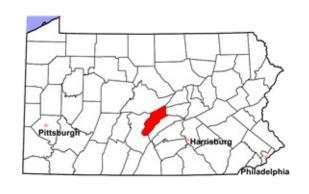
Begin Pending	9
New Cases	93
Consent Decree Revoked	8
Informal Adjustment Program Revoked	0
Alternative Program Revoked	0
Warrant Returned	0
Other	7
Total Cases Available for Disposition	117
Warrant Issued	0
Disposed by:	
Adjudicated Delinquent by a Judge	53
Adjudicated Delinquent by a Juvenile	
Court Hearing Officer	0
Consent Decree Entered	28
Informal Adjustment Program Entered	0
Warned and Counseled (Pre-Petition)	0
Dismissed/Withdrawn/Transferred	8
Transferred to Criminal Court	0
Other	13
Total Cases Disposed	102
End Pending	15
Data mandala III ODOMO	

Data provided by CPCMS



2022 Population: 45,988 Class of County: 6th

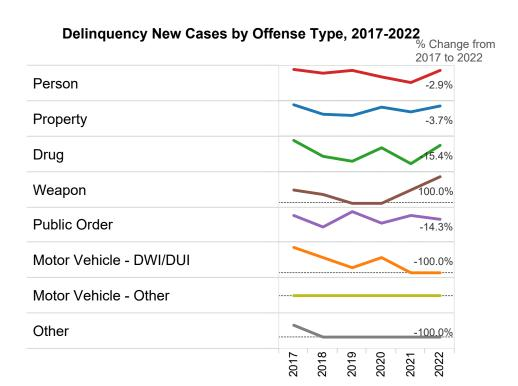
No. of Common Pleas Judgeships: 2



2022 Delinquency - New Cases by Offense Type

Case Type	Felony	Misdemeanor	Summary	Total	
Person	8	25	0	33	35.5%
Property	9	17	0	26	28.0%
Drug	1	21	0	22	23.7%
Weapon	0	6	0	6	6.5%
Public Order	1	4	1	6	6.5%
Motor Vehicle - DWI/DUI	0	0	0	0	0.0%
Motor Vehicle - Other	0	0	0	0	0.0%
Other	0	0	0	0	0.0%
Total	19	73	1	93	100.0%
	20.4%	78.5%	1.1%	100.0%	

Data provided by CPCMS



Last Modified: August 21, 2023

Page 12

2022 Population estimate: 45,988

Class of County: 6th

No. of Common Pleas Court Judgeships: 2



2022 Juvenile Delinquency - Formal Dispositions

Begin Pending	29
Adjudicated Delinquent by a Judge	53
Adjudicated Delinquent by a Juvenile	_
Court Hearing Officer	0
Warrant Returned	0
Other	0
Total Adjudicated Delinquent Cases	82
Warrant Issued	0
Court Supervision Terminated:	
Conditions Satisfied	15
Compelling Reasons	26
Reached Age 21	0
Transferred to Another Juvenile Court	0
Other	1
Total Adjudicated Delinquent Cases	
Terminated	42
End Pending	40
(D) Devised	

(R) - Revised

Data provided by CPCMS

Page 13

2022 Population estimate: 45,988

Class of County: 6th

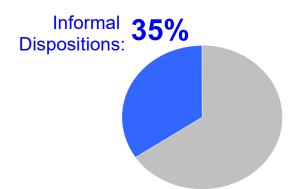
No. of Common Pleas Court Judgeships: 2



2022 Juvenile Delinquency - Informal Dispositions

Pending Consent Decrees	18
Pending Informal Adjustments	0
New Consent Decrees	28
New Informal Adjustments	0
Warrant Returned	0
Other	0
Cases Informally Disposed	46
Warrant Issued	0
Terminated by:	
Consent Decree Completed	26
Informal Adjustment Completed	0
Consent Decree Revoked	8
Informal Adjustment Program Revoked	0
Other	0
Total Informally Disposed Cases Terminated	34
End Pending	12
(D) Desired	

(R) - Revised Data provided by CPCMS



Delinquency Cases are disposed either formally, at a proceeding held before a judge or hearing officer, or informally without a proceeding. Informal dispositions include informal adjustments supervised by a juvenile probation officer; consent decrees agreed upon with the District Attorney after a petition is filed; or other prepetition process by the juvenile probation department.

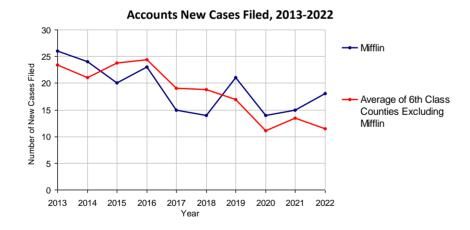
2022 Population estimate: 45,988

Class of County: 6th

No. of Common Pleas Court Judgeships: 2



2022 Accounts	No. of Cases	
Cases Pending 1/1/2022	3	
New Cases Filed in 2022	18	
Cases Available for Processing	21	
Processed By:		
Contested before a Judge	0	
Contested before a Non-Judicial Officer	0	
Uncontested	19	100.0%
Other	0	
Cases Processed	19	100.0%
Cases Pending 12/31/2022	2	



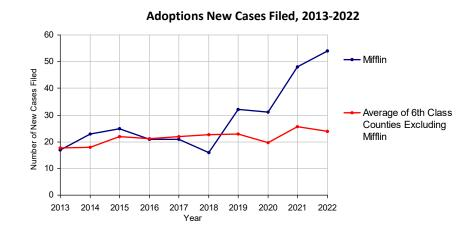
2022 Population estimate: 45,988

Class of County: 6th

No. of Common Pleas Court Judgeships: 2



2022 Adoptions		No. of Cases	
Cases Pending 1/1/2022		7	
New Cases Filed in 2022		54	
Cases Available for Processing		61	
Processed By:			
Contested before a Judge	Granted	3	5.9%
	Denied	0	
Uncontested	Granted	48	94.1%
	Denied	0	
Other		0	
Cases Processed		51	100.0%
Cases Pending 12/31/2022		10	



2022 Population estimate: 45,988

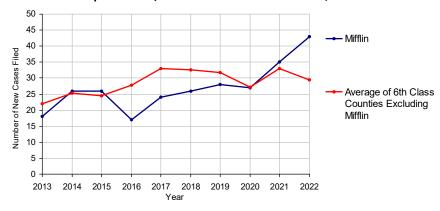
Class of County: 6th

No. of Common Pleas Court Judgeships: 2



2022 Relinquishments/Terminations	No. of Cases	
Cases Pending 1/1/2022	10	
New Cases Filed in 2022	43	
Cases Available for Processing	53	
Processed By:		
Contested before a Judge	15	34.9%
Uncontested	28	65.1%
Other	0	
Cases Processed	43	100.0%
Cases Pending 12/31/2022	10	

Relinquishments/Terminations New Cases Filed, 2013-2022



2022 Population estimate: 45,988

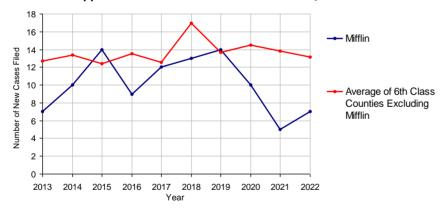
Class of County: 6th

No. of Common Pleas Court Judgeships: 2



2022 Appointment of Guardians	No. of Cases	
Cases Pending 1/1/2022	1	
New Cases Filed in 2022	7	
Cases Available for Processing	8	
Processed By:		
Contested before a Judge	0	
Uncontested	5	71.4%
Other	2	28.6%
Cases Processed	7	100.0%
Cases Pending 12/31/2022	1	

Appointment of Guardians New Cases Filed, 2013-2022



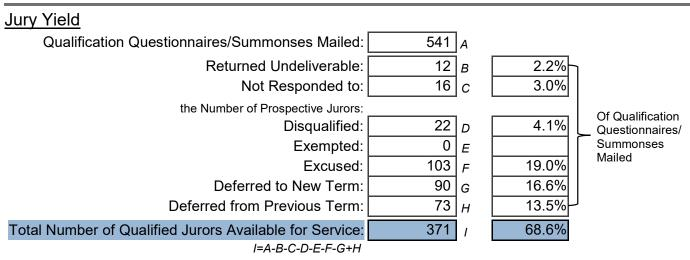
2022 Population estimate: 45,988

Class of County: 6th

No. of Common Pleas Court Judgeships: 2



2022 Jury Yield and Utilization



Jury Utilization

the Number of Jurors:

Reporting for Service:	365
Told Not to Report for Service:	0
Sent to Courtroom for Jury Selection (Voir Dire):	471
Impaneled or Sworn (jurors/alternates):	224
Removed for Cause/Hardship:	47
Removed by Peremptory Challenge:	200
Number of Jury Trials Started:	7

Number of Jury Trials Started:

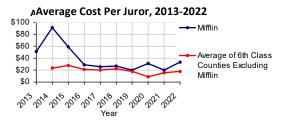
5 Pool Days: 0 Zero Panel Days

98.4%	
	and Available
129.0%	Of Jurors Reporting
61.4%	for Service

(Of Pool Days)

Jury Costs

Total Annual Budget for Juror Operations:	\$17,822.00	J
Average Cost Per Juror:	\$32.94	K
K=J/A		



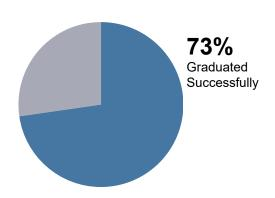
Page 19 Last Modified: October 9, 2023

2022 Problem Solving Courts

11 Discharges

15 Admissions

Of All Court Participants Discharged:



Adult Drug Court

15

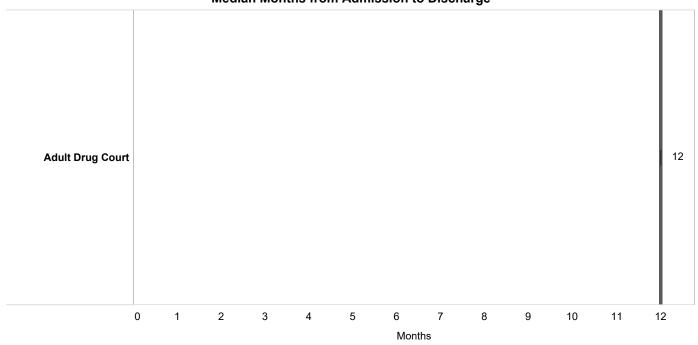
Discharge Reason

	Successfully Completed	Unsuccessful /Non-Compliant	Unsuccessful /Absconded	Other	Total Discharges
Adult Drug	8	1	1	1	11
Court	(72.7%)	(9.1%)	(9.1%)	(9.1%)	(100.0%)

Last Modified: October 9, 2023 Page 20

2022 Problem Solving Courts





Among successful graduates, there was a 50% increase in employment.

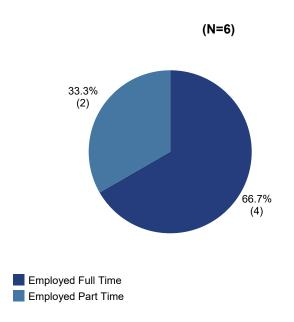
Employed (N=8)

At Admission 50.0% (4)

At Discharge 75.0% (6)

9% (1) of all participants have improved in **education level** at discharge.

67% of the employed successful graduates were employed full time:



Last Modified: October 9, 2023

DEPARTMENT OF RESEARCH & STATISTICS

KIM NIEVES, PH.D.
DIRECTOR

ANDREW GINDER, MPA
ASSISTANT DIRECTOR

YAN LIU, M.S.
SENIOR STATISTICAL ANALYST

SASANKA ADIKARI, PH.D DATA SCIENTIST

AMANDA PEREIRA RESEARCH ASSISTANT