2022 Montgomery Court of Common Pleas Caseload Statistics for County





We are pleased to provide you with a copy of the 2022 County Caseload Display pages. They can also be viewed on the AOPC webpage at www.pacourts.us in the *News & Statistics* section under *Research & Statistics*.

Should you have any questions or comments, please do not hesitate to contact me at 717.231.3300.

Sincerely,

Sasanka Adikari, Ph.D.

Data Scientist

Department of Research and Statistics

Table of Contents

CPCMS Criminal	Page 1
CPCMS Criminal - New Cases by Case Type	Page 2
Civil	Page 3
Civil - Docketed Cases Listed by Case Type	Page 4
Protection From Abuse	Page 5
Spousal & Child Support and Paternity	Page 6
Custody/Partial Custody/Visitation	Page 7
Divorce	Page 8
Juvenile Dependency - Active Dependent Inventory	Page 9
Juvenile Dependency - Adjudicated Dependent Inventory	Page 10
Juvenile Delinquency - Cases Pending Disposition	Page 11
Juvenile Delinquency - New Cases by Case Type	Page 12
Juvenile Delinquency - Formal Dispositions	Page 13
Juvenile Delinquency - Informal Dispositions	Page 14
Accounts	Page 15
Adoptions	Page 16
Relinquishments/Terminations	Page 17
Appointment of Guardians	Page 18
Jury Yield and Utilization	Page 19
Problem Solving Courts	Pages 20-2

2022 Population estimate: 864,683

Class of County: 2A

No. of Common Pleas Court Judgeships: 24

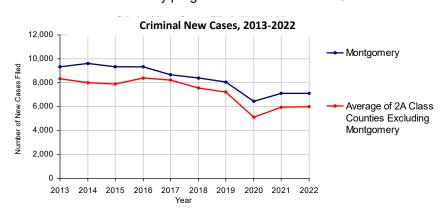


2022 Criminal	No. of Cases	
Cases Pending 1/1/2022	8,804	
New Cases Filed in 2022	7,110	
Reopened Cases	859	
Cases Available for Processing	16,773	
Processed by:		
Withdrawn/Dismissed	564	5.1%
Diversionary Disposition*	1,020	9.3%
Guilty Plea	7,586	68.9%
Non-Jury Trial	61	0.6%
Jury Trial	57	0.5%
Inactive	1,690	15.4%
Other	25	0.2%
Total Cases Processed	11,003	100.0%
Cases Pending 12/31/2022	5,770	
Cases Awaiting Sentencing	499	

Age of Pen as of 12/	•	es
0-60 Days	1,261	21.9%
61-120 Days	1,013	17.6%
121-180 Days	745	12.9%
181-240 Days	666	11.5%
241-300 Days	532	9.2%
301-360 Days	340	5.9%
Over 360 Days	1,213	21.0%
Total	5,770	100.0%

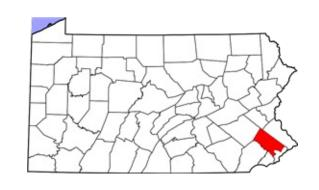
Data provided by CPCMS

^{*} Includes other diversionary programs such as Veterans Court.



2022 Population: 864,683 Class of County: 2A

No. of Common Pleas Judgeships: 24

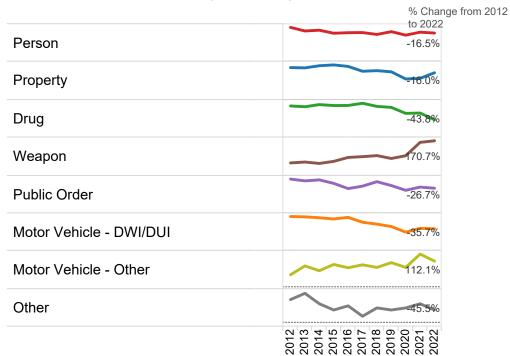


2022 Criminal - New Cases by Offense Type

Case Type	Felony	Misdemeanor	Summary	Total	
Person	585	460	0	1,045	14.7%
Property	1,345	967	2	2,314	32.5%
Drug	191	845	0	1,036	14.6%
Weapon	213	54	1	268	3.8%
Public Order	148	360	0	508	7.1%
Motor Vehicle - DWI/DUI	67	1,796	0	1,863	26.2%
Motor Vehicle - Other	11	58	1	70	1.0%
Other	6	0	0	6	0.1%
Total	2,566	4,540	4	7,110	100.0%
	36.1%	63.9%	0.1%	100.0%	

Data provided by CPCMS

Criminal New Cases by Offense Type, 2012-2022



Last Modified: August 21, 2023

Page 2

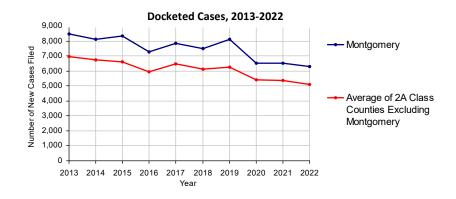
2022 Population estimate: 864,683

Class of County: 2A

No. of Common Pleas Court Judgeships: 24



2022 Civil	Civil Action	Other	Total			
Cases Pending 1/1/2022	10,044	8,682	18,726			
Docketed Cases	4,469	1,847	6,316			
Arbitration Appeals	109	5	114	A (D !		
Transferred In	112	4	116	Age of Pendi	-) S
Returned to Active	58	35	93	as of 12/3		
Cases Available for Processing	14,792	10,573	25,365	(Civil Actio	n Only)	
_	•	,	,	0-6 months	1,990	21.5%
Processed By:				7-12 months	1,186	12.8%
Default Judgments	856	286	1,142	13-18 months	1,165	12.6%
Cases Decided by Arbitration Boar	d 374	27	401	19-24 months	967	10.5%
Dispositive Motions	0	0	0	25-30 months	894	9.7%
Settlements	2,749	537	3,286	31-36 months	713	7.7%
Moved to Inactive Status	0	0	0	37-42 months	621	6.7%
Transferred/Withdrawn	62	49	111	43-48 months	318	3.4%
Dismissed/Discontinued	0	0	0	49-54 months	189	2.0%
Administrative Purge	1	1	2	55-60 months	142	1.5%
Other	1,457	13	1,470	61-66 months	129	1.4%
Jury Trial	31	2	33	67-72 months	95	1.0%
Non-Jury Trial	21	3	24	Over 72 months	832	9.0%
Total Cases Processed	5,551	918	6,469	Total	9,241	100.0%
Cases Pending 12/31/2022	9,241	9,655	18,896			



2022 Population estimate: 864,683

Class of County: 2A

No. of Common Pleas Court Judgeships: 24



2022 Civil - Docketed Cases Listed by Case Type

TORT	1,494	23.7%	REAL I	PROPERT	Y	1,228	19.4%
(does not include mass tort)			Ejectme	nt*		116	
Intentional	46		Eminen	t Domain/Co	ondemnation*	21	
Malicious Prosecution	4		Ground	Rent		2	
Motor Vehicle	886		-	d/Tenant Dis	spute	344	
Nuisance	7			je Foreclosu	•	• • •	
Premise Liability	299			Residential*		636	
Product Liability	13			Commercial	*	11	
Slander/Libel/Defamation	11			of Real Pro		16	
Other	228		Quiet Ti		, p 0. 1)	21	
MASS TORT	1	<0.1%	Other*			61	
Asbestos	0		CIVIL A	APPEALS		523	8.3%
Tobacco	0			ministrative	Agencies		
Toxic Tort - DES	0		Board o	f Assessme	nt*	128	
Toxic Tort - Implant	0		Board o	f Elections*		0	
Toxic Waste	0		Dept. of	Transporta	tion*	252	
Other	1		Zoning I			22	
PROFESSIONAL LIABILITY	400	2 = 2/	Statutor	y Appeal - C	Other*	4	
	169	2.7%	Other*			117	
Dental	5 8		MISCE	LLANEOU	S	442	7.00/
Legal Medical Malpractice	0 118		Commo			442	7.0%
Other	38			n Law/ atutory Arbit	ration*	5	
Otilei	30			tory Judgme		21	
CONTRACT	2,459	38.9%	Mandan		51 IL	4	
(does not include judgments)				mestic Rela	tions	4	
Buyer Plaintiff	63			estraining O		49	
Debt Collection: Credit Card	895		Quo Wa		luei	49 0	
Debt Collection: Other	1,047		Replevir			8	
Employment Dispute:Discrimination	6		Other*	l		355	
Employment Dispute: Other	28		Other			333	
Other	420		TOTAL	DOCKETE	CASES:	6 246	100.0%
Of the Docketed Cases:			IOIAL	POOKETEL	J CASES.	6,316	100.0%
Pro Se Filings: 394 6.2%	Class	Action Suits:	16	0.3%	MDJ Appeals:	40	0 6.3%

*Civil Other

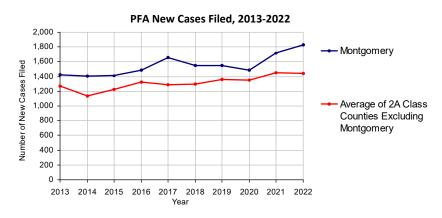
2022 Population estimate: 864,683

Class of County: 2A

No. of Common Pleas Court Judgeships: 24



2022 Protection From Abuse	No. of Petitions	;
Cases Pending 1/1/2022	485	
New Cases Filed in 2022	1,830	
Of these, Petitions Requesting Temporary Orders: 1,830 (100.0%) Temporary Orders DENIED: 137 (7.5%), Temporary Orders GRANTED: 1,693 (92.5%)		
Cases Available for Processing	2,315	
Processed By:		
Temporary Order DENIED After Ex Parte Hearing and No Evidentiary Hearing Scheduled	89	5.1%
Temporary Order DISMISSED After Evidentiary Hearing and No Final Order Entered	0	
Final Order DENIED After Evidentiary Hearing Before a Judge or a Judicial Officer	152	8.7%
Final Order GRANTED After Evidentiary Hearing Before a Judge or a Judicial Officer	251	14.3%
Plaintiff Did Not Appear For Evidentiary Hearing	306	17.4%
Final Order by STIPULATION OR AGREEMENT Between the Parties	411	23.4%
Petition WITHDRAWN by Plaintiff	548	31.2%
TRANSFERRED to Another Jurisdiction	0	
Other	0	
Cases Processed	1,757	100.0%
Cases Pending 12/31/2022	558	



2022 Population estimate: 864,683

Class of County: 2A

No. of Common Pleas Court Judgeships: 24



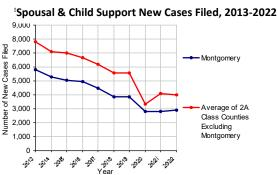
2022 Spousal & Child Support	No. of Petition	s*
Cases Pending 1/1/2022	711	
New Cases Filed in 2022	2,913	
Dockets Transferred In (+)	50	
Dockets Transferred Out (-)	43	
Cases Available for Processing	3,631	
Processed By:		
Judge	25	1.0%
Intake Officer	1,916	75.7%
Hearing Officer	546	21.6%
Other	44	1.7%
Cases Processed	2,531	100.0%
Cases Pending 12/31/2022	1,100	

Data provided by PACSES

^{* &}quot;Exceptions" from a Master/Conference Officer are not reported by PACSES.

2022 Paternity	No. of Cases	
Acknowledgements Filed:		
Non-Domestic Relations Section	482	91.1%
During Conference	47	8.9%
Non-Stipulated (post genetic test)	0	
Pre-Trial Conference	0	
Total	529	100.0%
Established:		
Stipulated by Genetic Tests	48	37.5%
Default - Father Failed to Appear	16	12.5%
Adjudication by Court Proceeding	0	
Out of State	64	50.0%
Total	128	100.0%
Cases Pending 12/31/2022	183	

Data provided by PACSES



DEFINITIONS:

ACKNOWLEDGEMENTS FILED:

NON-DOMESTIC RELATIONS SECTION: The voluntary Acknowledgement of Paternity by the alleged father. DURING CONFERENCE: The alleged father signed the Acknowledgement of Paternity-Waiver of Trial (PE-010) at the initial child support conference.

NON-STIPULATED (POST GENETIC TEST): The alleged father signed the Acknowledgement of Paternity-Waiver of Trial after genetic tests were conducted and resulted in the alleged father being determined to be the biological father. PRE-TRIAL CONFERENCE: The alleged father signed the Acknowledgement of Paternity-Waiver of Trial at the pre-trial conference.

ESTABLISHED:

STIPULATED BY GENETIC TESTS: The alleged father requested genetic tests and signed a stipulation that if the test results had a 99% or higher probability of paternity then the alleged father would be stipulated as the biological father of the child.

DEFAULT - FATHER FAILED TO APPEAR: The alleged father failed to appear after being served for either a support conference, hearing, or genetic test and a default paternity order was entered by the court.

ADJUDICATION BY COURT PROCEEDING: The alleged father was determined to be the biological father of the child through a court proceeding.

OUT OF STATE: Paternity was established in another state, "Out of state only".

2022 Population Estimate: 864,683

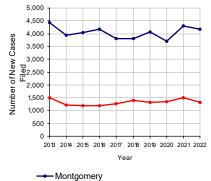
Class of County: 2A

No. of Common Pleas Court Judgeships: 24



2022 Custody/Partial Custody/Visitation	No. of Petitions	
Cases Pending 1/1/2022	811	
New Cases Filed in 2022	4,180	
Cases Available for Processing	4,991	
Processed By:		
Judge	2,348	56.7%
Non-Judicial Officer	1,547	37.4%
Administrative Review/Purge	0	
Other	246	5.9%
Cases Processed	4,141	100.0%
Cases Pending 12/31/2022	850	

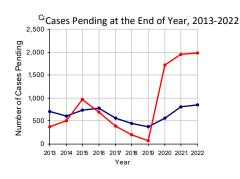




 Average of 2A Class Counties Excluding Montgomery



Note: Clearance Rate = Cases Processed / New Cases Filed



2022 Population estimate: 864,683

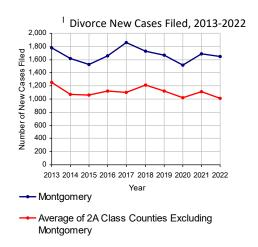
Class of County: 2A

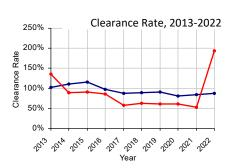
No. of Common Pleas Court Judgeships: 24



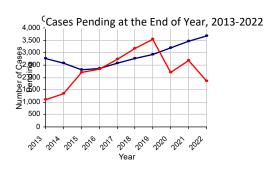
2022 Divorce	No. of Petitions	
Cases Pending 1/1/2022	3,476	
New Cases Filed in 2022	1,644	
Cases Available for Processing	5,120	
Processed By:		
Contested Before a Judge	0	
Contested Before a Non-Judicial Officer	0	
Uncontested	1,430 ^(O)	100.0%
Administrative Review/Purge	0	
Other	0	
Cases Processed	1,430	100.0%
Cases Pending 12/31/2022	3,690	

 (O) - Overinclusive, includes cases in which a judge held an evidentiary hearing.





Note: Clearance Rate = Cases Processed / New Cases Filed



2022 Population estimate: 864,683

Class of County: 2A

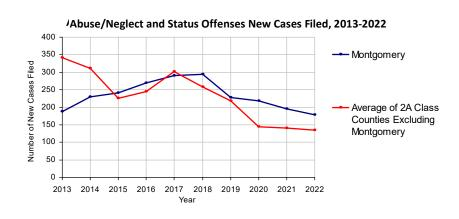
No. of Common Pleas Court Judgeships: 24



2022 Juvenile Dependency - Petitions Pending Adjudication

	Abuse/ Neglect	Status Offenses	Total
Cases Pending 1/1/2022	27	2	29
New Petitions Filed in 2022	174	5	179
Other	35	0	35
Total Petitions Available for Processing	236	7	243
Processed by:			
Adjudicated Dependent			
Judge	188	2	190
Juvenile Court Hearing Officer	2	0	2
Adjudicated NOT Dependent			
Judge	1	2	3
Juvenile Court Hearing Officer	0	0	0
Withdrawn/Dismissed/Transferred	16	1	17
Other	9	0	9
Total Petitions Processed	216	5	221
Cases Pending 12/31/2022	20	2	22

Data provided by CPCMS



Last Modified: August 30, 2023 Page 9

2022 Population estimate: 864,683

Class of County: 2A

No. of Common Pleas Court Judgeships: 24



2022 Juvenile Dependency - Adjudicated Dependent Inventory

	Abuse/ Neglect		Status Offenses	,	Total	
Cases Pending 1/1/2022	351		9		360	
New Adjudicated Dependent Cases	190		2		192	
Other	7		0		7	
Total Adjudicated Dependent Cases	548		11		559	
Court Supervision Terminated:						
Family Reunification	49	22.6%	1	25.0%	50	22.6%
Adoption	59	27.2%	0		59	26.7%
Placement with a Relative/Guardian	68	31.3%	3	75.0%	71	32.1%
Aged Out	30	13.8%	0		30	13.6%
Other Permanency Outcomes*	2	0.9%	0		2	0.9%
Other**	9	4.1%	0		9	4.1%
Total Adjudicated Dependent Cases Terminated	217	100.0%	4	100.0%	221	100.0%
Cases Pending 12/31/2022	331		7		338	

Data provided by CPCMS

Last Modified: August 30, 2023 Page 10

^{*} Other Permanency Outcomes include: adjudicated delinquent, death due to natural causes, emancipation, permanent living arrangement, and parent has come forward.

^{**} Other includes cases where court supervision is terminated due to transfer out of jurisdiction, withdrawal and administrative closure.

2022 Population estimate: 864,683

Class of County: 2A

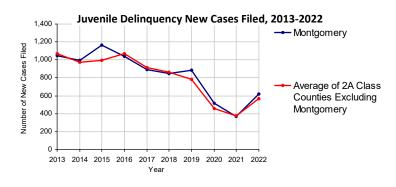
No. of Common Pleas Court Judgeships: 24



2022 Juvenile Delinquency - Cases Pending Disposition

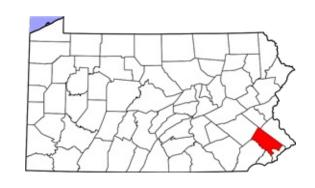
Begin Pending	325
New Cases	620
Consent Decree Revoked	4
Informal Adjustment Program Revoked	0
Alternative Program Revoked	0
Warrant Returned	17
Other	74
Total Cases Available for Disposition	1,040
Warrant Issued	27
Disposed by:	
Adjudicated Delinquent by a Judge	249
Adjudicated Delinquent by a Juvenile	
Court Hearing Officer	0
Consent Decree Entered	90
Informal Adjustment Program Entered	64
Warned and Counseled (Pre-Petition)	0
Dismissed/Withdrawn/Transferred	228
Transferred to Criminal Court	0
Other	70
Total Cases Disposed	701
End Pending	312
Total Cases Disposed	701

Data provided by CPCMS



2022 Population: 864,683 Class of County: 2A

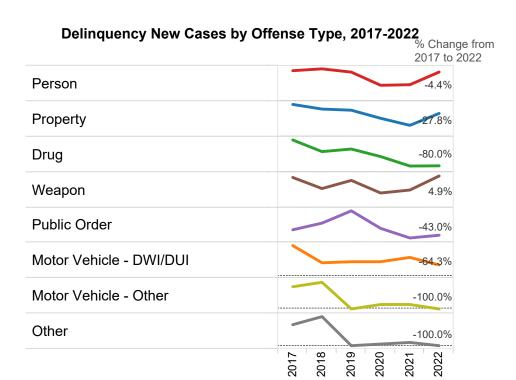
No. of Common Pleas Judgeships: 24



2022 Delinquency - New Cases by Offense Type

Case Type	Felony	Misdemeanor	Summary	Total	
Person	124	182	0	306	49.4%
Property	101	81	0	182	29.4%
Drug	4	26	0	30	4.8%
Weapon	15	28	0	43	6.9%
Public Order	19	30	0	49	7.9%
Motor Vehicle - DWI/DUI	0	10	0	10	1.6%
Motor Vehicle - Other	0	0	0	0	0.0%
Other	0	0	0	0	0.0%
Total	263	357	0	620	100.0%
	42.4%	57.6%	0.0%	100.0%	

Data provided by CPCMS



Last Modified: August 21, 2023

Page 12

2022 Population estimate: 864,683

Class of County: 2A

No. of Common Pleas Court Judgeships: 24



2022 Juvenile Delinquency - Formal Dispositions

Begin Pending	223
Adjudicated Delinquent by a Judge	249
Adjudicated Delinquent by a Juvenile Court Hearing Officer	0
Warrant Returned	6
Other	14
Total Adjudicated Delinquent Cases	492
Warrant Issued	28
Court Supervision Terminated:	
Conditions Satisfied	183
Compelling Reasons	1
Reached Age 21	10
Transferred to Another Juvenile Court	6
Other	12
Total Adjudicated Delinquent Cases	040
Terminated	212
End Pending	252

(R) - Revised

Data provided by CPCMS

Page 13

2022 Population estimate: 864,683

Class of County: 2A

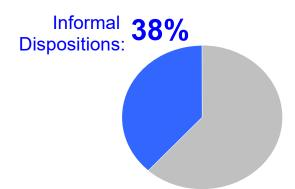
No. of Common Pleas Court Judgeships: 24



2022 Juvenile Delinquency - Informal Dispositions

Pending Consent Decrees	35
Pending Informal Adjustments	31
New Consent Decrees	90
New Informal Adjustments	64
Warrant Returned	0
Other	1
Cases Informally Disposed	221
Warrant Issued	0
Terminated by:	
Consent Decree Completed	76
Informal Adjustment Completed	8
Consent Decree Revoked	4
Informal Adjustment Program Revoked	0
Other	46
Total Informally Disposed Cases Terminated	134
End Pending	87
(D) Desired	

(R) - Revised Data provided by CPCMS



Delinquency Cases are disposed either formally, at a proceeding held before a judge or hearing officer, or informally without a proceeding. Informal dispositions include informal adjustments supervised by a juvenile probation officer; consent decrees agreed upon with the District Attorney after a petition is filed; or other prepetition process by the juvenile probation department.

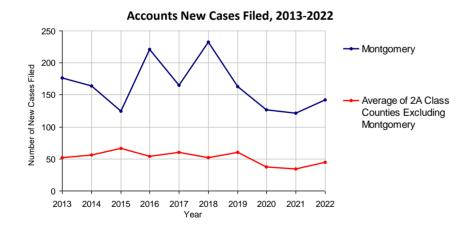
2022 Population estimate: 864,683

Class of County: 2A

No. of Common Pleas Court Judgeships: 24



2022 Accounts	No. of Cases	
Cases Pending 1/1/2022	0	
New Cases Filed in 2022	142	
Cases Available for Processing	142	
Processed By:		
Contested before a Judge	49	38.0%
Contested before a Non-Judicial Officer	0	
Uncontested	75	58.1%
Other	5	3.9%
Cases Processed	129	100.0%
Cases Pending 12/31/2022	13	



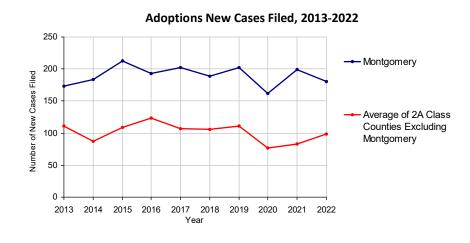
2022 Population estimate: 864,683

Class of County: 2A

No. of Common Pleas Court Judgeships: 24



2022 Adoptions		No. of Cases	
Cases Pending 1/1/2022		102	
New Cases Filed in 2022		180	
Cases Available for Processing		282	
Processed By:			
Contested before a Judge	Granted	0	
	Denied	0	
Uncontested	Granted	178	100.0%
	Denied	0	
Other		0	
Cases Processed		178	100.0%
Cases Pending 12/31/2022		104	



2022 Population estimate: 864,683

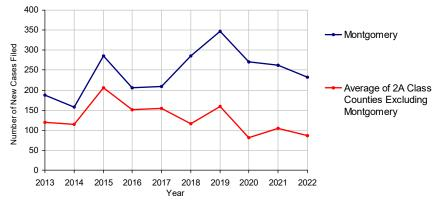
Class of County: 2A

No. of Common Pleas Court Judgeships: 24



2022 Relinquishments/Terminations	No. of Cases	
Cases Pending 1/1/2022	280	
New Cases Filed in 2022	232	
Cases Available for Processing	512	
Processed By:		
Contested before a Judge	163	84.9%
Uncontested	29	15.1%
Other	0	
Cases Processed	192	100.0%
Cases Pending 12/31/2022	320	

Relinquishments/Terminations New Cases Filed, 2013-2022



2022 Population estimate: 864,683

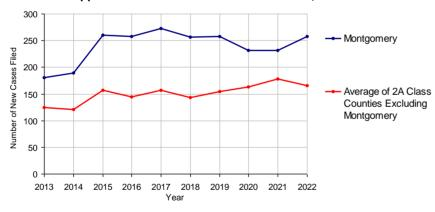
Class of County: 2A

No. of Common Pleas Court Judgeships: 24



2022 Appointment of Guardians	No. of Cases	
Cases Pending 1/1/2022	92	
New Cases Filed in 2022	258	
Cases Available for Processing	350	
Processed By:		
Contested before a Judge	184	98.4%
Uncontested	0	
Other	3	1.6%
Cases Processed	187	100.0%
Cases Pending 12/31/2022	163	

Appointment of Guardians New Cases Filed, 2013-2022



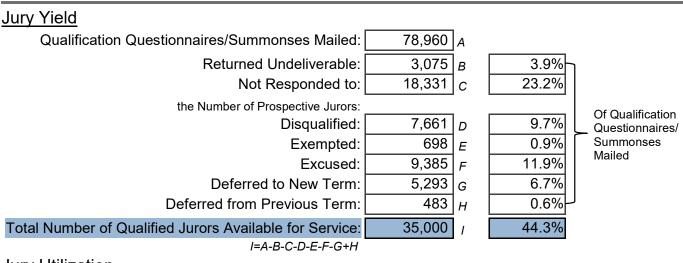
2022 Population estimate: 864,683

Class of County: 2A

No. of Common Pleas Court Judgeships: 24



2022 Jury Yield and Utilization



Jury Utilization

the Number of Jurors:

Reporting for Service:	9,464
Told Not to Report for Service:	38,719
Sent to Courtroom for Jury Selection (Voir Dire):	6,977
Impaneled or Sworn (jurors/alternates):	1,209
Removed for Cause/Hardship:	1,376
Removed by Peremptory Challenge:	1,133

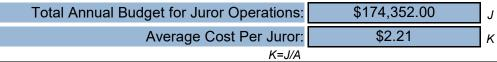
Number of Jury Trials Started: 91

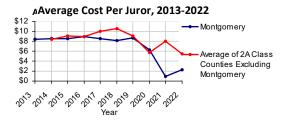
Pool Days: 120
Zero Panel Days 14

27.0%	Of Jurors Qualified
110.6%	and Available
73.7%	Of Jurors Reporting
12.8%	for Service

11.7% (Of Pool Days)

Jury Costs



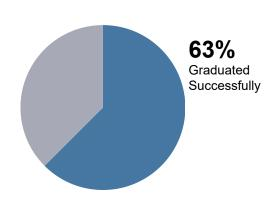


Last Modified: October 9, 2023 Page 19

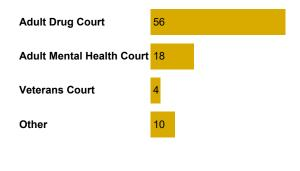
2022 Problem Solving Courts

64 Discharges

Of All Court Participants Discharged:



88 Admissions



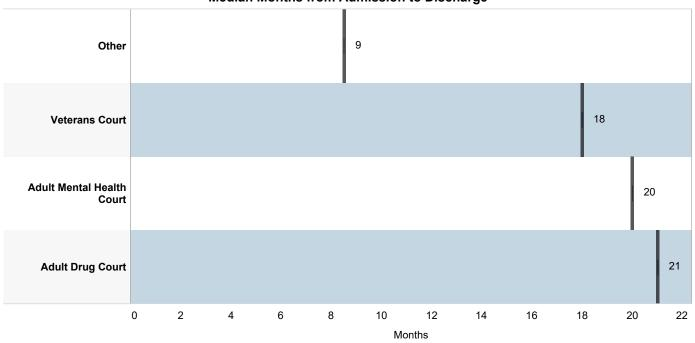
Discharge Reason

	Successfully Completed	Unsuccessful/ New Offense	Unsuccessful /Non-Compliant	Voluntarily Withdrew	Unsuccessful /Absconded	Other	Total Discharges
Adult Drug Court	21 (72.4%)	1 (3.4%)	5 (17.2%)			2 (6.9%)	29 (100.0%)
Adult Mental Health Court	13 (59.1%)		3 (13.6%)	3 (13.6%)	2 (9.1%)	1 <i>(4.5%)</i>	22 (100.0%)
Veterans Court	3 (100.0%)						3 (100.0%)
Other	3 (30.0%)	3 (30.0%)	1 <i>(10.0%)</i>	1 (10.0%)	2 (20.0%)		10 (100.0%)

Last Modified: October 9, 2023 Page 20

2022 Problem Solving Courts





Page 21

Among successful graduates, there was a 230% increase in employment.

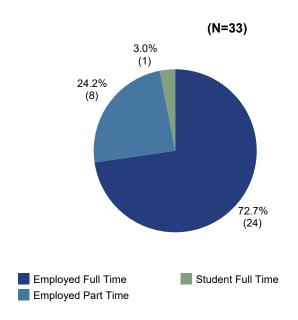
Employed (N=40)

At Admission 25.0% (10)

At Discharge 82.5% (33)

23% (15) of all participants have improved in **education level** at discharge.

73% of the employed successful graduates were employed full time:



Last Modified: October 9, 2023

DEPARTMENT OF RESEARCH & STATISTICS

KIM NIEVES, PH.D.
DIRECTOR

ANDREW GINDER, MPA
ASSISTANT DIRECTOR

YAN LIU, M.S.
SENIOR STATISTICAL ANALYST

SASANKA ADIKARI, PH.D DATA SCIENTIST

AMANDA PEREIRA RESEARCH ASSISTANT