





ANDREA B. TUOMINEN COURT ADMINISTRATOR OF PENNSYLVANIA



We are pleased to provide you with a copy of the 2022 County Caseload Display pages. They can also be viewed on the AOPC webpage at <u>www.pacourts.us</u> in the *News & Statistics* section under *Research & Statistics*.

Should you have any questions or comments, please do not hesitate to contact me at 717.231.3300.

Sincerely,

Bosquital

Sasanka Adikari, Ph.D. Data Scientist Department of Research and Statistics

Table of Contents

CPCMS Criminal	Page 1
CPCMS Criminal - New Cases by Case Type	Page 2
Civil	Page 3
Civil - Docketed Cases Listed by Case Type	Page 4
Protection From Abuse	Page 5
Spousal & Child Support and Paternity	Page 6
Custody/Partial Custody/Visitation	Page 7
Divorce	Page 8
Juvenile Dependency - Active Dependent Inventory	Page 9
Juvenile Dependency - Adjudicated Dependent Inventory	Page 10
Juvenile Delinquency - Cases Pending Disposition	Page 11
Juvenile Delinquency - New Cases by Case Type	Page 12
Juvenile Delinquency - Formal Dispositions	Page 13
Juvenile Delinquency - Informal Dispositions	Page 14
Accounts	Page 15
Adoptions	Page 16
Relinquishments/Terminations	Page 17
Appointment of Guardians	Page 18
Jury Yield and Utilization	Page 19

2022 Population estimate: 46,114 Class of County: 6th No. of Common Pleas Court Judgeships: 2 (Perry and Juniata combined)

2022 Criminal	No. of Cases	
Cases Pending 1/1/2022	327	
New Cases Filed in 2022	709	
Reopened Cases	34	
Cases Available for Processing	1,070	
Processed by:		
Withdrawn/Dismissed	49	6.8%
Diversionary Disposition*	118	16.3%
Guilty Plea	525	72.7%
Non-Jury Trial	2	0.3%
Jury Trial	4	0.6%
Inactive	21	2.9%
Other	3	0.4%
Total Cases Processed	722	100.0%
Cases Pending 12/31/2022	348	

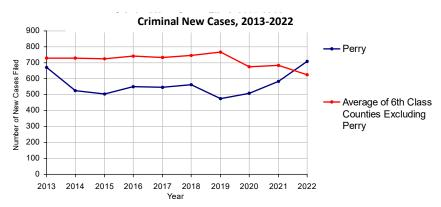


Age of Pend as of 12/3	•	es
0-60 Days	110	31.6%
61-120 Days	87	25.0%
121-180 Days	51	14.7%
181-240 Days	22	6.3%
241-300 Days	19	5.5%
301-360 Days	12	3.4%
Over 360 Days	47	13.5%
Total	348	100.0%

Data provided by CPCMS

Cases Awaiting Sentencing

* Includes other diversionary programs such as Veterans Court.



105

2022 Population: 46,114 Class of County: 6th No. of Common Pleas Judgeships: 2 (Perry and Juniata combined)



2022 Criminal - New Cases by Offense Type

Case Type	Felony	Misdemeanor	Summary	Total	
Person	57	42	0	99	14.0%
Property	61	30	0	91	12.8%
Drug	23	73	0	96	13.5%
Weapon	6	3	0	9	1.3%
Public Order	25	38	1	64	9.0%
Motor Vehicle - DWI/DUI	39	299	0	338	47.7%
Motor Vehicle - Other	1	5	0	6	0.8%
Other	6	0	0	6	0.8%
Total	218	490	1	709	100.0%
	30.7%	69.1%	0.1%	100.0%	

Data provided by CPCMS

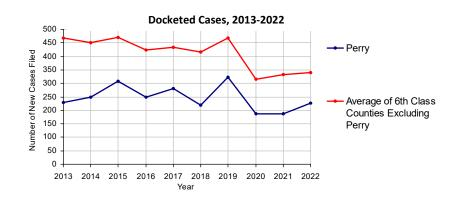
Criminal New Cases by Offe	ense Type, 2012-2022
	% Change from 2012 to 2022
Person	-16.8%
Property	45.8%
Drug	6.7%
Weapon	-18.2%
Public Order	39.1%
Motor Vehicle - DWI/DUI	94.3%
Motor Vehicle - Other	50.0%
Other	200.0%
	2012 2013 2015 2015 2017 2019 2019 2021 2022 2022

2022 Population estimate: 46,114 Class of County: 6th No. of Common Pleas Court Judgeships: 2 (Perry and Juniata combined)



2022 Civil	Civil Action	Other	Total			
Cases Pending 1/1/2022	538	572	1,110 ^{(F}	" २)		
Docketed Cases	119	107	226			
Arbitration Appeals	0	0	0		-	
Transferred In	0	0	0	Age of Pendi	0	es
Returned to Active	1	0	1	as of 12/3		
Cases Available for Processing	658	679	1,337	(Civil Actio	n Only)	
-			-,	0-6 months	61	9.8%
Processed By:				7-12 months	46	<mark>7.4%</mark>
Default Judgments	4	3	7	13-18 months	66	10.6%
Cases Decided by Arbitration Boar	d 0	0	0	19-24 months	58	<mark>9.4%</mark>
Dispositive Motions	0	0	0	25-30 months	36	5.8%
Settlements	14	7	21	31-36 months	43	6.9%
Moved to Inactive Status	0	0	0	37-42 months	35	5.6%
Transferred/Withdrawn	0	1	1	43-48 months	26	4.2%
Dismissed/Discontinued	19	3	22	49-54 months	14	2.3%
Administrative Purge	0	0	0	55-60 months	16	2.6%
Other	1	3	4	61-66 months	23	3.7%
Jury Trial	0	0	0	67-72 months	26	4.2%
Non-Jury Trial	0	0	0	Over 72 months	170	27.4%
Total Cases Processed	38	17	55	Total	620	100.0%
Cases Pending 12/31/2022	620	662	1,282			

(R) - Revised



2022 Population estimate: 46,114 Class of County: 6th No. of Common Pleas Court Judgeships: 2 (Perry and Juniata combined)



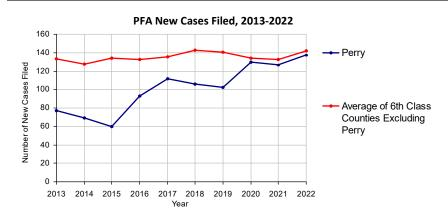
2022 Civil - Docketed Cases Listed by Case Type

13	5.8%	REAL PROPERTY	59	26.1%
		Ejectment*	4	
1		Eminent Domain/Condemnation*	0	
0		Ground Rent	0	
5		-	1	
0		•	•	
5			49	
0			_	
0			1	
2			1	
0		Other*	3	
0			12	5.3%
0				0.070
0		-	0	
0				
0				
0		<u>.</u> .	1	
		.	3	
0				
0			-	
0			37	16.4%
0		Common Law/		
0		Statutory Arbitration*	0	
105	AG 50/		0	
105	40.5 /	Mandamus*	1	
1		Non-Domestic Relations		
62		Restraining Order*	0	
		Quo Warranto*	0	
		Replevin*	4	
1		Other*	32	
2				400.0%
		IUTAL DUCKETED CASES:	226	100.0%
Class /	Action Suits:	0 MDJ Appeals:		4 1.8%
	1 0 5 0 0 2 0 0 0 0 0 0 0 0 0 0 0 0 0 0 0	1 0 5 0 0 5 0 0 2 0 0 0 0 0 0 0 0 0 0 0 0	1Ejectment*1Eminent Domain/Condemnation*0Ground Rent1Landlord/Tenant Dispute0Mortgage Foreclosure: Residential* Commercial*0Partition of Real Property*0Quiet Title*0Other*0CIVIL APPEALS0Other*0Board of Assessment*0Dept. of Transportation*0Dept. of Transportation*0Zoning Board*0Statutory Appeal - Other*0Common Law/0Common Law/1Statutory Judgment*1Non-Domestic Relations Restraining Order*0Quo Warranto*1Other*1TOTAL DOCKETED CASES:	Ejectment*41Eijectment*40Ground Rent00Ground Rent00Landlord/Tenant Dispute10Mortgage Foreclosure: Residential*490Commercial*02Partition of Real Property*10Other*30CIVIL APPEALS120CIVIL APPEALS120Board of Assessment*00Board of Assessment*00Dept. of Transportation*30Other*50MISCELLANEOUS370Common Law/01Non-Domestic Relations01Non-Domestic Relations11Non-Domestic Relations039Quo Warranto*01Other*322TOTAL DOCKETED CASES:226

*Civil Other

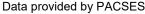


2022 Protection From Abuse	No. of Petitions	j
Cases Pending 1/1/2022	0	
New Cases Filed in 2022	138	
Of these, Petitions Requesting Temporary Orders: 138 (100.0%) Temporary Orders DENIED: 12 (8.7%), Temporary Orders GRANTED: 126 (91.3%)		
Cases Available for Processing	138	
Processed By:		
Temporary Order DENIED After Ex Parte Hearing and No Evidentiary Hearing Scheduled	3	2.3%
Temporary Order DISMISSED After Evidentiary Hearing and No Final Order Entered	44	34.4%
Final Order DENIED After Evidentiary Hearing Before a Judge or a Judicial Officer	0	
Final Order GRANTED After Evidentiary Hearing Before a Judge or a Judicial Officer	34	26.6%
Plaintiff Did Not Appear For Evidentiary Hearing	3	2.3%
Final Order by STIPULATION OR AGREEMENT Between the Parties	41	32.0%
Petition WITHDRAWN by Plaintiff	3	2.3%
TRANSFERRED to Another Jurisdiction	0	
Other	0	
Cases Processed	128	100.0%
Cases Pending 12/31/2022	10	



2022 Population estimate: 46,114 Class of County: 6th No. of Common Pleas Court Judgeships: 2 (Perry and Juniata combined)

2022 Spousal & Child Support	No. of Petitions	6
Cases Pending 1/1/2022	79	
New Cases Filed in 2022	380	
Dockets Transferred In (+)	15	
Dockets Transferred Out (-)	9	
Cases Available for Processing	465	
Processed By:		
Judge	29	7.3%
Intake Officer	366	92.7%
Hearing Officer	0	
Other	0	
Cases Processed	395	100.0%
Cases Pending 12/31/2022	70	
Cases Pending 12/31/2022	70	

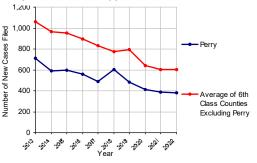


2022 Paternity	No. of Cases	
Acknowledgements Filed:		
Non-Domestic Relations Section	56	77.8%
During Conference	0	
Non-Stipulated (post genetic test)	2	2.8%
Pre-Trial Conference	14	19.4%
Total	72	100.0%
Established:		
Stipulated by Genetic Tests	12	92.3%
Default - Father Failed to Appear	0	
Adjudication by Court Proceeding	0	
Out of State	1	7.7%
Total	13	100.0%
Cases Pending 12/31/2022	5	

Data provided by PACSES



Spousal & Child Support New Cases Filed, 2013-2022



DEFINITIONS:

ACKNOWLEDGEMENTS FILED:

NON-DOMESTIC RELATIONS SECTION: The voluntary Acknowledgement of Paternity by the alleged father. DURING CONFERENCE: The alleged father signed the Acknowledgement of Paternity-Waiver of Trial (PE-010) at the initial child support conference.

NON-STIPULATED (POST GENETIC TEST): The alleged father signed the Acknowledgement of Paternity-Waiver of Trial after genetic tests were conducted and resulted in the alleged father being determined to be the biological father. PRE-TRIAL CONFERENCE: The alleged father signed the Acknowledgement of Paternity-Waiver of Trial at the pre-trial conference.

ESTABLISHED:

STIPULATED BY GENETIC TESTS: The alleged father requested genetic tests and signed a stipulation that if the test results had a 99% or higher probability of paternity then the alleged father would be stipulated as the biological father of the child.

DEFAULT - FATHER FAILED TO APPEAR: The alleged father failed to appear after being served for either a support conference, hearing, or genetic test and a default paternity order was entered by the court.

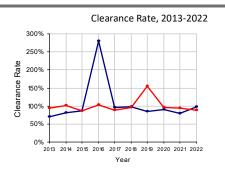
ADJUDICATION BY COURT PROCEEDING: The alleged father was determined to be the biological father of the child through a court proceeding.

OUT OF STATE: Paternity was established in another state, "Out of state only".

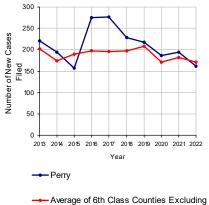
2022 Population Estimate: 46,114 Class of County: 6th No. of Common Pleas Court Judgeships: 2 (Perry and Juniata combined)



2022 Custody/Partial Custody/Visitation	No. of Petitions	
Cases Pending 1/1/2022	200	
New Cases Filed in 2022	162	
Cases Available for Processing	362	
Processed By:		
Judge	77	49.0%
Non-Judicial Officer	47	29.9%
Administrative Review/Purge	0	
Other	33	21.0%
Cases Processed	157	100.0%
Cases Pending 12/31/2022	205	

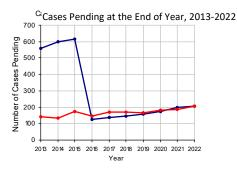


^C Custody/Partial Custody/Visitation New Cases Filed, 2013-2022



Perry

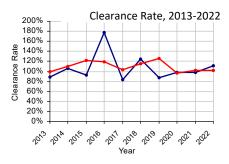
Note: Clearance Rate = Cases Processed / New Cases Filed



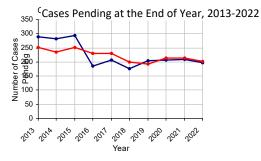
2022 Population estimate: 46,114 Class of County: 6th No. of Common Pleas Court Judgeships: 2 (Perry and Juniata combined)

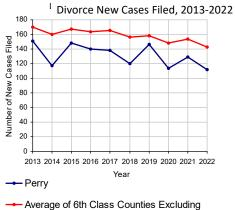


2022 Divorce	No. of Petitions	
Cases Pending 1/1/2022	209	
New Cases Filed in 2022	112	
Cases Available for Processing	321	
Processed By:		
Contested Before a Judge	0	
Contested Before a Non-Judicial Officer	5	4.0%
Uncontested	115	92.7%
Administrative Review/Purge	0	
Other	4	3.2%
Cases Processed	124	100.0%
Cases Pending 12/31/2022	197	



Note: Clearance Rate = Cases Processed / New Cases Filed





 Average of 6th Class Counties Excludir Perry

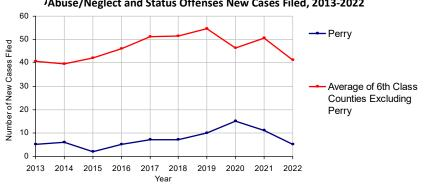
2022 Population estimate: 46,114 Class of County: 6th No. of Common Pleas Court Judgeships: 2 (Perry and Juniata combined)



2022 Juvenile Dependency - Petitions Pending Adjudication

	Abuse/ Neglect	Status Offenses	Total
Cases Pending 1/1/2022	2	0	2
New Petitions Filed in 2022	4	1	5
Other	0	1	1
Total Petitions Available for Processing	6	2	8
Processed by:			
Adjudicated Dependent			
Judge	4	2	6
Juvenile Court Hearing Officer	0	0	0
Adjudicated NOT Dependent			
Judge	0	0	0
Juvenile Court Hearing Officer	0	0	0
Withdrawn/Dismissed/Transferred	2	0	2
Other	0	0	0
Total Petitions Processed	6	2	8
Cases Pending 12/31/2022	0	0	0

Data provided by CPCMS



Abuse/Neglect and Status Offenses New Cases Filed, 2013-2022

2022 Population estimate: 46,114 Class of County: 6th No. of Common Pleas Court Judgeships: 2 (Perry and Juniata combined)



2022 Juvenile Dependency - Adjudicated Dependent Inventory

	Abuse/ Neglect		Status Offenses	5	Total	
Cases Pending 1/1/2022	16		0		16	
New Adjudicated Dependent Cases	4		2		6	
Other	0		0		0	
Total Adjudicated Dependent Cases	20		2		22	
Court Supervision Terminated:						
Family Reunification	4	50.0%	0		4	44.4%
Adoption	2	25.0%	0		2	22.2%
Placement with a Relative/Guardian	0		0		0	
Aged Out	2	25.0%	0		2	22.2%
Other Permanency Outcomes*	0		0		0	
Other**	0		1	100.0%	1	11.1%
Total Adjudicated Dependent Cases Terminated	8	100.0%	1	100.0%	9	100.0%
Cases Pending 12/31/2022	12		1		13	

Data provided by CPCMS

* Other Permanency Outcomes include: adjudicated delinquent, death due to natural causes, emancipation, permanent living arrangement, and parent has come forward.

** Other includes cases where court supervision is terminated due to transfer out of jurisdiction, withdrawal and administrative closure.

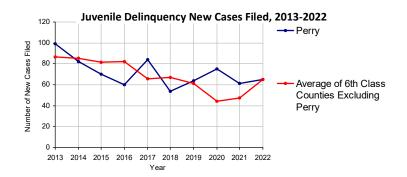
2022 Population estimate: 46,114 Class of County: 6th No. of Common Pleas Court Judgeships: 2 (Perry and Juniata combined)



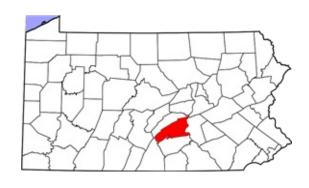
2022 Juvenile Delinquency - Cases Pending Disposition

Begin Pending	137
New Cases	65
Consent Decree Revoked	2
Informal Adjustment Program Revoked	0
Alternative Program Revoked	0
Warrant Returned	0
Other	11
Total Cases Available for Disposition	215
Warrant Issued	0
Disposed by:	
Adjudicated Delinquent by a Judge	21
Adjudicated Delinquent by a Juvenile	
Court Hearing Officer	0
Consent Decree Entered	26
Informal Adjustment Program Entered	0
Warned and Counseled (Pre-Petition)	0
Dismissed/Withdrawn/Transferred	6
Transferred to Criminal Court	0
Other	28
Total Cases Disposed	81
End Pending	134

Data provided by CPCMS



2022 Population: 46,114 Class of County: 6th No. of Common Pleas Judgeships: 2 (Perry and Juniata combined)



2022 Delinquency - New Cases by Offense Type

Case Type	Felony	Misdemeanor	Summary	Total	
Person	9	10	0	19	29.2%
Property	5	11	0	16	24.6%
Drug	2	15	0	17	26.2%
Weapon	0	3	0	3	4.6%
Public Order	2	4	0	6	9.2%
Motor Vehicle - DWI/DUI	0	4	0	4	6.2%
Motor Vehicle - Other	0	0	0	0	0.0%
Other	0	0	0	0	0.0%
Total	18	47	0	65	100.0%
	27.7%	72.3%	0.0%	100.0%	

Data provided by CPCMS

Delinquency New Cases b	by Offense Type, 2017-2022 % Change from 2017 to 2022
Person	-24.0%
Property	54.3%
Drug	21.4%
Weapon	25.0%
Public Order	50.0%
Motor Vehicle - DWI/DUI	100.0%
Motor Vehicle - Other	
Other	
	2017 2018 2019 2020 2021 2021 2022

2022 Population estimate: 46,114 Class of County: 6th No. of Common Pleas Court Judgeships: 2 (Perry and Juniata combined)



2022 Juvenile Delinquency - Formal Dispositions

Begin Pending	108
Adjudicated Delinquent by a Judge	21
Adjudicated Delinquent by a Juvenile Court Hearing Officer	0
Warrant Returned	0
Other	0
Total Adjudicated Delinquent Cases	129
Warrant Issued	0
Court Supervision Terminated:	
Conditions Satisfied	20
Compelling Reasons	1
Reached Age 21	1
Transferred to Another Juvenile Court	0
Other	2
Total Adjudicated Delinquent Cases Terminated	24
End Pending	105

(R) - Revised Data provided by CPCMS

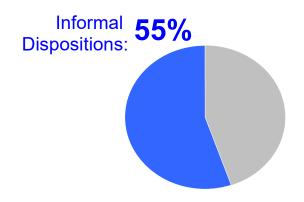
2022 Population estimate: 46,114 Class of County: 6th No. of Common Pleas Court Judgeships: 2 (Perry and Juniata combined)



2022 Juvenile Delinquency - Informal Dispositions

Pending Consent Decrees	23
Pending Informal Adjustments	6
New Consent Decrees	26
New Informal Adjustments	0
Warrant Returned	0
Other	4
Cases Informally Disposed	59
Warrant Issued	0
Terminated by:	
Consent Decree Completed	16
Informal Adjustment Completed	0
Consent Decree Revoked	2
Informal Adjustment Program Revoked	0
Other	3
Total Informally Disposed Cases Terminated	21
End Pending	38

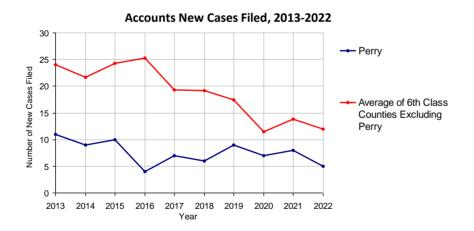
(R) - Revised Data provided by CPCMS



Delinquency Cases are disposed either formally, at a proceeding held before a judge or hearing officer, or informally without a proceeding. Informal dispositions include informal adjustments supervised by a juvenile probation officer; consent decrees agreed upon with the District Attorney after a petition is filed; or other prepetition process by the juvenile probation department.

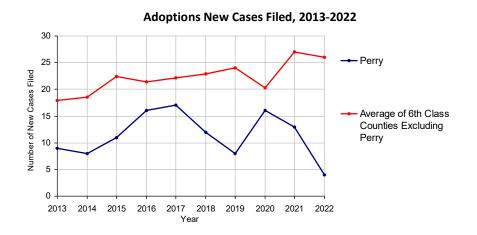


2022 Accounts	No. of Cases	
Cases Pending 1/1/2022	2	
New Cases Filed in 2022	5	
Cases Available for Processing	7	
Processed By:		
Contested before a Judge	0	
Contested before a Non-Judicial Officer	0	
Uncontested	5	100.0%
Other	0	
Cases Processed	5	100.0%
Cases Pending 12/31/2022	2	



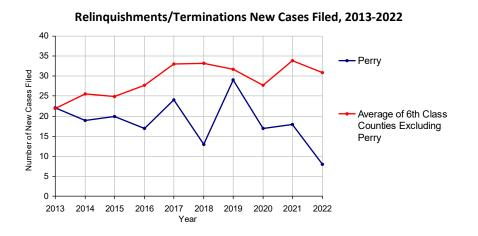


2022 Adoptions		No. of Cases	
Cases Pending 1/1/2022		2	
New Cases Filed in 2022		4	
Cases Available for Processing		6	
Processed By:			
Contested before a Judge	Granted	0	
	Denied	0	
Uncontested	Granted	5	83.3%
	Denied	0	
Other		1	16.7%
Cases Processed		6	100.0%
Cases Pending 12/31/2022		0	



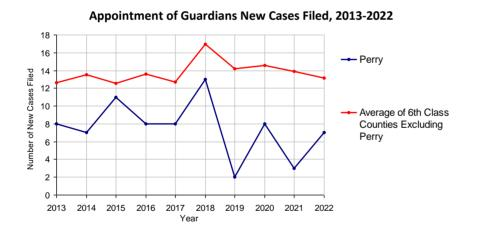


2022 Relinquishments/Terminations	No. of Cases	
Cases Pending 1/1/2022	6	
New Cases Filed in 2022	8	
Cases Available for Processing	14	
Processed By:		
Contested before a Judge	0	
Uncontested	9	100.0%
Other	0	
Cases Processed	9	100.0%
Cases Pending 12/31/2022	5	





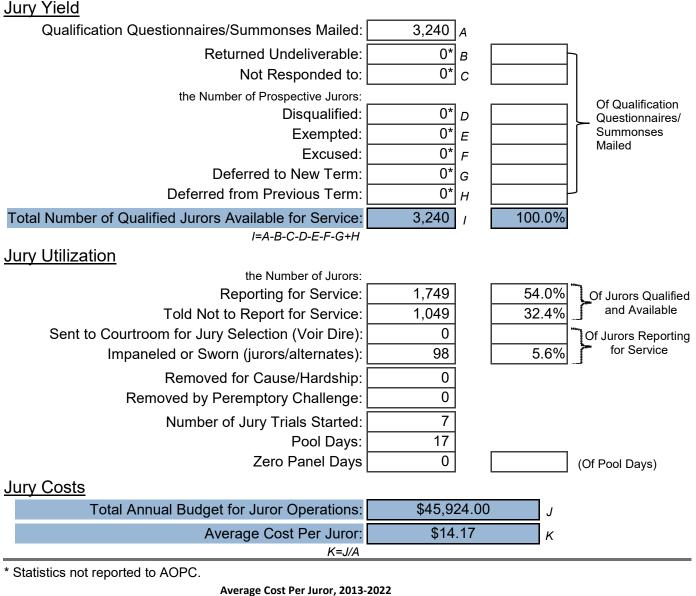
2022 Appointment of Guardians	No. of Cases	
Cases Pending 1/1/2022	0	
New Cases Filed in 2022	7	
Cases Available for Processing	7	
Processed By:		
Contested before a Judge	0	
Uncontested	6	100.0%
Other	0	
Cases Processed	6	100.0%
Cases Pending 12/31/2022	1	

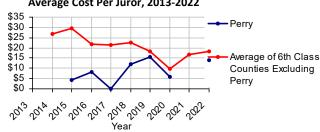


2022 Population estimate: 46,114 Class of County: 6th No. of Common Pleas Court Judgeships: 2 (Perry and Juniata combined)



2022 Jury Yield and Utilization





DEPARTMENT OF RESEARCH & STATISTICS

KIM NIEVES, PH.D. DIRECTOR

ANDREW GINDER, MPA ASSISTANT DIRECTOR

YAN LIU, M.S. SENIOR STATISTICAL ANALYST

SASANKA ADIKARI, PH.D DATA SCIENTIST

AMANDA PEREIRA RESEARCH ASSISTANT