





ANDREA B. TUOMINEN COURT ADMINISTRATOR OF PENNSYLVANIA



We are pleased to provide you with a copy of the 2022 County Caseload Display pages. They can also be viewed on the AOPC webpage at <u>www.pacourts.us</u> in the *News & Statistics* section under *Research & Statistics*.

Should you have any questions or comments, please do not hesitate to contact me at 717.231.3300.

Sincerely,

Bosquital

Sasanka Adikari, Ph.D. Data Scientist Department of Research and Statistics

# **Table of Contents**

CPCMS Criminal	Page 1
CPCMS Criminal - New Cases by Case Type	Page 2
Civil	Page 3
Civil - Docketed Cases Listed by Case Type	Page 4
Protection From Abuse	Page 5
Spousal & Child Support and Paternity	Page 6
Custody/Partial Custody/Visitation	Page 7
Divorce	Page 8
Juvenile Dependency - Active Dependent Inventory	Page 9
Juvenile Dependency - Adjudicated Dependent Inventory	Page 10
Juvenile Delinquency - Cases Pending Disposition	Page 11
Juvenile Delinquency - New Cases by Case Type	Page 12
Juvenile Delinquency - Formal Dispositions	Page 13
Juvenile Delinquency - Informal Dispositions	Page 14
Accounts	Page 15
Adoptions	Page 16
Relinquishments/Terminations	Page 17
Appointment of Guardians	Page 18
Jury Yield and Utilization	Page 19

2022 Population estimate: 60,558 Class of County: 6th No. of Common Pleas Court Judgeships: 2

2022 Criminal	No. of Cases	
Cases Pending 1/1/2022	323	
New Cases Filed in 2022	625	
Reopened Cases	58	
Cases Available for Processing	1,006	
Processed by:		
Withdrawn/Dismissed	34	5.1%
Diversionary Disposition*	104	15.5%
Guilty Plea	437	64.9%
Non-Jury Trial	0	
Jury Trial	7	1.0%
Inactive	84	12.5%
Other	7	1.0%
Total Cases Processed	673	100.0%
Cases Pending 12/31/2022	333	

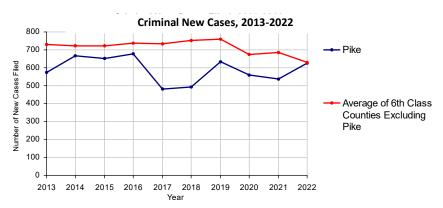


Age of Pend as of 12/3	•	es
0-60 Days	87	26.1%
61-120 Days	68	20.4%
121-180 Days	50	15.0%
181-240 Days	23	6.9%
241-300 Days	22	6.6%
301-360 Days	5	1.5%
Over 360 Days	78	23.4%
Total	333	100.0%

#### Data provided by CPCMS

**Cases Awaiting Sentencing** 

\* Includes other diversionary programs such as Veterans Court.



196

2022 Population: 60,558 Class of County: 6th No. of Common Pleas Judgeships: 2



#### 2022 Criminal - New Cases by Offense Type

Case Type	Felony	Misdemeanor	Summary	Total	
Person	34	39	0	73	11.7%
Property	50	65	1	116	18.6%
Drug	33	55	0	88	14.1%
Weapon	8	10	0	18	2.9%
Public Order	24	51	0	75	12.0%
Motor Vehicle - DWI/DUI	7	242	0	249	39.8%
Motor Vehicle - Other	0	4	0	4	0.6%
Other	1	0	1	2	0.3%
Total	157	466	2	625	100.0%
	25.1%	74.6%	0.3%	100.0%	

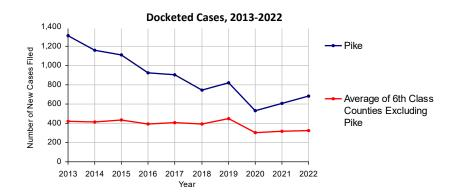
Data provided by CPCMS

#### Criminal New Cases by Offense Type, 2012-2022 % Change from 2012 to 2022 Person 9.0% Property 44.5% Drug 20/ 0.0% Weapon 97.4% Public Order Motor Vehicle - DWI/DUI 35.3% Motor Vehicle - Other Other 2012 2013 2014 2015 2016 2017 2018 2019 2021 2021 2021 2021 2022

#### Last Modified: August 21, 2023



2022 Civil	<b>Civil Action</b>	Other	Total			
Cases Pending 1/1/2022	338	489	827			
Docketed Cases	372	309	681			
Arbitration Appeals	0	1	1			
Transferred In	0	0	0	Age of Pendin	•	;s
Returned to Active	0	0	0	as of 12/31		
Cases Available for Processing	710	799	1,509	(Civil Action	Only)	
-			.,	0-6 months	199	58.2%
Processed By:				7-12 months	66	<mark>19.3%</mark>
Default Judgments	113	85	198	13-18 months	46	13.5%
Cases Decided by Arbitration Boar	d 16	2	18	19-24 months	15	4.4%
Dispositive Motions	6	0	6	25-30 months	6	1.8%
Settlements	11	6	17	31-36 months	6	1.8%
Moved to Inactive Status	0	0	0	37-42 months	1	0.3%
Transferred/Withdrawn	2	1	3	43-48 months	1	0.3%
Dismissed/Discontinued	164	61	225	49-54 months	1	0.3%
Administrative Purge	39	39	78	55-60 months	1	0.3%
Other	8	2	10	61-66 months	0	
Jury Trial	3	0	3	67-72 months	0	
Non-Jury Trial	6	4	10	Over 72 months	0	
Total Cases Processed	368	200	568	Total	342	100.0%
Cases Pending 12/31/2022	342	599	941			



2022 Population estimate: 60,558 Class of County: 6th No. of Common Pleas Court Judgeships: 2



#### 2022 Civil - Docketed Cases Listed by Case Type

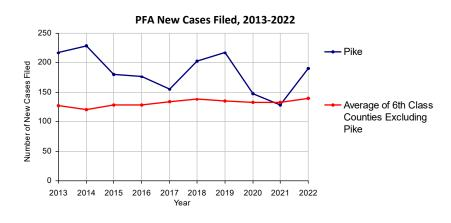
TORT	51	7.5%
(does not include mass tort)	0	
Intentional	0	
Malicious Prosecution	0	
Motor Vehicle Nuisance	29 1	
Premise Liability	9 1	
Product Liability Slander/Libel/Defamation	<mark>ו</mark> 1	
Other	10	
	10	
MASS TORT	0	
Asbestos	0	
Tobacco	0	
Toxic Tort - DES	0	
Toxic Tort - Implant	0	
Toxic Waste	0	
Other	0	
PROFESSIONAL LIABILITY	0	
Dental	0	
Legal	0	
Medical Malpractice	0	
Other	0	
CONTRACT	319	46.8%
(does not include judgments)		
Buyer Plaintiff	2	
Debt Collection: Credit Card	<mark>173</mark>	
Debt Collection: Other	117	
Employment Dispute:Discrimination	1	
Employment Dispute: Other	0	
Other	<mark>26</mark>	
Of the Docketed Cases:		
Pro Se Filings: 13 1.9%	Class	Action S

51		
REAL PROPERTY	225	33.0%
Ejectment*	14	
Eminent Domain/Condemnation*	1	
Ground Rent	0	
Landlord/Tenant Dispute	2	
Mortgage Foreclosure:		
Residential*	142	
Commercial*	4	
Partition of Real Property*	7	
Quiet Title*	44	
Other*	11	
CIVIL APPEALS	23	3.4%
- Administrative Agencies		
Board of Assessment*	1	
Board of Elections*	0	
Dept. of Transportation*	8	
Zoning Board*	2	
Statutory Appeal - Other*	0	
Other*	12	
MISCELLANEOUS	63	9.3%
Common Law/		
Statutory Arbitration*	0	
Declaratory Judgment*	2	
Mandamus*	0	
Non-Domestic Relations		
Restraining Order*	4	
Quo Warranto*	0	
Replevin*	6	
Other*	51	
TOTAL DOCKETED CASES:	681	100.0%
0 MDJ Appeals:	: 1	5 2.2%

\*Civil Other



2022 Protection From Abuse	No. of Petitions	
Cases Pending 1/1/2022	25	
New Cases Filed in 2022	190	
Of these, Petitions Requesting Temporary Orders: 190 (100.0%) Temporary Orders DENIED: 82 (43.2%), Temporary Orders GRANTED: 108 (56.8%)		
Cases Available for Processing	215	
Processed By:		
Temporary Order DENIED After Ex Parte Hearing and No Evidentiary Hearing Scheduled	52	28.9%
Temporary Order DISMISSED After Evidentiary Hearing and No Final Order Entered	4	2.2%
Final Order DENIED After Evidentiary Hearing Before a Judge or a Judicial Officer	9	5.0%
Final Order GRANTED After Evidentiary Hearing Before a Judge or a Judicial Officer	22	12.2%
Plaintiff Did Not Appear For Evidentiary Hearing	31	17.2%
Final Order by STIPULATION OR AGREEMENT Between the Parties	33	18.3%
Petition WITHDRAWN by Plaintiff	29	16.1%
TRANSFERRED to Another Jurisdiction	0	
Other	0	
Cases Processed	180	100.0%
Cases Pending 12/31/2022	35	



2022 Population estimate: 60,558 Class of County: 6th No. of Common Pleas Court Judgeships: 2

2022 Spousal & Child Support	No. of Petitions	6
Cases Pending 1/1/2022	94	
New Cases Filed in 2022	541	
Dockets Transferred In (+)	15	
Dockets Transferred Out (-)	3	
Cases Available for Processing	647	
Processed By:		
Judge	19	3.3%
Intake Officer	555	96.7%
Hearing Officer	0	
Other	0	
Cases Processed	574	100.0%
Cases Pending 12/31/2022	73	
Data provided by PACSES		

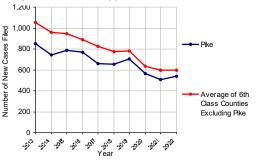
Data provided by PACSES

2022 Paternity	No. of Cases	
Acknowledgements Filed:		
Non-Domestic Relations Section	38	74.5%
During Conference	13	25.5%
Non-Stipulated (post genetic test)	0	
Pre-Trial Conference	0	
Total	51	100.0%
Established:		
Stipulated by Genetic Tests	3	8.1%
Default - Father Failed to Appear	0	
Adjudication by Court Proceeding	0	
Out of State	34	91.9%
Total	37	100.0%
Cases Pending 12/31/2022	9	

Data provided by PACSES



Spousal & Child Support New Cases Filed, 2013-2022



#### **DEFINITIONS:**

#### ACKNOWLEDGEMENTS FILED:

NON-DOMESTIC RELATIONS SECTION: The voluntary Acknowledgement of Paternity by the alleged father. DURING CONFERENCE: The alleged father signed the Acknowledgement of Paternity-Waiver of Trial (PE-010) at the initial child support conference.

NON-STIPULATED (POST GENETIC TEST): The alleged father signed the Acknowledgement of Paternity-Waiver of Trial after genetic tests were conducted and resulted in the alleged father being determined to be the biological father. PRE-TRIAL CONFERENCE: The alleged father signed the Acknowledgement of Paternity-Waiver of Trial at the pre-trial conference.

#### ESTABLISHED:

STIPULATED BY GENETIC TESTS: The alleged father requested genetic tests and signed a stipulation that if the test results had a 99% or higher probability of paternity then the alleged father would be stipulated as the biological father of the child.

DEFAULT - FATHER FAILED TO APPEAR: The alleged father failed to appear after being served for either a support conference, hearing, or genetic test and a default paternity order was entered by the court.

ADJUDICATION BY COURT PROCEEDING: The alleged father was determined to be the biological father of the child through a court proceeding.

OUT OF STATE: Paternity was established in another state, "Out of state only".

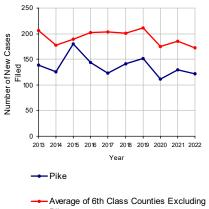
2022 Population Estimate: 60,558 Class of County: 6th No. of Common Pleas Court Judgeships: 2



2022 Custody/Partial Custody/Visitation	No. of Petitions	
Cases Pending 1/1/2022	11	
New Cases Filed in 2022	122	
Cases Available for Processing	133	
Processed By:		
Judge	30	30.0%
Non-Judicial Officer	70	70.0%
Administrative Review/Purge	0	
Other	0	
Cases Processed	100	100.0%
Cases Pending 12/31/2022	33	

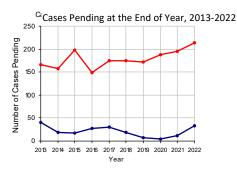


<sup>C</sup> Custody/Partial Custody/Visitation New Cases Filed, 2013-2022



Pike

Note: Clearance Rate = Cases Processed / New Cases Filed



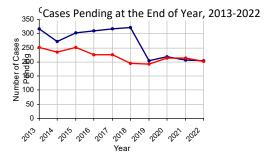
2022 Population estimate: 60,558 Class of County: 6th No. of Common Pleas Court Judgeships: 2

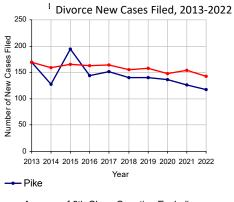


2022 Divorce	No. of Petitions	
Cases Pending 1/1/2022	207	
New Cases Filed in 2022	118	
Cases Available for Processing	325	
Processed By:		
Contested Before a Judge	0	
Contested Before a Non-Judicial Officer	18	15.0%
Uncontested	102	85.0%
Administrative Review/Purge	0	
Other	0	
Cases Processed	120	100.0%
Cases Pending 12/31/2022	205	



Note: Clearance Rate = Cases Processed / New Cases Filed





 Average of 6th Class Counties Excluding Pike

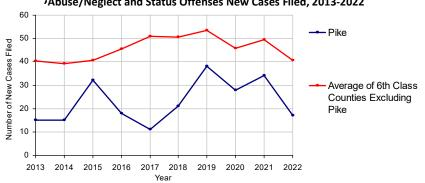
2022 Population estimate: 60,558 Class of County: 6th No. of Common Pleas Court Judgeships: 2



# 2022 Juvenile Dependency - Petitions Pending Adjudication

	Abuse/ Neglect	Status Offenses	Total
Cases Pending 1/1/2022	1	0	1
New Petitions Filed in 2022	14	3	17
Other	11	0	11
Total Petitions Available for Processing	26	3	29
Processed by:			
Adjudicated Dependent			
Judge	18	2	20
Juvenile Court Hearing Officer	0	0	0
Adjudicated NOT Dependent			
Judge	0	0	0
Juvenile Court Hearing Officer	0	0	0
Withdrawn/Dismissed/Transferred	0	0	0
Other	3	0	3
Total Petitions Processed	21	2	23
Cases Pending 12/31/2022	5	1	6

Data provided by CPCMS



Abuse/Neglect and Status Offenses New Cases Filed, 2013-2022

2022 Population estimate: 60,558 Class of County: 6th No. of Common Pleas Court Judgeships: 2



#### 2022 Juvenile Dependency - Adjudicated Dependent Inventory

	Abuse/ Neglect	(	Status Offenses	5	Total	
Cases Pending 1/1/2022	38		3		41	
New Adjudicated Dependent Cases	18		2		20	
Other	1		0		1	
Total Adjudicated Dependent Cases	57		5		62	
Court Supervision Terminated:						
Family Reunification	13	52.0%	0		13	50.0%
Adoption	0		0		0	
Placement with a Relative/Guardian	2	8.0%	0		2	7.7%
Aged Out	1	4.0%	1	100.0%	2	7.7%
Other Permanency Outcomes*	1	4.0%	0		1	3.8%
Other**	8	32.0%	0		8	30.8%
Total Adjudicated Dependent Cases Terminated	25	100.0%	1	100.0%	26	100.0%
Cases Pending 12/31/2022	32		4		36	

Data provided by CPCMS

\* Other Permanency Outcomes include: adjudicated delinquent, death due to natural causes, emancipation, permanent living arrangement, and parent has come forward.

\*\* Other includes cases where court supervision is terminated due to transfer out of jurisdiction, withdrawal and administrative closure.

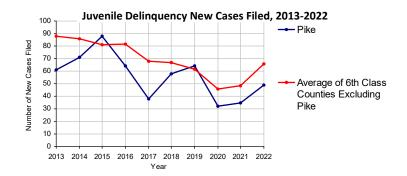
2022 Population estimate: 60,558 Class of County: 6th No. of Common Pleas Court Judgeships: 2



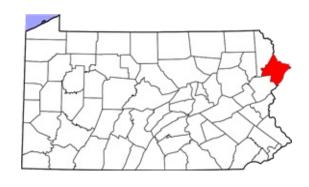
#### 2022 Juvenile Delinquency - Cases Pending Disposition

Begin Pending	22
New Cases	49
Consent Decree Revoked	0
Informal Adjustment Program Revoked	0
Alternative Program Revoked	0
Warrant Returned	0
Other	2
Total Cases Available for Disposition	73
Warrant Issued	0
Disposed by:	
Adjudicated Delinquent by a Judge	28
Adjudicated Delinquent by a Juvenile	
Court Hearing Officer	0
Consent Decree Entered	4
Informal Adjustment Program Entered	1
Warned and Counseled (Pre-Petition)	0
Dismissed/Withdrawn/Transferred	1
Transferred to Criminal Court	0
Other	4
Total Cases Disposed	38
End Pending	35

Data provided by CPCMS



2022 Population: 60,558 Class of County: 6th No. of Common Pleas Judgeships: 2



#### 2022 Delinquency - New Cases by Offense Type

Case Type	Felony	Misdemeanor	Summary	Total	
Person	6	10	0	16	32.7%
Property	1	1	0	2	4.1%
Drug	0	21	0	21	42.9%
Weapon	0	3	0	3	6.1%
Public Order	2	5	0	7	14.3%
Motor Vehicle - DWI/DUI	0	0	0	0	0.0%
Motor Vehicle - Other	0	0	0	0	0.0%
Other	0	0	0	0	0.0%
Total	9	40	0	49	100.0%
	18.4%	81.6%	0.0%	100.0%	

Data provided by CPCMS

Delinquency New Cases by	/ Offense Type, 2017-2022 % Change from 2017 to 2022
Person	45.5%
Property	-75.0%
Drug	110.0%
Weapon	-25:0%
Public Order	75.0%
Motor Vehicle - DWI/DUI	-100.0%
Motor Vehicle - Other	
Other	
	2017 2018 2019 2020 2021 2021 2022

2022 Population estimate: 60,558 Class of County: 6th No. of Common Pleas Court Judgeships: 2



#### **2022 Juvenile Delinquency - Formal Dispositions**

Begin Pending	108
Adjudicated Delinquent by a Judge	28
Adjudicated Delinquent by a Juvenile	
Court Hearing Officer	0
Warrant Returned	0
Other	0
Total Adjudicated Delinquent Cases	136
Warrant Issued	0
Court Supervision Terminated:	
Conditions Satisfied	9
Compelling Reasons	0
Reached Age 21	7
Transferred to Another Juvenile Court	0
Other	0
Total Adjudicated Delinquent Cases	
Terminated	16
End Pending	120

(R) - Revised Data provided by CPCMS

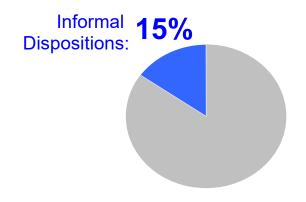
2022 Population estimate: 60,558 Class of County: 6th No. of Common Pleas Court Judgeships: 2



#### **2022 Juvenile Delinquency** - Informal Dispositions

Pending Consent Decrees	82
Pending Informal Adjustments	0
New Consent Decrees	4
New Informal Adjustments	1
Warrant Returned	0
Other	15
Cases Informally Disposed	102
Warrant Issued	0
Terminated by:	
Consent Decree Completed	0
Informal Adjustment Completed	0
Consent Decree Revoked	0
Informal Adjustment Program Revoked	0
Other	4
Total Informally Disposed Cases Terminated	4
End Pending	98

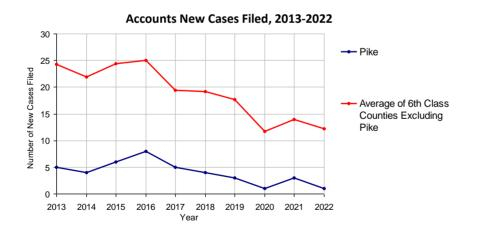
(R) - Revised Data provided by CPCMS



Delinquency Cases are disposed either formally, at a proceeding held before a judge or hearing officer, or informally without a proceeding. Informal dispositions include informal adjustments supervised by a juvenile probation officer; consent decrees agreed upon with the District Attorney after a petition is filed; or other prepetition process by the juvenile probation department.

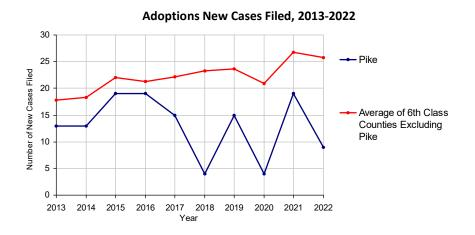


2022 Accounts	No. of Cases	
Cases Pending 1/1/2022	5	
New Cases Filed in 2022	1	
Cases Available for Processing	6	
Processed By:		
Contested before a Judge	0	
Contested before a Non-Judicial Officer	0	
Uncontested	0	
Other	0	
Cases Processed	0	
Cases Pending 12/31/2022	6	



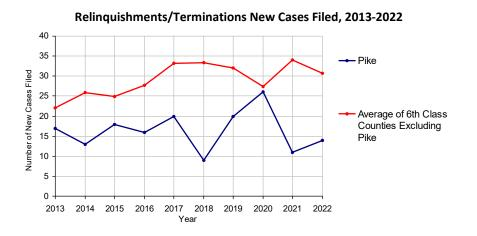


2022 Adoptions		No. of Cases	
Cases Pending 1/1/2022		15	
New Cases Filed in 2022		9	
Cases Available for Processing		24	
Processed By:			
Contested before a Judge	Granted	0	
	Denied	0	
Uncontested	Granted	19	100.0%
	Denied	0	
Other		0	
Cases Processed		19	100.0%
Cases Pending 12/31/2022		5	



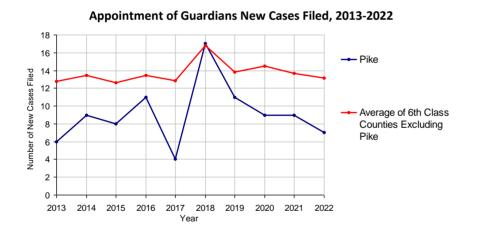


2022 Relinquishments/Terminations	No. of Cases	
Cases Pending 1/1/2022	54	
New Cases Filed in 2022	14	
Cases Available for Processing	68	
Processed By:		
Contested before a Judge	4	100.0%
Uncontested	0	
Other	0	
Cases Processed	4	100.0%
Cases Pending 12/31/2022	64	





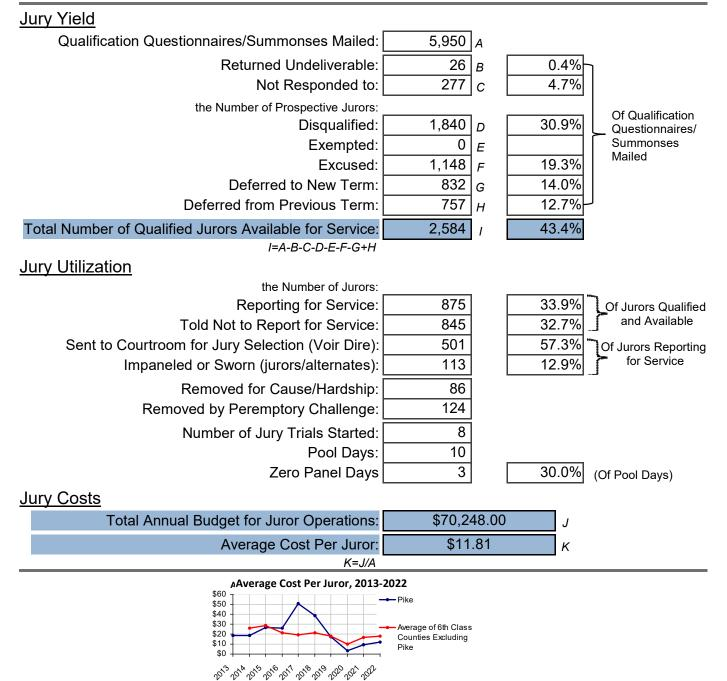
2022 Appointment of Guardians	No. of Cases	
Cases Pending 1/1/2022	9	
New Cases Filed in 2022	7	
Cases Available for Processing	16	
Processed By:		
Contested before a Judge	6	100.0%
Uncontested	0	
Other	0	
Cases Processed	6	100.0%
Cases Pending 12/31/2022	10	



2022 Population estimate: 60,558 Class of County: 6th No. of Common Pleas Court Judgeships: 2



#### 2022 Jury Yield and Utilization



Year

DEPARTMENT OF RESEARCH & STATISTICS

KIM NIEVES, PH.D. DIRECTOR

ANDREW GINDER, MPA ASSISTANT DIRECTOR

YAN LIU, M.S. SENIOR STATISTICAL ANALYST

SASANKA ADIKARI, PH.D DATA SCIENTIST

AMANDA PEREIRA RESEARCH ASSISTANT