2022 Schuylkill Court of Common Pleas Caseload Statistics for County





We are pleased to provide you with a copy of the 2022 County Caseload Display pages. They can also be viewed on the AOPC webpage at www.pacourts.us in the *News & Statistics* section under *Research & Statistics*.

Should you have any questions or comments, please do not hesitate to contact me at 717.231.3300.

Sincerely,

Sasanka Adikari, Ph.D.

Data Scientist

Department of Research and Statistics

Table of Contents

| CPCMS Criminal | Page 1 |
|---|------------|
| CPCMS Criminal - New Cases by Case Type | Page 2 |
| Civil | Page 3 |
| Civil - Docketed Cases Listed by Case Type | Page 4 |
| Protection From Abuse | Page 5 |
| Spousal & Child Support and Paternity | Page 6 |
| Custody/Partial Custody/Visitation | Page 7 |
| Divorce | Page 8 |
| Juvenile Dependency - Active Dependent Inventory | Page 9 |
| Juvenile Dependency - Adjudicated Dependent Inventory | Page 10 |
| Juvenile Delinquency - Cases Pending Disposition | Page 11 |
| Juvenile Delinquency - New Cases by Case Type | Page 12 |
| Juvenile Delinquency - Formal Dispositions | Page 13 |
| Juvenile Delinquency - Informal Dispositions | Page 14 |
| Accounts | Page 15 |
| Adoptions | Page 16 |
| Relinquishments/Terminations | Page 17 |
| Appointment of Guardians | Page 18 |
| Jury Yield and Utilization | Page 19 |
| Problem Solving Courts | Pages 20-2 |

2022 Population estimate: 143,104

Class of County: 4th

No. of Common Pleas Court Judgeships: 6



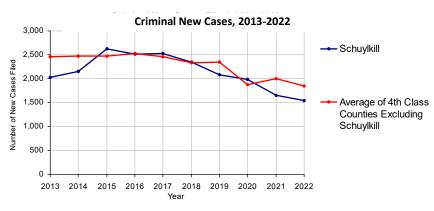
| Age of Pend as of 12/3 | • | S |
|---------------------------|-----|-------|
| 0-60 Days | 256 | 24.0% |
| 61-120 Days | 221 | 20.7% |
| 121-180 Days | 169 | 15.9% |
| 181-240 Days | 74 | 6.9% |
| 241-300 Days | 67 | 6.3% |
| 301-360 Days | 44 | 4.1% |
| Over 360 Days | 235 | 22 0% |

1,066

100.0%

Total

^{*} Includes other diversionary programs such as Veterans Court.



Data provided by CPCMS

2022 Population: 143,104 Class of County: 4th

No. of Common Pleas Judgeships: 6

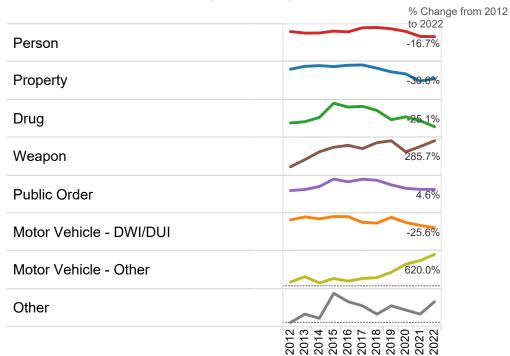


2022 Criminal - New Cases by Offense Type

| Case Type | Felony | Misdemeanor | Summary | Total | |
|-------------------------|--------|-------------|---------|--------|--------|
| Person | 109 | 146 | 0 | 255 | 16.6% |
| Property | 204 | 208 | 1 | 413 | 26.9% |
| Drug | 77 | 200 | 0 | 277 | 18.0% |
| Weapon | 27 | 27 | 0 | 54 | 3.5% |
| Public Order | 68 | 111 | 2 | 181 | 11.8% |
| Motor Vehicle - DWI/DUI | 14 | 302 | 0 | 316 | 20.6% |
| Motor Vehicle - Other | 3 | 30 | 3 | 36 | 2.3% |
| Other | 5 | 0 | 0 | 5 | 0.3% |
| Total | 507 | 1,024 | 6 | 1,537 | 100.0% |
| | 33.0% | 66.6% | 0.4% | 100.0% | |

Data provided by CPCMS

Criminal New Cases by Offense Type, 2012-2022



Last Modified: August 21, 2023

Page 2

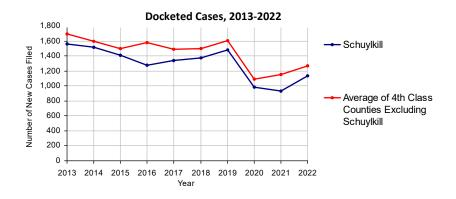
2022 Population estimate: 143,104

Class of County: 4th

No. of Common Pleas Court Judgeships: 6



| 2022 Civil | Civil Action | Other | Total | | | |
|-----------------------------------|---------------------|-------|-------|----------------|---------|--------|
| Cases Pending 1/1/2022 | 1,420 | 632 | 2,052 | | | |
| Docketed Cases | 736 | 396 | 1,132 | | | |
| Arbitration Appeals | 3 | 0 | 3 | A (D ! | | |
| Transferred In | 0 | 0 | 0 | Age of Pendi | • | es |
| Returned to Active | 13 | 2 | 15 | as of 12/3 | | |
| Cases Available for Processing | 2,172 | 1,030 | 3,202 | (Civil Actio | n Only) | |
| _ | , | , | -, - | 0-6 months | 338 | 23.7% |
| Processed By: | | | | 7-12 months | 184 | 12.9% |
| Default Judgments | 214 | 86 | 300 | 13-18 months | 124 | 8.7% |
| Cases Decided by Arbitration Boar | d 32 | 1 | 33 | 19-24 months | 122 | 8.5% |
| Dispositive Motions | 10 | 48 | 58 | 25-30 months | 118 | 8.3% |
| Settlements | 300 | 78 | 378 | 31-36 months | 81 | 5.7% |
| Moved to Inactive Status | 1 | 2 | 3 | 37-42 months | 94 | 6.6% |
| Transferred/Withdrawn | 13 | 14 | 27 | 43-48 months | 51 | 3.6% |
| Dismissed/Discontinued | 61 | 17 | 78 | 49-54 months | 39 | 2.7% |
| Administrative Purge | 103 | 28 | 131 | 55-60 months | 38 | 2.7% |
| Other | 8 | 19 | 27 | 61-66 months | 53 | 3.7% |
| Jury Trial | 1 | 0 | 1 | 67-72 months | 33 | 2.3% |
| Non-Jury Trial | 1 | 0 | 1 | Over 72 months | 153 | 10.7% |
| Total Cases Processed | 744 | 293 | 1,037 | Total | 1,428 | 100.0% |
| Cases Pending 12/31/2022 | 1,428 | 737 | 2,165 | | | |



2022 Population estimate: 143,104

Class of County: 4th

No. of Common Pleas Court Judgeships: 6



2022 Civil - Docketed Cases Listed by Case Type

| TORT | 206 | 18.2% | REAL PROPERTY | 290 | 25.6% |
|-----------------------------------|--------|---------------|---|--------|---------|
| (does not include mass tort) | | | Ejectment* | 30 | |
| Intentional | 15 | | Eminent Domain/Condemnation* | 3 | |
| Malicious Prosecution | 0 | | Ground Rent | 0 | |
| Motor Vehicle | 75 | | Landlord/Tenant Dispute | 49 | |
| Nuisance | 4 | | Mortgage Foreclosure: | | |
| Premise Liability | 17 | | Residential* | 179 | |
| Product Liability | 2 | | Commercial* | 5 | |
| Slander/Libel/Defamation | 1 | | Partition of Real Property* | 7 | |
| Other | 92 | | Quiet Title* | 14 | |
| MASS TORT | 3 | 0.3% | Other* | 3 | |
| Asbestos | 0 | | CIVIL APPEALS | 96 | 8.5% |
| Tobacco | 0 | | - Administrative Agencies | | |
| Toxic Tort - DES | 0 | | Board of Assessment* | 30 | |
| Toxic Tort - Implant | 0 | | Board of Elections* | 0 | |
| Toxic Waste | 1 | | Dept. of Transportation* | 60 | |
| Other | 2 | | Zoning Board* | 3 | |
| PROFESSIONAL LIABILITY | _ | / | Statutory Appeal - Other* | 0 | |
| | 8 | 0.7% | Other* | 3 | |
| Dental | 0 | | MISCELLANEOUS | 50 | E 00/ |
| Legal Malmostics | 0 | | | 59 | 5.2% |
| Medical Malpractice Other | 7 1 | | Common Law/ | 0 | |
| Other | ı | | Statutory Arbitration* Declaratory Judgment* | 0 | |
| CONTRACT | 470 | 41.5% | Mandamus* | 0 2 | |
| (does not include judgments) | | | Non-Domestic Relations | | |
| Buyer Plaintiff | 10 | | | 0 | |
| Debt Collection: Credit Card | 208 | | Restraining Order* Quo Warranto* | 0 | |
| Debt Collection: Other | 176 | | | | |
| Employment Dispute:Discrimination | 2 | | Replevin* | 6 | |
| Employment Dispute: Other | 0 | | Other* | 51 | |
| Other | 74 | | TOTAL DOCKETED CASES. | 4 422 | 400.00/ |
| Of the Docketed Cases: | | | TOTAL DOCKETED CASES: | 1,132 | 100.0% |
| Pro Se Filings: 37 3.3% | Class | Action Suits: | 0 MDJ Appeals: | 8 | 2 7.2% |

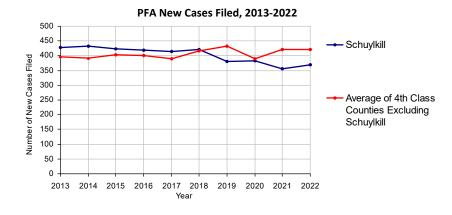
2022 Population estimate: 143,104

Class of County: 4th

No. of Common Pleas Court Judgeships: 6



| 2022 Protection From Abuse | No. of Petitions | i |
|---|---------------------|--------|
| Cases Pending 1/1/2022 | 49 | |
| New Cases Filed in 2022 | 369 | |
| Of these, Petitions Requesting Temporary Orders: 369 (100.0%) Temporary Orders DENIED: 13 (3.5%), Temporary Orders GRANTED: 356 (96.5%) | | |
| Cases Available for Processing | 418 | |
| Processed By: | | |
| Temporary Order DENIED After Ex Parte Hearing and No Evidentiary Hearing Scheduled | 13 | 3.6% |
| Temporary Order DISMISSED After Evidentiary Hearing and No Final Order Entered | 1 | 0.3% |
| Final Order DENIED After Evidentiary Hearing Before a Judge or a Judicial Officer | 41 | 11.3% |
| Final Order GRANTED After Evidentiary Hearing Before a Judge or a Judicial Officer | 98 | 27.0% |
| Plaintiff Did Not Appear For Evidentiary Hearing | 66 | 18.2% |
| Final Order by STIPULATION OR AGREEMENT Between the Parties | 70 | 19.3% |
| Petition WITHDRAWN by Plaintiff | 74 | 20.4% |
| TRANSFERRED to Another Jurisdiction | 0 | |
| Other | 0 | |
| Cases Processed | 363 | 100.0% |
| Cases Pending 12/31/2022 | 55 | |



2022 Population estimate: 143,104

Class of County: 4th

No. of Common Pleas Court Judgeships: 6

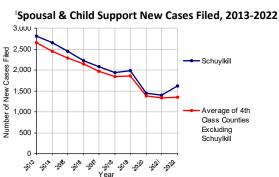


| 2022 Spousal & Child Support | No. of Petitions | 3 |
|--------------------------------|---------------------|--------|
| Cases Pending 1/1/2022 | 318 | |
| New Cases Filed in 2022 | 1,616 | |
| Dockets Transferred In (+) | 25 | |
| Dockets Transferred Out (-) | 16 | |
| Cases Available for Processing | 1,943 | |
| Processed By: | | |
| Judge | 4 | 0.3% |
| Intake Officer | 1,537 | 96.2% |
| Hearing Officer | 56 | 3.5% |
| Other | 0 | |
| Cases Processed | 1,597 | 100.0% |
| Cases Pending 12/31/2022 | 346 | |

Data provided by PACSES

| 2022 Paternity | No. of Cases | |
|------------------------------------|-----------------|--------|
| Acknowledgements Filed: | | |
| Non-Domestic Relations Section | 204 | 82.6% |
| During Conference | 41 | 16.6% |
| Non-Stipulated (post genetic test) | 2 | 0.8% |
| Pre-Trial Conference | 0 | |
| Total | 247 | 100.0% |
| Established: | | |
| Stipulated by Genetic Tests | 32 | 39.0% |
| Default - Father Failed to Appear | 2 | 2.4% |
| Adjudication by Court Proceeding | 0 | |
| Out of State | 48 | 58.5% |
| Total | 82 | 100.0% |
| Cases Pending 12/31/2022 | 22 | |

Data provided by PACSES



DEFINITIONS:

ACKNOWLEDGEMENTS FILED:

NON-DOMESTIC RELATIONS SECTION: The voluntary Acknowledgement of Paternity by the alleged father. DURING CONFERENCE: The alleged father signed the Acknowledgement of Paternity-Waiver of Trial (PE-010) at the initial child support conference.

NON-STIPULATED (POST GENETIC TEST): The alleged father signed the Acknowledgement of Paternity-Waiver of Trial after genetic tests were conducted and resulted in the alleged father being determined to be the biological father. PRE-TRIAL CONFERENCE: The alleged father signed the Acknowledgement of Paternity-Waiver of Trial at the pre-trial conference.

ESTABLISHED:

STIPULATED BY GENETIC TESTS: The alleged father requested genetic tests and signed a stipulation that if the test results had a 99% or higher probability of paternity then the alleged father would be stipulated as the biological father of the child.

DEFAULT - FATHER FAILED TO APPEAR: The alleged father failed to appear after being served for either a support conference, hearing, or genetic test and a default paternity order was entered by the court.

ADJUDICATION BY COURT PROCEEDING: The alleged father was determined to be the biological father of the child through a court proceeding.

OUT OF STATE: Paternity was established in another state, "Out of state only".

2022 Population Estimate: 143,104

Class of County: 4th

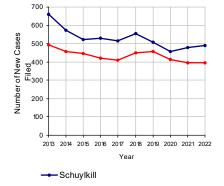
No. of Common Pleas Court Judgeships: 6



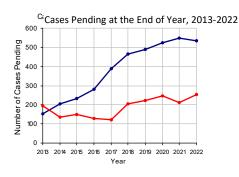
| 2022 Custody/Partial Custody/Visitation | No. of Petitions | |
|---|---------------------|--------|
| Cases Pending 1/1/2022 | 547 | |
| New Cases Filed in 2022 | 488 | |
| Cases Available for Processing | 1,035 | |
| Processed By: | | |
| Judge | 237 | 47.2% |
| Non-Judicial Officer | 224 | 44.6% |
| Administrative Review/Purge | 0 | |
| Other | 41 | 8.2% |
| Cases Processed | 502 | 100.0% |
| Cases Pending 12/31/2022 | 533 | |







Average of 4th Class Counties Excluding Schuylkill Note: Clearance Rate = Cases Processed / New Cases Filed



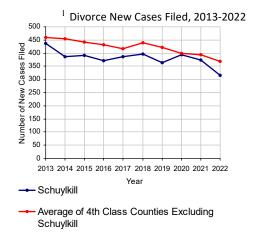
2022 Population estimate: 143,104

Class of County: 4th

No. of Common Pleas Court Judgeships: 6



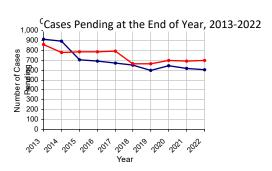
| 2022 Divorce | No. of Petitions | |
|---|---------------------|--------|
| Cases Pending 1/1/2022 | 615 | |
| New Cases Filed in 2022 | 316 | |
| Cases Available for Processing | 931 | |
| Processed By: | | |
| Contested Before a Judge | 0 | |
| Contested Before a Non-Judicial Officer | 15 | 4.6% |
| Uncontested | 256 | 78.8% |
| Administrative Review/Purge | 41 | 12.6% |
| Other | 13 | 4.0% |
| Cases Processed | 325 | 100.0% |
| Cases Pending 12/31/2022 | 606 | |



Last Modified: October 9, 2023



Note: Clearance Rate = Cases Processed / New Cases Filed



2022 Population estimate: 143,104

Class of County: 4th

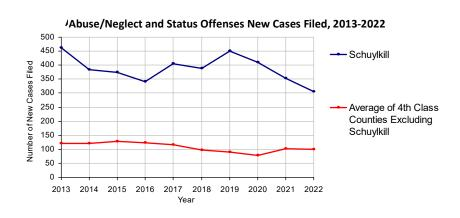
No. of Common Pleas Court Judgeships: 6



2022 Juvenile Dependency - Petitions Pending Adjudication

| | Abuse/ Neglect | Status Offenses | Total |
|---|-------------------|--------------------|-------|
| Cases Pending 1/1/2022 | 17 | 0 | 17 |
| New Petitions Filed in 2022 | 305 | 0 | 305 |
| Other | 121 | 0 | 121 |
| Total Petitions Available for Processing | 443 | 0 | 443 |
| Processed by: | | | |
| Adjudicated Dependent | | | |
| Judge | 250 | 0 | 250 |
| Juvenile Court Hearing Officer | 0 | 0 | 0 |
| Adjudicated NOT Dependent | | | |
| Judge | 26 | 0 | 26 |
| Juvenile Court Hearing Officer | 0 | 0 | 0 |
| Withdrawn/Dismissed/Transferred | 151 | 0 | 151 |
| Other | 0 | 0 | 0 |
| Total Petitions Processed | 427 | 0 | 427 |
| Cases Pending 12/31/2022 | 16 | 0 | 16 |

Data provided by CPCMS



Last Modified: August 30, 2023 Page 9

2022 Population estimate: 143,104

Class of County: 4th

No. of Common Pleas Court Judgeships: 6



2022 Juvenile Dependency - Adjudicated Dependent Inventory

| | Abuse/ Neglect | | Status Offenses | 5 Tota | I |
|--|-------------------|--------|--------------------|------------|--------|
| Cases Pending 1/1/2022 | 676 | | 0 | 676 | |
| New Adjudicated Dependent Cases | 250 | | 0 | 250 | |
| Other | 1 | | 0 | 1 | |
| Total Adjudicated Dependent Cases | 927 | | 0 | 927 | |
| Court Supervision Terminated: | | | | | |
| Family Reunification | 18 | 4.8% | 0 | 18 | 4.8% |
| Adoption | 52 | 13.8% | 0 | 52 | 13.8% |
| Placement with a Relative/Guardian | 288 | 76.2% | 0 | 288 | 76.2% |
| Aged Out | 16 | 4.2% | 0 | 16 | 4.2% |
| Other Permanency Outcomes* | 0 | | 0 | 0 | |
| Other** | 4 | 1.1% | 0 | 4 | 1.1% |
| Total Adjudicated Dependent Cases Terminated | 378 | 100.0% | 0 | 100.0% 378 | 100.0% |
| Cases Pending 12/31/2022 | 549 | | 0 | 549 | |

Data provided by CPCMS

Last Modified: August 30, 2023 Page 10

^{*} Other Permanency Outcomes include: adjudicated delinquent, death due to natural causes, emancipation, permanent living arrangement, and parent has come forward.

^{**} Other includes cases where court supervision is terminated due to transfer out of jurisdiction, withdrawal and administrative closure.

2022 Population estimate: 143,104

Class of County: 4th

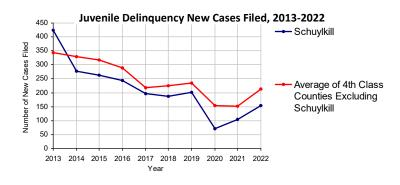
No. of Common Pleas Court Judgeships: 6



2022 Juvenile Delinquency - Cases Pending Disposition

| Begin Pending | 38 |
|---------------------------------------|-----|
| New Cases | 153 |
| Consent Decree Revoked | 0 |
| Informal Adjustment Program Revoked | 3 |
| Alternative Program Revoked | 0 |
| Warrant Returned | 1 |
| Other | 9 |
| Total Cases Available for Disposition | 204 |
| Warrant Issued | 4 |
| Disposed by: | |
| Adjudicated Delinquent by a Judge | 51 |
| Adjudicated Delinquent by a Juvenile | |
| Court Hearing Officer | 0 |
| Consent Decree Entered | 33 |
| Informal Adjustment Program Entered | 48 |
| Warned and Counseled (Pre-Petition) | 1 |
| Dismissed/Withdrawn/Transferred | 23 |
| Transferred to Criminal Court | 2 |
| Other | 7 |
| Total Cases Disposed | 165 |
| End Pending | 35 |
| | |

Data provided by CPCMS



2022 Population: 143,104 Class of County: 4th

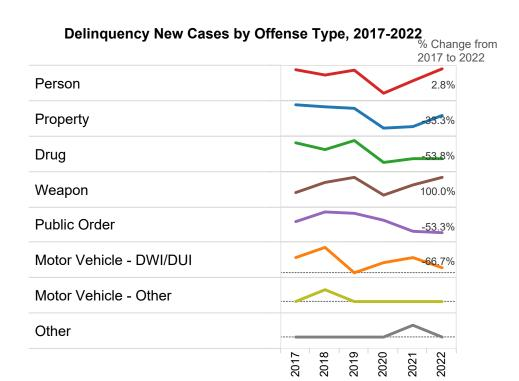
No. of Common Pleas Judgeships: 6



2022 Delinquency - New Cases by Offense Type

| Case Type | Felony | Misdemeanor | Summary | Total | |
|-------------------------|--------|-------------|---------|--------|--------|
| Person | 28 | 45 | 0 | 73 | 47.7% |
| Property | 17 | 25 | 0 | 42 | 27.5% |
| Drug | 1 | 17 | 0 | 18 | 11.8% |
| Weapon | 2 | 10 | 0 | 12 | 7.8% |
| Public Order | 1 | 6 | 0 | 7 | 4.6% |
| Motor Vehicle - DWI/DUI | 0 | 1 | 0 | 1 | 0.7% |
| Motor Vehicle - Other | 0 | 0 | 0 | 0 | 0.0% |
| Other | 0 | 0 | 0 | 0 | 0.0% |
| Total | 49 | 104 | 0 | 153 | 100.0% |
| | 32.0% | 68.0% | 0.0% | 100.0% | |

Data provided by CPCMS



Last Modified: August 21, 2023

Page 12

2022 Population estimate: 143,104

Class of County: 4th

No. of Common Pleas Court Judgeships: 6



2022 Juvenile Delinquency - Formal Dispositions

| Begin Pending | 128 |
|--|-----|
| Adjudicated Delinquent by a Judge | 51 |
| Adjudicated Delinquent by a Juvenile Court Hearing Officer | 0 |
| Warrant Returned | 4 |
| Other | 0 |
| Total Adjudicated Delinquent Cases | 183 |
| Warrant Issued | 3 |
| Court Supervision Terminated: | |
| Conditions Satisfied | 28 |
| Compelling Reasons | 0 |
| Reached Age 21 | 30 |
| Transferred to Another Juvenile Court | 0 |
| Other | 0 |
| Total Adjudicated Delinquent Cases Terminated | 58 |
| End Pending | 122 |
| (D) D : 1 | |

(R) - Revised

Data provided by CPCMS

Page 13

2022 Population estimate: 143,104

Class of County: 4th

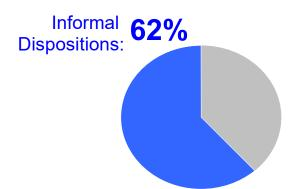
No. of Common Pleas Court Judgeships: 6



2022 Juvenile Delinquency - Informal Dispositions

| Pending Consent Decrees | 20 |
|--|-----|
| Pending Informal Adjustments | 35 |
| New Consent Decrees | 33 |
| New Informal Adjustments | 48 |
| Warrant Returned | 0 |
| Other | 3 |
| Cases Informally Disposed | 139 |
| Warrant Issued | 0 |
| Terminated by: | |
| Consent Decree Completed | 14 |
| Informal Adjustment Completed | 49 |
| Consent Decree Revoked | 0 |
| Informal Adjustment Program Revoked | 3 |
| Other | 3 |
| Total Informally Disposed Cases Terminated | 69 |
| End Pending | 70 |
| (D) Desired | |

(R) - Revised Data provided by CPCMS



Delinquency Cases are disposed either formally, at a proceeding held before a judge or hearing officer, or informally without a proceeding. Informal dispositions include informal adjustments supervised by a juvenile probation officer; consent decrees agreed upon with the District Attorney after a petition is filed; or other prepetition process by the juvenile probation department.

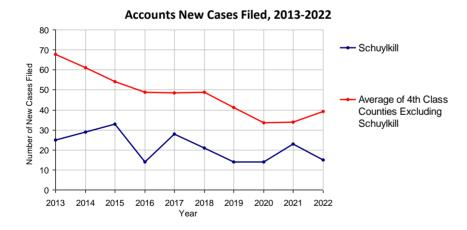
2022 Population estimate: 143,104

Class of County: 4th

No. of Common Pleas Court Judgeships: 6



| 2022 Accounts | No. of Cases | |
|---|-----------------|--------|
| Cases Pending 1/1/2022 | 4 | |
| New Cases Filed in 2022 | 15 | |
| Cases Available for Processing | 19 | |
| Processed By: | | |
| Contested before a Judge | 0 | |
| Contested before a Non-Judicial Officer | 0 | |
| Uncontested | 11 | 91.7% |
| Other | 1 | 8.3% |
| Cases Processed | 12 | 100.0% |
| Cases Pending 12/31/2022 | 7 | |



2022 Population estimate: 143,104

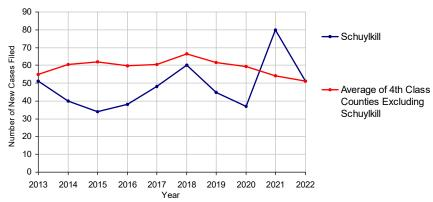
Class of County: 4th

No. of Common Pleas Court Judgeships: 6



| 2022 Adoptions | | No. of Cases | |
|--------------------------------|---------|-----------------|--------|
| Cases Pending 1/1/2022 | | 12 | |
| New Cases Filed in 2022 | | 51 | |
| Cases Available for Processing | | 63 | |
| Processed By: | | | |
| Contested before a Judge | Granted | 0 | |
| | Denied | 0 | |
| Uncontested | Granted | 41 | 82.0% |
| | Denied | 0 | |
| Other | | 9 | 18.0% |
| Cases Processed | | 50 | 100.0% |
| Cases Pending 12/31/2022 | | 13 | |

Adoptions New Cases Filed, 2013-2022



2022 Population estimate: 143,104

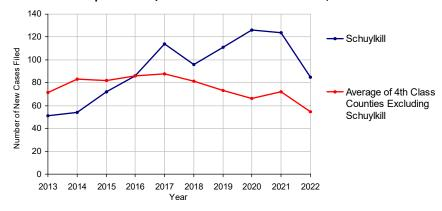
Class of County: 4th

No. of Common Pleas Court Judgeships: 6



| 2022 Relinquishments/Terminations | No. of Cases | |
|-----------------------------------|-----------------|--------|
| Cases Pending 1/1/2022 | 14 | |
| New Cases Filed in 2022 | 85 | |
| Cases Available for Processing | 99 | |
| Processed By: | | |
| Contested before a Judge | 15 | 17.6% |
| Uncontested | 57 | 67.1% |
| Other | 13 | 15.3% |
| Cases Processed | 85 | 100.0% |
| Cases Pending 12/31/2022 | 14 | |

Relinquishments/Terminations New Cases Filed, 2013-2022



2022 Population estimate: 143,104

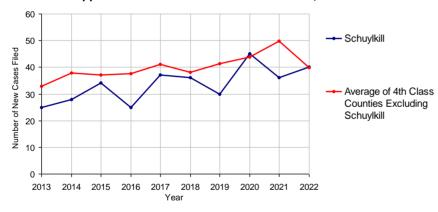
Class of County: 4th

No. of Common Pleas Court Judgeships: 6



| 2022 Appointment of Guardians | No. of Cases | |
|--------------------------------|-----------------|--------|
| Cases Pending 1/1/2022 | 6 | |
| New Cases Filed in 2022 | 40 | |
| Cases Available for Processing | 46 | |
| Processed By: | | |
| Contested before a Judge | 1 | 2.6% |
| Uncontested | 21 | 55.3% |
| Other | 16 | 42.1% |
| Cases Processed | 38 | 100.0% |
| Cases Pending 12/31/2022 | 8 | |

Appointment of Guardians New Cases Filed, 2013-2022



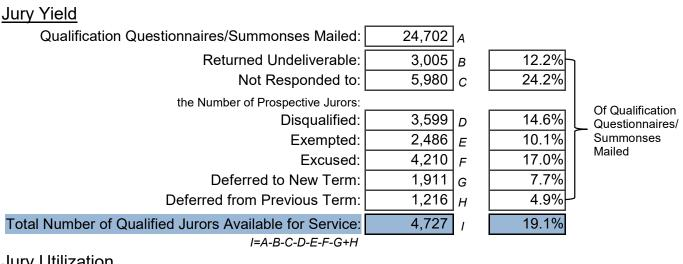
2022 Population estimate: 143,104

Class of County: 4th

No. of Common Pleas Court Judgeships: 6



2022 Jury Yield and Utilization



Jury Utilization

the Number of Jurors:

| Reporting for Service: | 3,594 |
|---|-------|
| Told Not to Report for Service: | 0 |
| Sent to Courtroom for Jury Selection (Voir Dire): | 3,003 |
| Impaneled or Sworn (jurors/alternates): | 1,052 |
| Removed for Cause/Hardship: | 527 |
| Removed by Peremptory Challenge: | 535 |

Number of Jury Trials Started: 54

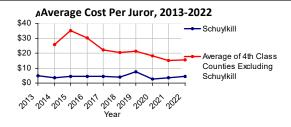
Pool Days: 19 Zero Panel Days 0

| 76.0% | Qui dui di Quanno |
|-------|---------------------|
| | and Available |
| 83.6% | Of Jurors Reporting |
| 29.3% | for Service |

(Of Pool Days) **Jury Costs**

> **Total Annual Budget for Juror Operations:** Average Cost Per Juror: K=J/A

\$104,709.00 \$4.24



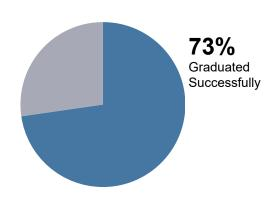
Page 19 Last Modified: October 9, 2023

2022 Problem Solving Courts

11 Discharges

15 Admissions

Of All Court Participants Discharged:



Adult Drug Court

15

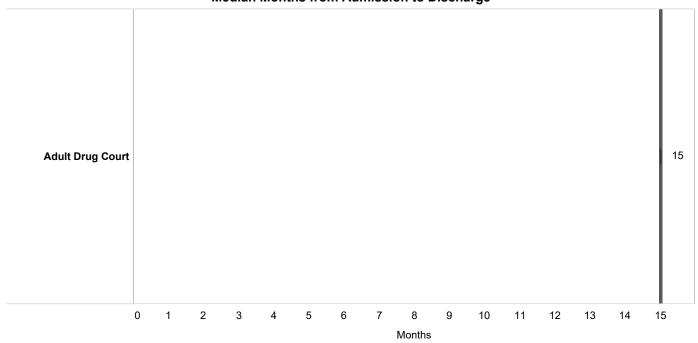
Discharge Reason

| | Successfully Completed | Unsuccessful/ New Offense | Unsuccessful /Non-Compliant | Unsuccessful /Absconded | Total Discharges |
|------------|---------------------------|------------------------------|--------------------------------|----------------------------|------------------|
| Adult Drug | 8 | 1 | 1 | 1 | 11 |
| Court | (72.7%) | (9.1%) | (9.1%) | (9.1%) | (100.0%) |

Last Modified: October 9, 2023 Page 20

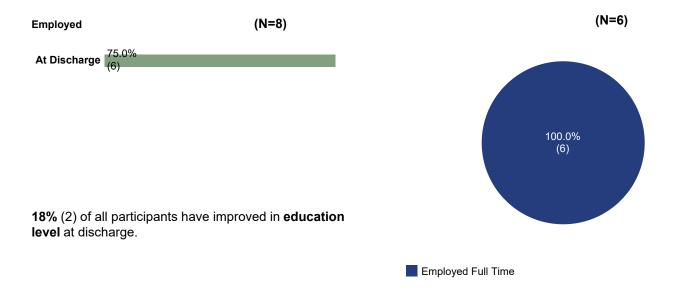
2022 Problem Solving Courts





Among successful graduates, there was a increase in employment.

100% of the employed successful graduates were employed full time:



Last Modified: October 9, 2023 Page 21

DEPARTMENT OF RESEARCH & STATISTICS

KIM NIEVES, PH.D.
DIRECTOR

ANDREW GINDER, MPA
ASSISTANT DIRECTOR

YAN LIU, M.S.
SENIOR STATISTICAL ANALYST

SASANKA ADIKARI, PH.D DATA SCIENTIST

AMANDA PEREIRA RESEARCH ASSISTANT