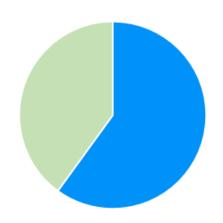
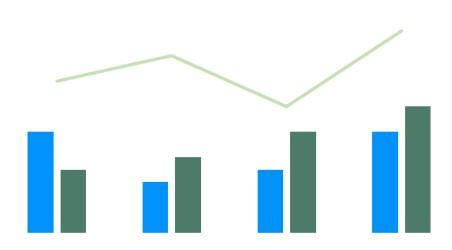
Court of Common Pleas Caseload Statistics for

2022 Susquehanna County







We are pleased to provide you with a copy of the 2022 County Caseload Display pages. They can also be viewed on the AOPC webpage at www.pacourts.us in the *News & Statistics* section under *Research & Statistics*.

Should you have any questions or comments, please do not hesitate to contact me at 717.231.3300.

Sincerely,

Sasanka Adikari, Ph.D.

Data Scientist

Department of Research and Statistics

Table of Contents

CPCMS Criminal	. Page 1
CPCMS Criminal - New Cases by Case Type	. Page 2
Civil	. Page 3
Civil - Docketed Cases Listed by Case Type	. Page 4
Protection From Abuse	. Page 5
Spousal & Child Support and Paternity	. Page 6
Custody/Partial Custody/Visitation	. Page 7
Divorce	. Page 8
Juvenile Dependency - Active Dependent Inventory	Page 9
Juvenile Dependency - Adjudicated Dependent Inventory	. Page 10
Juvenile Delinquency - Cases Pending Disposition	. Page 11
Juvenile Delinquency - New Cases by Case Type	. Page 12
Juvenile Delinquency - Formal Dispositions	. Page 13
Juvenile Delinquency - Informal Dispositions	. Page 14
Accounts	. Page 15
Adoptions	. Page 16
Relinquishments/Terminations	. Page 17
Appointment of Guardians	. Page 18
Jury Yield and Utilization	. Page 19

2022 Population estimate: 38,074

Class of County: 6th

No. of Common Pleas Court Judgeships: 1

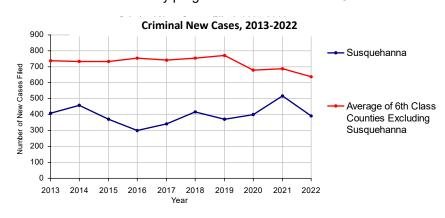


2022 Criminal	No. of Cases	
Cases Pending 1/1/2022	347	
New Cases Filed in 2022	392	
Reopened Cases	28	
Cases Available for Processing	767	
Processed by:		
Withdrawn/Dismissed	17	3.4%
Diversionary Disposition*	114	22.9%
Guilty Plea	314	63.1%
Non-Jury Trial	2	0.4%
Jury Trial	3	0.6%
Inactive	22	4.4%
Other	26	5.2%
Total Cases Processed	498	100.0%
Cases Pending 12/31/2022	269	
Cases Awaiting Sentencing	39	

Age of Pendi as of 12/3	•	es
0-60 Days	57	21.2%
61-120 Days	36	13.4%
121-180 Days	36	13.4%
181-240 Days	29	10.8%
241-300 Days	41	15.2%
301-360 Days	21	7.8%
Over 360 Days	49	18.2%
Total	269	100.0%

Data provided by CPCMS

^{*} Includes other diversionary programs such as Veterans Court.



2022 Population: 38,074 Class of County: 6th

No. of Common Pleas Judgeships: 1

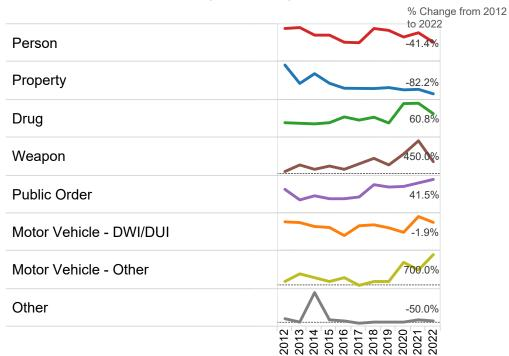


2022 Criminal - New Cases by Offense Type

Case Type	Felony	Misdemeanor	Summary	Total	
Person	18	23	0	41	10.5%
Property	31	8	0	39	9.9%
Drug	37	45	0	82	20.9%
Weapon	9	2	0	11	2.8%
Public Order	31	27	0	58	14.8%
Motor Vehicle - DWI/DUI	11	140	0	151	38.5%
Motor Vehicle - Other	4	4	0	8	2.0%
Other	2	0	0	2	0.5%
Total	143	249	0	392	100.0%
	36.5%	63.5%	0.0%	100.0%	

Data provided by CPCMS

Criminal New Cases by Offense Type, 2012-2022



Last Modified: August 21, 2023

Page 2

2022 Population estimate: 38,074

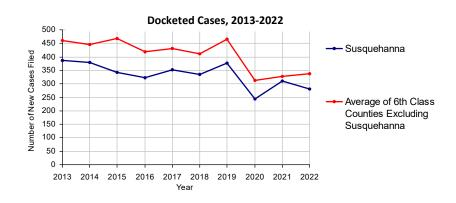
Class of County: 6th

No. of Common Pleas Court Judgeships: 1



2022 Civil	Civil Action	Other	Total			
Cases Pending 1/1/2022	232	118	350 (R)			
Docketed Cases	153	129	282			
Arbitration Appeals	0	0	0 -	A (D !!		
Transferred In	0	0	0	Age of Pendin	•	es
Returned to Active	0	0	0	as of 12/31		
Cases Available for Processing	385	247	632 -	(Civil Action	Only)	
_				0-6 months	67	33.8%
Processed By:				7-12 months	32	16.2%
Default Judgments	56	20	76	13-18 months	21	10.6%
Cases Decided by Arbitration Boar	d 9	1	10	19-24 months	21	10.6%
Dispositive Motions	20	27	47	25-30 months	16	8.1%
Settlements	3	12	15	31-36 months	6	3.0%
Moved to Inactive Status	0	0	0	37-42 months	7	3.5%
Transferred/Withdrawn	5	8	13	43-48 months	5	2.5%
Dismissed/Discontinued	74	31	105	49-54 months	8	4.0%
Administrative Purge	6	1	7	55-60 months	9	4.5%
Other	12	19	31	61-66 months	3	1.5%
Jury Trial	0	0	0	67-72 months	0	
Non-Jury Trial	2	11	13	Over 72 months	3	1.5%
Total Cases Processed	187	130	317	Total	198	100.0%
Cases Pending 12/31/2022	198	117	315			

(R) - Revised



2022 Population estimate: 38,074

Class of County: 6th

No. of Common Pleas Court Judgeships: 1



2022 Civil - Docketed Cases Listed by Case Type

TORT	16	5.7%	REAL I	PROPER	ГҮ	76	27.0%
(does not include mass tort)			Ejectme	nt*		6	
Intentional	0		Eminen	t Domain/C	Condemnation*	3	
Malicious Prosecution	0		Ground	Rent		0	
Motor Vehicle	6		_	d/Tenant D)ispute	3	
Nuisance	0			ge Foreclos			
Premise Liability	4			Residentia		45	
Product Liability	0			Commercia		0	
Slander/Libel/Defamation	1			of Real P		2	
Other	5		Quiet Ti		roporty	11	
MASS TORT	1	0.4%	Other*	tio .		6	
Asbestos	1		CIVIL A	APPEALS	}	8	2.8%
Tobacco	0				e Agencies		
Toxic Tort - DES	0		Board o	f Assessm	ent*	0	
Toxic Tort - Implant	0		Board o	f Elections	*	0	
Toxic Waste	0		Dept. of	Transport	ation*	4	
Other	0		Zoning I	-		1	
PROFESSIONAL LIABILITY	_		_	y Appeal -	Other*	2	
	1	0.4%	Other*			1	
Dental	0		MISCE	LLANEO	IIS	48	47.00/
Legal Malarastica	-		Commo			40	17.0%
Medical Malpractice Other	0			n Law/ atutory Arb	itration*	0	
Other	U			tory Judgn		0	
CONTRACT	132	46.8%	Mandan		lent	2	
(does not include judgments)				mestic Rel	ations	U	
Buyer Plaintiff	3			estraining		0	
Debt Collection: Credit Card	64		Quo Wa	•	Oldel	0	
Debt Collection: Other	55		Replevi			5 5	
Employment Dispute: Discrimination	0		Other*	<u> </u>		41	
Employment Dispute: Other	1		Other			41	
Other	9		TOTAL	DOCKET	ED CASES:	202	100.0%
Of the Docketed Cases:			IUIAL	DOCKET	ED CASES:	282	100.0%
Pro Se Filings: 31 11.0%	Class	Action Suits:	8	2.8%	MDJ Appeals:	1	1 3.9%

*Civil Other

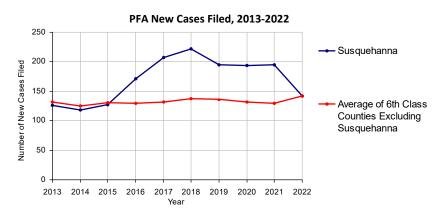
2022 Population estimate: 38,074

Class of County: 6th

No. of Common Pleas Court Judgeships: 1



2022 Protection From Abuse	No. of Petitions	.
Cases Pending 1/1/2022	12	
New Cases Filed in 2022	142	
Of these, Petitions Requesting Temporary Orders: 142 (100.0%) Temporary Orders DENIED: 7 (4.9%), Temporary Orders GRANTED: 135 (95.1%)		
Cases Available for Processing	154	
Processed By:		
Temporary Order DENIED After Ex Parte Hearing and No Evidentiary Hearing Scheduled	6	4.0%
Temporary Order DISMISSED After Evidentiary Hearing and No Final Order Entered	0	
Final Order DENIED After Evidentiary Hearing Before a Judge or a Judicial Officer	25	16.7%
Final Order GRANTED After Evidentiary Hearing Before a Judge or a Judicial Officer	52	34.7%
Plaintiff Did Not Appear For Evidentiary Hearing	8	5.3%
Final Order by STIPULATION OR AGREEMENT Between the Parties	27	18.0%
Petition WITHDRAWN by Plaintiff	31	20.7%
TRANSFERRED to Another Jurisdiction	0	
Other	1	0.7%
Cases Processed	150	100.0%
Cases Pending 12/31/2022	4	



2022 Population estimate: 38,074

Class of County: 6th

No. of Common Pleas Court Judgeships: 1

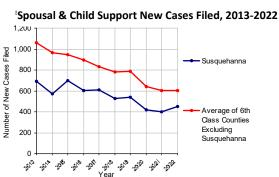


2022 Spousal & Child Support	No. of Petitions	.
Cases Pending 1/1/2022	71	
New Cases Filed in 2022	450	
Dockets Transferred In (+)	9	
Dockets Transferred Out (-)	6	
Cases Available for Processing	524	
Processed By:		
Judge	7	1.5%
Intake Officer	419	88.0%
Hearing Officer	50	10.5%
Other	0	
Cases Processed	476	100.0%
Cases Pending 12/31/2022	48	

Data provided by PACSES

2022 Paternity	No. of Cases	
Acknowledgements Filed:		
Non-Domestic Relations Section	41	83.7%
During Conference	8	16.3%
Non-Stipulated (post genetic test)	0	
Pre-Trial Conference	0	
Total	49	100.0%
Established:		
Stipulated by Genetic Tests	5	41.7%
Default - Father Failed to Appear	0	
Adjudication by Court Proceeding	0	
Out of State	7	58.3%
Total	12	100.0%
Cases Pending 12/31/2022	3	

Data provided by PACSES



DEFINITIONS:

ACKNOWLEDGEMENTS FILED:

NON-DOMESTIC RELATIONS SECTION: The voluntary Acknowledgement of Paternity by the alleged father. DURING CONFERENCE: The alleged father signed the Acknowledgement of Paternity-Waiver of Trial (PE-010) at the initial child support conference.

NON-STIPULATED (POST GENETIC TEST): The alleged father signed the Acknowledgement of Paternity-Waiver of Trial after genetic tests were conducted and resulted in the alleged father being determined to be the biological father. PRE-TRIAL CONFERENCE: The alleged father signed the Acknowledgement of Paternity-Waiver of Trial at the pre-trial conference.

ESTABLISHED:

STIPULATED BY GENETIC TESTS: The alleged father requested genetic tests and signed a stipulation that if the test results had a 99% or higher probability of paternity then the alleged father would be stipulated as the biological father of the child.

DEFAULT - FATHER FAILED TO APPEAR: The alleged father failed to appear after being served for either a support conference, hearing, or genetic test and a default paternity order was entered by the court.

ADJUDICATION BY COURT PROCEEDING: The alleged father was determined to be the biological father of the child through a court proceeding.

OUT OF STATE: Paternity was established in another state, "Out of state only".

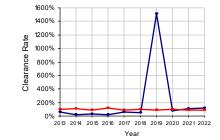
2022 Population Estimate: 38,074

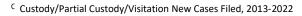
Class of County: 6th

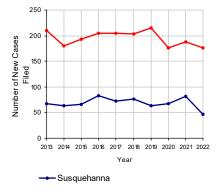
No. of Common Pleas Court Judgeships: 1



2022 Custody/Partial Custody/Visitation	No. of Petitions	
Cases Pending 1/1/2022	53	
New Cases Filed in 2022	47	
Cases Available for Processing	100	
Processed By:		
Judge	38	69.1%
Non-Judicial Officer	4	7.3%
Administrative Review/Purge	0	
Other	13	23.6%
Cases Processed	55	100.0%
Cases Pending 12/31/2022	45	

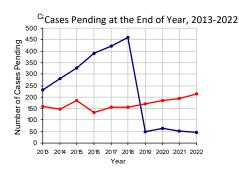






 Average of 6th Class Counties Excluding Susquehanna Note: Clearance Rate = Cases Processed / New Cases Filed

Clearance Rate, 2013-2022



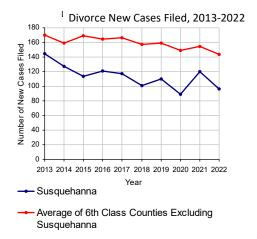
2022 Population estimate: 38,074

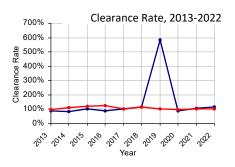
Class of County: 6th

No. of Common Pleas Court Judgeships: 1

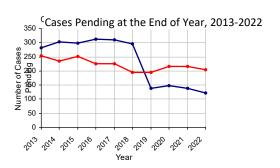


2022 Divorce	No. of Petitions	
Cases Pending 1/1/2022	138	
New Cases Filed in 2022	96	
Cases Available for Processing	234	
Processed By:		
Contested Before a Judge	16	14.3%
Contested Before a Non-Judicial Officer	7	6.3%
Uncontested	77	68.8%
Administrative Review/Purge	2	1.8%
Other	10	8.9%
Cases Processed	112	100.0%
Cases Pending 12/31/2022	122	





Note: Clearance Rate = Cases Processed / New Cases Filed



2022 Population estimate: 38,074

Class of County: 6th

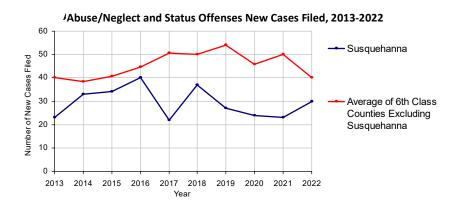
No. of Common Pleas Court Judgeships: 1



2022 Juvenile Dependency - Petitions Pending Adjudication

	Abuse/ Neglect	Status Offenses	Total
Cases Pending 1/1/2022	4	0	4
New Petitions Filed in 2022	30	0	30
Other	2	0	2
Total Petitions Available for Processing	36	0	36
Processed by:			
Adjudicated Dependent			
Judge	34	0	34
Juvenile Court Hearing Officer	0	0	0
Adjudicated NOT Dependent			
Judge	1	0	1
Juvenile Court Hearing Officer	0	0	0
Withdrawn/Dismissed/Transferred	0	0	0
Other	1	0	1
Total Petitions Processed	36	0	36
Cases Pending 12/31/2022	0	0	0

Data provided by CPCMS



Last Modified: August 30, 2023 Page 9

2022 Population estimate: 38,074

Class of County: 6th

No. of Common Pleas Court Judgeships: 1



2022 Juvenile Dependency - Adjudicated Dependent Inventory

	Abuse/ Neglect	(Status Offenses	i	Total	
Cases Pending 1/1/2022	39		0		39	
New Adjudicated Dependent Cases	34		0		34	
Other	3		0		3	
Total Adjudicated Dependent Cases	76		0		76	
Court Supervision Terminated:						
Family Reunification	13	41.9%	0		13	41.9%
Adoption	4	12.9%	0		4	12.9%
Placement with a Relative/Guardian	13	41.9%	0		13	41.9%
Aged Out	1	3.2%	0		1	3.2%
Other Permanency Outcomes*	0		0		0	
Other**	0		0		0	
Total Adjudicated Dependent Cases Terminated	31	100.0%	0	100.0%	31	100.0%
Cases Pending 12/31/2022	45		0		45	

Data provided by CPCMS

Last Modified: August 30, 2023 Page 10

^{*} Other Permanency Outcomes include: adjudicated delinquent, death due to natural causes, emancipation, permanent living arrangement, and parent has come forward.

^{**} Other includes cases where court supervision is terminated due to transfer out of jurisdiction, withdrawal and administrative closure.

2022 Population estimate: 38,074

Class of County: 6th

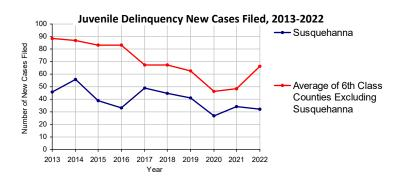
No. of Common Pleas Court Judgeships: 1



2022 Juvenile Delinquency - Cases Pending Disposition

Begin Pending	16
New Cases	32
Consent Decree Revoked	0
Informal Adjustment Program Revoked	0
Alternative Program Revoked	0
Warrant Returned	0
Other	3
Total Cases Available for Disposition	51
Warrant Issued	1
Disposed by:	
Adjudicated Delinquent by a Judge	3
Adjudicated Delinquent by a Juvenile	
Court Hearing Officer	0
Consent Decree Entered	9
Informal Adjustment Program Entered	17
Warned and Counseled (Pre-Petition)	0
Dismissed/Withdrawn/Transferred	5
Transferred to Criminal Court	0
Other	1
Total Cases Disposed	35
End Pending	15
D. () () () () ()	

Data provided by CPCMS



2022 Population: 38,074 Class of County: 6th

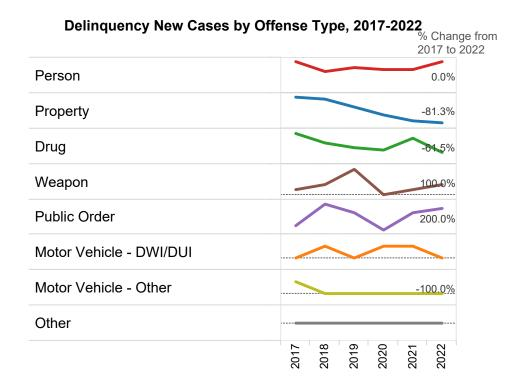
No. of Common Pleas Judgeships: 1



2022 Delinquency - New Cases by Offense Type

Case Type	Felony	Misdemeanor	Summary	Total	
Person	4	12	0	16	50.0%
Property	0	3	0	3	9.4%
Drug	0	5	0	5	15.6%
Weapon	0	2	0	2	6.3%
Public Order	0	6	0	6	18.8%
Motor Vehicle - DWI/DUI	0	0	0	0	0.0%
Motor Vehicle - Other	0	0	0	0	0.0%
Other	0	0	0	0	0.0%
Total	4	28	0	32	100.0%
	12.5%	87.5%	0.0%	100.0%	

Data provided by CPCMS



Last Modified: August 21, 2023

Page 12

2022 Population estimate: 38,074

Class of County: 6th

No. of Common Pleas Court Judgeships: 1



2022 Juvenile Delinquency - Formal Dispositions

Begin Pending	31
Adjudicated Delinquent by a Judge	3
Adjudicated Delinquent by a Juvenile	
Court Hearing Officer	0
Warrant Returned	0
Other	1
Total Adjudicated Delinquent Cases	35
Warrant Issued	1
Court Supervision Terminated:	
Conditions Satisfied	13
Compelling Reasons	2
Reached Age 21	0
Transferred to Another Juvenile Court	0
Other	1
Total Adjudicated Delinquent Cases	
Terminated	16
End Pending	18

(R) - Revised

Data provided by CPCMS

Page 13

2022 Population estimate: 38,074

Class of County: 6th

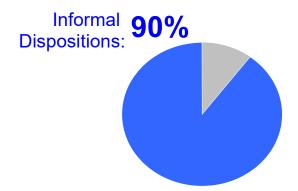
No. of Common Pleas Court Judgeships: 1



2022 Juvenile Delinquency - Informal Dispositions

Pending Consent Decrees	6
Pending Informal Adjustments	4
New Consent Decrees	9
New Informal Adjustments	17
Warrant Returned	0
Other	0
Cases Informally Disposed	36
Warrant Issued	0
	·
Terminated by:	
Consent Decree Completed	8
Informal Adjustment Completed	15
Consent Decree Revoked	0
Informal Adjustment Program Revoked	0
Other	1
Total Informally Disposed Cases Terminated	24
End Pending	12
(D) D : 1	

(R) - Revised Data provided by CPCMS



Delinquency Cases are disposed either formally, at a proceeding held before a judge or hearing officer, or informally without a proceeding. Informal dispositions include informal adjustments supervised by a juvenile probation officer; consent decrees agreed upon with the District Attorney after a petition is filed; or other prepetition process by the juvenile probation department.

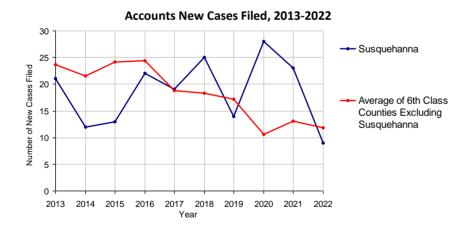
2022 Population estimate: 38,074

Class of County: 6th

No. of Common Pleas Court Judgeships: 1



2022 Accounts	No. of Cases	
Cases Pending 1/1/2022	6	
New Cases Filed in 2022	9	
Cases Available for Processing	15	
Processed By:		
Contested before a Judge	1	7.7%
Contested before a Non-Judicial Officer	0	
Uncontested	12	92.3%
Other	0	
Cases Processed	13	100.0%
Cases Pending 12/31/2022	2	



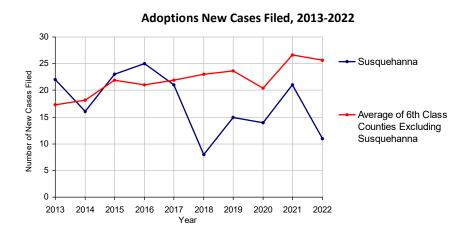
2022 Population estimate: 38,074

Class of County: 6th

No. of Common Pleas Court Judgeships: 1



2022 Adoptions		No. of Cases	
Cases Pending 1/1/2022		0	
New Cases Filed in 2022		11	
Cases Available for Processing		11	
Processed By:			
Contested before a Judge	Granted	2	22.2%
	Denied	0	
Uncontested	Granted	6	66.7%
	Denied	0	
Other		1	11.1%
Cases Processed		9	100.0%
Cases Pending 12/31/2022		2	



2022 Population estimate: 38,074

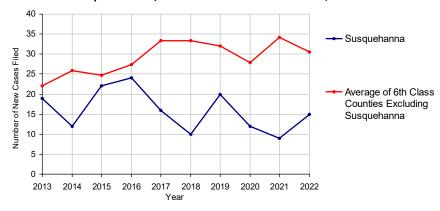
Class of County: 6th

No. of Common Pleas Court Judgeships: 1



2022 Relinquishments/Terminations	No. of Cases	
Cases Pending 1/1/2022	3	
New Cases Filed in 2022	15	
Cases Available for Processing	18	
Processed By:		
Contested before a Judge	0	
Uncontested	16	100.0%
Other	0	
Cases Processed	16	100.0%
Cases Pending 12/31/2022	2	

Relinquishments/Terminations New Cases Filed, 2013-2022



2022 Population estimate: 38,074

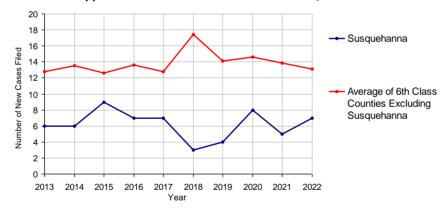
Class of County: 6th

No. of Common Pleas Court Judgeships: 1



2022 Appointment of Guardians	No. of Cases	
Cases Pending 1/1/2022	0	
New Cases Filed in 2022	7	
Cases Available for Processing	7	
Processed By:		
Contested before a Judge	0	
Uncontested	3	60.0%
Other	2	40.0%
Cases Processed	5	100.0%
Cases Pending 12/31/2022	2	

Appointment of Guardians New Cases Filed, 2013-2022



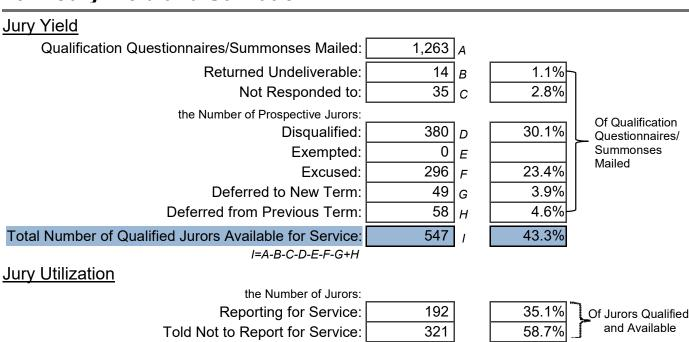
2022 Population estimate: 38,074

Class of County: 6th

No. of Common Pleas Court Judgeships: 1

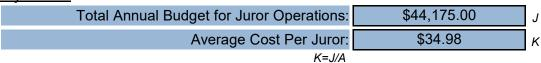


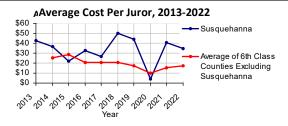
2022 Jury Yield and Utilization



192	
321	58.7% and Available
75	39.1% Of Jurors Reporting
40	20.8% for Service
9	
26	
5	
5	
3	60.0% (Of Pool Days)
	192 321 75 40 9 26

Jury Costs





Page 19 Last Modified: October 9, 2023

DEPARTMENT OF RESEARCH & STATISTICS

KIM NIEVES, PH.D.
DIRECTOR

ANDREW GINDER, MPA
ASSISTANT DIRECTOR

YAN LIU, M.S.
SENIOR STATISTICAL ANALYST

SASANKA ADIKARI, PH.D DATA SCIENTIST

AMANDA PEREIRA RESEARCH ASSISTANT