





ANDREA B. TUOMINEN COURT ADMINISTRATOR OF PENNSYLVANIA



We are pleased to provide you with a copy of the 2022 County Caseload Display pages. They can also be viewed on the AOPC webpage at <u>www.pacourts.us</u> in the *News & Statistics* section under *Research & Statistics*.

Should you have any questions or comments, please do not hesitate to contact me at 717.231.3300.

Sincerely,

Sasanka Adikari, Ph.D. Data Scientist Department of Research and Statistics

Table of Contents

CPCMS Criminal	Page 1
CPCMS Criminal - New Cases by Case Type	Page 2
Civil	Page 3
Civil - Docketed Cases Listed by Case Type	Page 4
Protection From Abuse	Page 5
Spousal & Child Support and Paternity	Page 6
Custody/Partial Custody/Visitation	Page 7
Divorce	Page 8
Juvenile Dependency - Active Dependent Inventory	Page 9
Juvenile Dependency - Adjudicated Dependent Inventory	Page 10
Juvenile Delinquency - Cases Pending Disposition	Page 11
Juvenile Delinquency - New Cases by Case Type	Page 12
Juvenile Delinquency - Formal Dispositions	Page 13
Juvenile Delinquency - Informal Dispositions	Page 14
Accounts	Page 15
Adoptions	Page 16
Relinquishments/Terminations	Page 17
Appointment of Guardians	Page 18
Jury Yield and Utilization	Page 19
Problem Solving Courts	Pages 20-21

2022 Population estimate: 461,058 Class of County: 3rd No. of Common Pleas Court Judgeships: 15

2022 Criminal	No. of Cases	
Cases Pending 1/1/2022	3,319	
New Cases Filed in 2022	5,307	
Reopened Cases	600	
Cases Available for Processing	9,226	
Processed by:		
Withdrawn/Dismissed	298	4.8%
Diversionary Disposition*	732	11.8%
Guilty Plea	4,395	70.9%
Non-Jury Trial	52	0.8%
Jury Trial	54	0.9%
Inactive	579	9.3%
Other	88	1.4%
Total Cases Processed	6,198	100.0%
Cases Pending 12/31/2022	3,028	

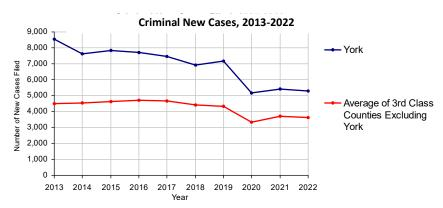


Age of Pend as of 12/3	•	es
0-60 Days	845	27.9%
61-120 Days	703	23.2%
121-180 Days	435	14.4%
181-240 Days	309	10.2%
241-300 Days	217	7.2%
301-360 Days	149	4.9%
Over 360 Days	370	12.2%
Total	3,028	100.0%

Data provided by CPCMS

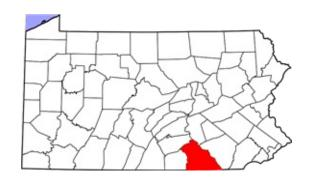
Cases Awaiting Sentencing

* Includes other diversionary programs such as Veterans Court.



196

2022 Population: 461,058 Class of County: 3rd No. of Common Pleas Judgeships: 15



2022 Criminal - New Cases by Offense Type

Case Type	Felony	Misdemeanor	Summary	Total	
Person	350	448	0	798	15.0%
Property	561	469	0	1,030	19.4%
Drug	332	542	0	874	16.5%
Weapon	174	57	0	231	4.4%
Public Order	138	307	2	447	8.4%
Motor Vehicle - DWI/DUI	93	1,656	0	1,749	33.0%
Motor Vehicle - Other	2	152	4	158	3.0%
Other	20	0	0	20	0.4%
Total	1,670	3,631	6	5,307	100.0%
	31.5%	68.4%	0.1%	100.0%	

Data provided by CPCMS

Criminal New Cases by Offense Type, 2012-2022

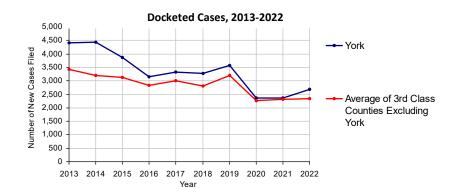
	% Change from 2012 to 2022
Person	-22.7%
Property	-59.1%
Drug	49.7%
Weapon	126.5%
Public Order	-32.7%
Motor Vehicle - DWI/DUI	-34.7%
Motor Vehicle - Other	378.8%
Other	1900.0%
	2012 2015 2015 2016 2019 2021 2022 2022 2022

2022 Population estimate: 461,058 Class of County: 3rd No. of Common Pleas Court Judgeships: 15



2022 Civil	Civil Action	Other	Total			
Cases Pending 1/1/2022	2,314	860	3,174 ^(R)			
Docketed Cases	1,735	953	2,688			
Arbitration Appeals	8	1	9 =		_	
Transferred In	5	7	12	Age of Pendi	•	\$S
Returned to Active	4	0	4	as of 12/3		
Cases Available for Processing	4,066	1,821	5,887 -	(Civil Actio	n Only)	
-	.,	-,	0,001	0-6 months	714	29.3%
Processed By:				7-12 months	416	<mark>17.1%</mark>
Default Judgments	416	273	689	13-18 months	347	14.3%
Cases Decided by Arbitration Boar	d 50	6	56	19-24 months	236	9.7%
Dispositive Motions	69	181	250	25-30 months	199	8.2%
Settlements	20	1	21	31-36 months	132	5.4%
Moved to Inactive Status	4	12	16	37-42 months	106	4.4%
Transferred/Withdrawn	8	0	8	43-48 months	78	3.2%
Dismissed/Discontinued	0	1	1	49-54 months	54	2.2%
Administrative Purge	164	47	211	55-60 months	46	1.9%
Other	894	224	1,118	61-66 months	36	1.5%
Jury Trial	6	1	7	67-72 months	16	0.7%
Non-Jury Trial	0	1	1	Over 72 months	55	2.3%
Total Cases Processed	1,631	747	2,378	Total	2,435	100.0%
Cases Pending 12/31/2022	2,435	1,074	3,509			

(R) - Revised



2022 Population estimate: 461,058 Class of County: 3rd No. of Common Pleas Court Judgeships: 15



2022 Civil - Docketed Cases Listed by Case Type

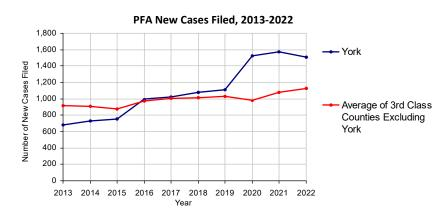
TORT	387	14.4%
(does not include mass tort)		
Intentional	10	
Malicious Prosecution	1	
Motor Vehicle	199	
Nuisance	1	
Premise Liability	51	
Product Liability	4	
Slander/Libel/Defamation	3	
Other	<mark>118</mark>	
MASS TORT	0	
Asbestos	0	
Tobacco	0	
Toxic Tort - DES	0	
Toxic Tort - Implant	0	
Toxic Waste	0	
Other	0	
PROFESSIONAL LIABILITY	29	1.1%
Dental	0	
Legal	1	
Medical Malpractice	21	
Other	7	
CONTRACT	1,226	45.6%
(does not include judgments)		
Buyer Plaintiff	20	
Debt Collection: Credit Card	<mark>539</mark>	
Debt Collection: Other	539	
Employment Dispute:Discrimination	6	
Employment Dispute: Other	6	
Other	<mark>116</mark>	
Of the Docketed Cases:		
Pro Se Filings: 115 4.3%	Class /	Action Suits:

)			
REAL PROPERTY		744	27.7%
Ejectment*		48	
Eminent Domain/Cor	demnation*	10	
Ground Rent		1	
Landlord/Tenant Disp	oute	92	
Mortgage Foreclosur	e:		
Residential*		497	
Commercial*		5	
Partition of Real Prop	perty*	17	
Quiet Title*		45	
Other*		29	
CIVIL APPEALS		137	5.1%
- Administrative A	gencies		
Board of Assessment	t*	1	
Board of Elections*		0	
Dept. of Transportation	on*	87	
Zoning Board*		14	
Statutory Appeal - Ot	her*	2	
Other*		33	
MISCELLANEOUS		165	6.1%
Common Law/			
Statutory Arbitra	ition*	0	
Declaratory Judgmer		20	
Mandamus*		0	
Non-Domestic Relation	ons		
Restraining Ord	der*	<mark>80</mark>	
Quo Warranto*		0	
Replevin*		<mark>18</mark>	
Other*		47	
TOTAL DOCKETED	CASES:	2,688	100.0%
0	MDJ Appeals:	19	2 7.1%

*Civil Other



2022 Protection From Abuse	No. of Petitions	
Cases Pending 1/1/2022	68	
New Cases Filed in 2022	1,507	
Of these, Petitions Requesting Temporary Orders: 1,355 (89.9%) Temporary Orders DENIED: 256 (18.9%), Temporary Orders GRANTED: 1,099 (81.1%)		
Cases Available for Processing	1,575	
Processed By:		
Temporary Order DENIED After Ex Parte Hearing and No Evidentiary Hearing Scheduled	64	4.3%
Temporary Order DISMISSED After Evidentiary Hearing and No Final Order Entered	11	0.7%
Final Order DENIED After Evidentiary Hearing Before a Judge or a Judicial Officer	140	9.3%
Final Order GRANTED After Evidentiary Hearing Before a Judge or a Judicial Officer	262	17.4%
Plaintiff Did Not Appear For Evidentiary Hearing	311	20.7%
Final Order by STIPULATION OR AGREEMENT Between the Parties	456	30.4%
Petition WITHDRAWN by Plaintiff	257	17.1%
TRANSFERRED to Another Jurisdiction	0	
Other	1	0.1%
Cases Processed	1,502	100.0%
Cases Pending 12/31/2022	73	



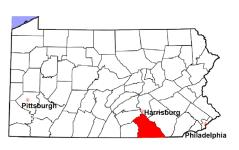
2022 Population estimate: 461,058 Class of County: 3rd No. of Common Pleas Court Judgeships: 15

2022 Spousal & Child Support	No. of Petition	S
Cases Pending 1/1/2022	761	
New Cases Filed in 2022	5,363	
Dockets Transferred In (+)	70	
Dockets Transferred Out (-)	48	
Cases Available for Processing	6,146	
Processed By:		
Judge	181	3.5%
Intake Officer	5,032	96.5%
Hearing Officer	0	
Other	0	
Cases Processed	5,213	100.0%
Cases Pending 12/31/2022	933	

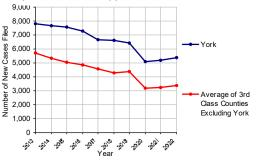
Data provided by PACSES

2022 Paternity	No. of Cases	
Acknowledgements Filed:		
Non-Domestic Relations Section	663	89.5%
During Conference	36	4.9%
Non-Stipulated (post genetic test)	0	
Pre-Trial Conference	42	5.7%
Total	741	100.0%
Established:		
Stipulated by Genetic Tests	70	19.5%
Default - Father Failed to Appear	0	
Adjudication by Court Proceeding	0	
Out of State	289	80.5%
Total	359	100.0%

Data provided by PACSES



Spousal & Child Support New Cases Filed, 2013-2022



DEFINITIONS:

ACKNOWLEDGEMENTS FILED:

NON-DOMESTIC RELATIONS SECTION: The voluntary Acknowledgement of Paternity by the alleged father. DURING CONFERENCE: The alleged father signed the Acknowledgement of Paternity-Waiver of Trial (PE-010) at the initial child support conference.

NON-STIPULATED (POST GENETIC TEST): The alleged father signed the Acknowledgement of Paternity-Waiver of Trial after genetic tests were conducted and resulted in the alleged father being determined to be the biological father. PRE-TRIAL CONFERENCE: The alleged father signed the Acknowledgement of Paternity-Waiver of Trial at the pre-trial conference.

ESTABLISHED:

STIPULATED BY GENETIC TESTS: The alleged father requested genetic tests and signed a stipulation that if the test results had a 99% or higher probability of paternity then the alleged father would be stipulated as the biological father of the child.

DEFAULT - FATHER FAILED TO APPEAR: The alleged father failed to appear after being served for either a support conference, hearing, or genetic test and a default paternity order was entered by the court.

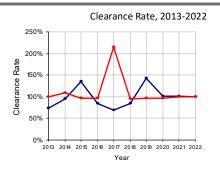
ADJUDICATION BY COURT PROCEEDING: The alleged father was determined to be the biological father of the child through a court proceeding.

OUT OF STATE: Paternity was established in another state, "Out of state only".

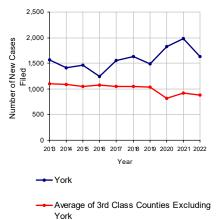
2022 Population Estimate: 461,058 Class of County: 3rd No. of Common Pleas Court Judgeships: 15




2022 Custody/Partial Custody/Visitation	No. of Petitions	
Cases Pending 1/1/2022	389	
New Cases Filed in 2022	1,630	
Cases Available for Processing	2,019	
Processed By:		
Judge	309	18.9%
Non-Judicial Officer	789	48.3%
Administrative Review/Purge	39	2.4%
Other	496	30.4%
Cases Processed	1,633	100.0%
Cases Pending 12/31/2022	386	



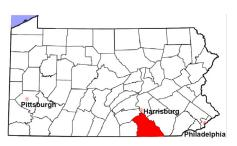
^C Custody/Partial Custody/Visitation New Cases Filed, 2013-2022



Note: Clearance Rate = Cases Processed / New Cases Filed

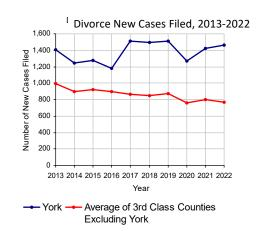


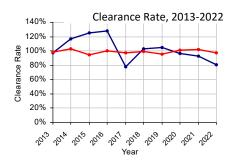
2022 Population estimate: 461,058 Class of County: 3rd No. of Common Pleas Court Judgeships: 15



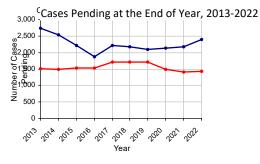
2022 Divorce	No. of Petitions	
Cases Pending 1/1/2022	2,126 ^(R)	
New Cases Filed in 2022	1,461	
Cases Available for Processing	3,587	
Processed By:		
Contested Before a Judge	2	0.2%
Contested Before a Non-Judicial Officer	1	0.1%
Uncontested	1,073	90.9%
Administrative Review/Purge	101	8.6%
Other	4	0.3%
Cases Processed	1,181	100.0%
Cases Pending 12/31/2022	2,406	

(R) - Revised





Note: Clearance Rate = Cases Processed / New Cases Filed



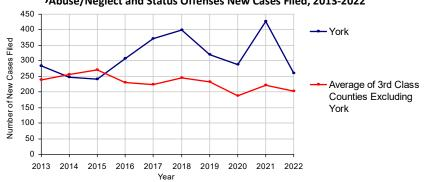
2022 Population estimate: 461,058 Class of County: 3rd No. of Common Pleas Court Judgeships: 15



2022 Juvenile Dependency - Petitions Pending Adjudication

	Abuse/ Neglect	Status Offenses	Total
Cases Pending 1/1/2022	17	0	17
New Petitions Filed in 2022	260	0	260
Other	38	0	38
Total Petitions Available for Processing	315	0	315
Processed by:			
Adjudicated Dependent			
Judge	256	0	256
Juvenile Court Hearing Officer	0	0	0
Adjudicated NOT Dependent			
Judge	17	0	17
Juvenile Court Hearing Officer	0	0	0
Withdrawn/Dismissed/Transferred	18	0	18
Other	1	0	1
Total Petitions Processed	292	0	292
Cases Pending 12/31/2022	23	0	23

Data provided by CPCMS



Abuse/Neglect and Status Offenses New Cases Filed, 2013-2022

2022 Population estimate: 461,058 Class of County: 3rd No. of Common Pleas Court Judgeships: 15



2022 Juvenile Dependency - Adjudicated Dependent Inventory

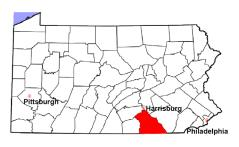
	Abuse/ Neglect		Status Offenses	5	Total	
Cases Pending 1/1/2022	509		1		510	
New Adjudicated Dependent Cases	256		0		256	
Other	7		0		7	
Total Adjudicated Dependent Cases	772		1		773	
Court Supervision Terminated:						
Family Reunification	89	25.8%	0		89	25.7%
Adoption	111	32.2%	0		111	32.1%
Placement with a Relative/Guardian	102	29.6%	1	100.0%	103	29.8%
Aged Out	37	10.7%	0		37	10.7%
Other Permanency Outcomes*	4	1.2%	0		4	1.2%
Other**	2	0.6%	0		2	0.6%
Total Adjudicated Dependent Cases Terminated	345	100.0%	1	100.0%	346	100.0%
Cases Pending 12/31/2022	427		0		427	

Data provided by CPCMS

* Other Permanency Outcomes include: adjudicated delinquent, death due to natural causes, emancipation, permanent living arrangement, and parent has come forward.

** Other includes cases where court supervision is terminated due to transfer out of jurisdiction, withdrawal and administrative closure.

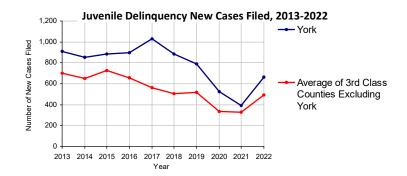
2022 Population estimate: 461,058 Class of County: 3rd No. of Common Pleas Court Judgeships: 15




2022 Juvenile Delinquency - Cases Pending Disposition

Begin Pending	270
New Cases	666
Consent Decree Revoked	6
Informal Adjustment Program Revoked	4
Alternative Program Revoked	0
Warrant Returned	25
Other	59
Total Cases Available for Disposition	1,030
Warrant Issued	30
Disposed by:	
Adjudicated Delinquent by a Judge	144
Adjudicated Delinquent by a Juvenile	
Court Hearing Officer	8
Consent Decree Entered	120
Informal Adjustment Program Entered	77
Warned and Counseled (Pre-Petition)	163
Dismissed/Withdrawn/Transferred	19
Transferred to Criminal Court	0
Other	28
Total Cases Disposed	559
End Pending	441

Data provided by CPCMS



2022 Population: 461,058 Class of County: 3rd No. of Common Pleas Judgeships: 15



2022 Delinquency - New Cases by Offense Type

Case Type	Felony	Misdemeanor	Summary	Total	
Person	75	124	0	199	29.9%
Property	104	103	0	207	31.1%
Drug	9	145	0	154	23.1%
Weapon	18	20	0	38	5.7%
Public Order	13	41	1	55	8.3%
Motor Vehicle - DWI/DUI	0	13	0	13	2.0%
Motor Vehicle - Other	0	0	0	0	0.0%
Other	0	0	0	0	0.0%
Total	219	446	1	666	100.0%
	32.9%	67.0%	0.2%	100.0%	

Data provided by CPCMS

Delinquency New Cases by	y Offense Type, 2017-2022 % Chang 2017 to 2
Person	-14.6%
Property	39.1%
Drug	-41-2%
Weapon	-13.6%
Public Order	-53.4%
Motor Vehicle - DWI/DUI	-51.9%
Motor Vehicle - Other	-100.0%
Other	-100.0%
	2017 2018 2019 2020 2021 2021

2022 Population estimate: 461,058 Class of County: 3rd No. of Common Pleas Court Judgeships: 15



2022 Juvenile Delinquency - Formal Dispositions

Begin Pending	248
Adjudicated Delinquent by a Judge	144
Adjudicated Delinquent by a Juvenile Court Hearing Officer	8
Warrant Returned	58
Other	4
Total Adjudicated Delinquent Cases	462
Warrant Issued	44
Court Supervision Terminated:	
Conditions Satisfied	132
Compelling Reasons	33
Reached Age 21	2
Transferred to Another Juvenile Court	0
Other	11
Total Adjudicated Delinquent Cases Terminated	178
End Pending	240

(R) - Revised Data provided by CPCMS

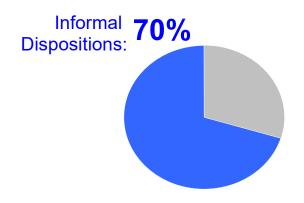
2022 Population estimate: 461,058 Class of County: 3rd No. of Common Pleas Court Judgeships: 15



2022 Juvenile Delinquency - Informal Dispositions

Pending Consent Decrees	57
Pending Informal Adjustments	38
New Consent Decrees	120
New Informal Adjustments	77
Warrant Returned	1
Other	0
Cases Informally Disposed	293
Warrant Issued	6
Terminated by:	
Consent Decree Completed	84
Informal Adjustment Completed	54
Consent Decree Revoked	6
Informal Adjustment Program Revoked	4
Other	9
Total Informally Disposed Cases Terminated	157
End Pending	130

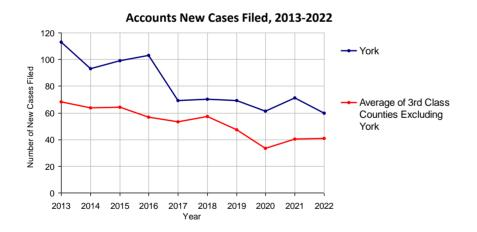
(R) - Revised Data provided by CPCMS

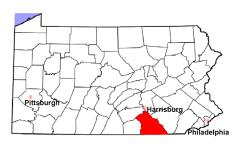


Delinquency Cases are disposed either formally, at a proceeding held before a judge or hearing officer, or informally without a proceeding. Informal dispositions include informal adjustments supervised by a juvenile probation officer; consent decrees agreed upon with the District Attorney after a petition is filed; or other prepetition process by the juvenile probation department.

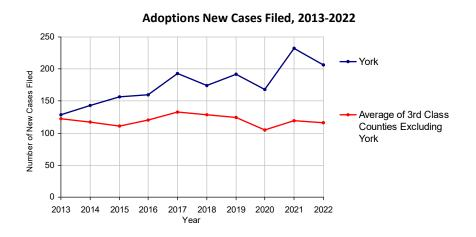


2022 Accounts	No. of Cases	
Cases Pending 1/1/2022	18	
New Cases Filed in 2022	60	
Cases Available for Processing	78	
Processed By:		
Contested before a Judge	7	11.1%
Contested before a Non-Judicial Officer	0	
Uncontested	56	88.9%
Other	0	
Cases Processed	63	100.0%
Cases Pending 12/31/2022	15	



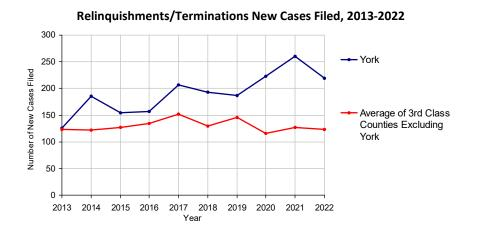


2022 Adoptions		No. of Cases	
Cases Pending 1/1/2022		58	
New Cases Filed in 2022		206	
Cases Available for Processing		264	
Processed By:			
Contested before a Judge	Granted	6	2.9%
	Denied	0	
Uncontested	Granted	197	94.3%
	Denied	1	0.5%
Other		5	2.4%
Cases Processed		209	100.0%
Cases Pending 12/31/2022		55	





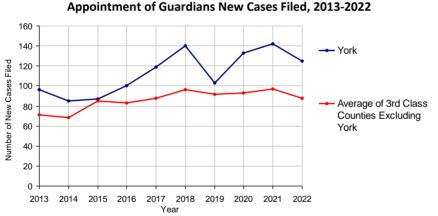
2022 Relinquishments/Terminations	No. of Cases	
Cases Pending 1/1/2022	70	
New Cases Filed in 2022	219	
Cases Available for Processing	289	
Processed By:		
Contested before a Judge	79	34.3%
Uncontested	142	61.7%
Other	9	3.9%
Cases Processed	230	100.0%
Cases Pending 12/31/2022	59	



2022 Population estimate: 461,058 Class of County: 3rd No. of Common Pleas Court Judgeships: 15



2022 Appointment of Guardians	No. of Cases	
Cases Pending 1/1/2022	21	
New Cases Filed in 2022	125	
Cases Available for Processing	146	
Processed By:		
Contested before a Judge	0	
Uncontested	110	87.3%
Other	16	12.7%
Cases Processed	126	100.0%
Cases Pending 12/31/2022	20	

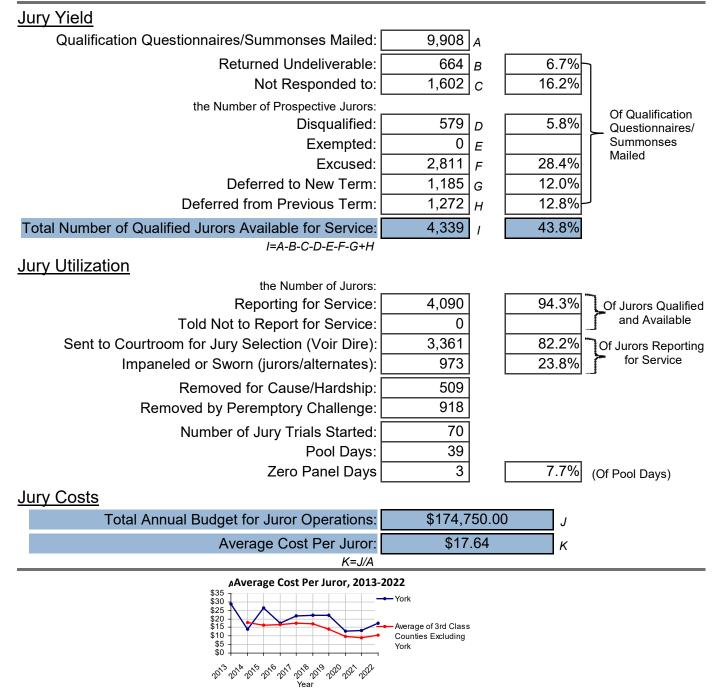


Appointment of Guardians New Cases Filed, 2013-2022

2022 Population estimate: 461,058 Class of County: 3rd No. of Common Pleas Court Judgeships: 15



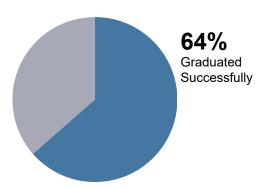
2022 Jury Yield and Utilization

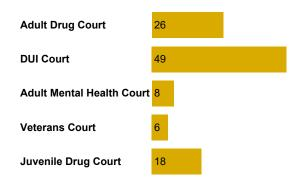


2022 Problem Solving Courts

151 Discharges

Of All Court Participants Discharged:



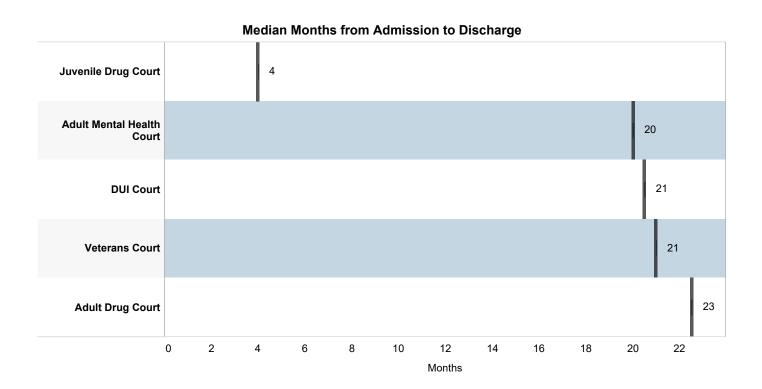


107 Admissions

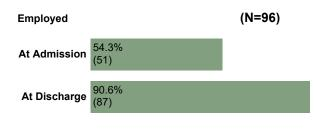
Discharge Reason

	Successfully Completed	Unsuccessful/ New Offense	Unsuccessful /Non-Compliant	Voluntarily Withdrew	Unsuccessful /Absconded	Other	Total Discharges
Adult Drug Court	26 (56.5%)	3 (6.5%)	9 (19.6%)	1 (2.2%)	3 (6.5%)	4 (8.7%)	46 (100.0%)
DUI Court	37 (66.1%)		13 (23.2%)	1 (1.8%)	3 (5.4%)	2 (3.6%)	56 (100.0%)
Adult Mental Health Court	12 (63.2%)		5 (26.3%)			2 (10.5%)	19 <i>(100.0%)</i>
Veterans Court	11 (91.7%)				1 (8.3%)		12 (100.0%)
Juvenile Drug Court	10 (55.6%)		6 (33.3%)		2 (11.1%)		18 <i>(100.0%)</i>

2022 Problem Solving Courts

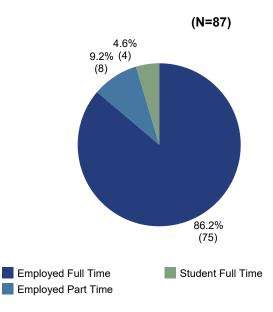


Among successful graduates, there was a 71% increase in employment.



19% (29) of all participants have improved in **education level** at discharge.

86% of the employed successful graduates were employed full time:



DEPARTMENT OF RESEARCH & STATISTICS

KIM NIEVES, PH.D. DIRECTOR

ANDREW GINDER, MPA ASSISTANT DIRECTOR

YAN LIU, M.S. SENIOR STATISTICAL ANALYST

SASANKA ADIKARI, PH.D DATA SCIENTIST

AMANDA PEREIRA RESEARCH ASSISTANT