





ANDREA B. TUOMINEN COURT ADMINISTRATOR OF PENNSYLVANIA



We are pleased to provide you with a copy of the 2022 County Caseload Display pages. They can also be viewed on the AOPC webpage at <u>www.pacourts.us</u> in the *News & Statistics* section under *Research & Statistics*.

Should you have any questions or comments, please do not hesitate to contact me at 717.231.3300.

Sincerely,

Sasanka Adikari, Ph.D. Data Scientist Department of Research and Statistics

Table of Contents

CPCMS Criminal	Page 1
CPCMS Criminal - New Cases by Case Type	Page 2
Civil	Page 3
Civil - Docketed Cases Listed by Case Type	Page 4
Protection From Abuse	Page 5
Spousal & Child Support and Paternity	Page 6
Custody/Partial Custody/Visitation	Page 7
Divorce	Page 8
Juvenile Dependency - Active Dependent Inventory	Page 9
Juvenile Dependency - Adjudicated Dependent Inventory	Page 10
Juvenile Delinquency - Cases Pending Disposition	Page 11
Juvenile Delinquency - New Cases by Case Type	Page 12
Juvenile Delinquency - Formal Dispositions	Page 13
Juvenile Delinquency - Informal Dispositions	Page 14
Accounts	Page 15
Adoptions	Page 16
Relinquishments/Terminations	Page 17
Appointment of Guardians	Page 18
Jury Yield and Utilization	Page 19
Problem Solving Courts	Pages 20-21

2022 Population estimate: 26,014 Class of County: 7th No. of Common Pleas Court Judgeships: 1 (Wyoming and Sullivan combined)

2022 Criminal	No. of Cases	
Cases Pending 1/1/2022	223	
New Cases Filed in 2022	366	
Reopened Cases	25	
Cases Available for Processing	614	
Processed by:		
Withdrawn/Dismissed	33	8.0%
Diversionary Disposition*	72	17.4%
Guilty Plea	267	64.6%
Non-Jury Trial	1	0.2%
Jury Trial	3	0.7%
Inactive	32	7.7%
Other	5	1.2%
Total Cases Processed	413	100.0%
Cases Pending 12/31/2022	201	

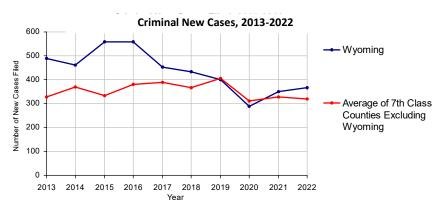


Age of Pendi as of 12/3	0	es
0-60 Days	42	20.9%
61-120 Days	37	18.4%
121-180 Days	22	10.9%
181-240 Days	26	12.9%
241-300 Days	21	10.4%
301-360 Days	25	12.4%
Over 360 Days	28	13.9%
Total	201	100.0%

Data provided by CPCMS

Cases Awaiting Sentencing

* Includes other diversionary programs such as Veterans Court.



83

2022 Population: 26,014 Class of County: 7th No. of Common Pleas Judgeships: 1 (Wyoming and Sullivan combined)



2022 Criminal - New Cases by Offense Type

Case Type	Felony	Misdemeanor	Summary	Total	
Person	15	31	0	46	12.6%
Property	25	27	0	52	14.2%
Drug	29	69	0	98	26.8%
Weapon	3	3	0	6	1.6%
Public Order	13	23	0	36	9.8%
Motor Vehicle - DWI/DUI	9	110	0	119	32.5%
Motor Vehicle - Other	2	2	0	4	1.1%
Other	5	0	0	5	1.4%
Total	101	265	0	366	100.0%
	27.6%	72.4%	0.0%	100.0%	

Data provided by CPCMS

Criminal New Cases by Offense Type, 2012-2022

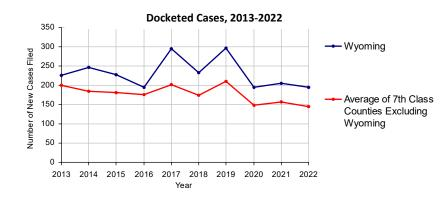
	% Change from 2012 to 2022
Person	-4.2%
Property	-67.7%
Drug	63.8%
Weapon	500.0%
Public Order	2.9%
Motor Vehicle - DWI/DUI	16.8%
Motor Vehicle - Other	
Other	
	2012 2015 2016 2016 2019 2022 2022 2022

Last Modified: August 21, 2023

Page 2



2022 Civil	Civil Action	Other	Total			
Cases Pending 1/1/2022	167	299	466			
Docketed Cases	104	91	195			
Arbitration Appeals	0	0	0		•	
Transferred In	0	0	0	Age of Pendin	•	es
Returned to Active	0	0	0	as of 12/31		
Cases Available for Processing	271	390	661	(Civil Action	Only)	
-				0-6 months	30	19.5%
Processed By:				7-12 months	25	<mark>16.2%</mark>
Default Judgments	39	21	60	13-18 months	20	13.0%
Cases Decided by Arbitration Boar	d 1	0	1	19-24 months	20	13.0%
Dispositive Motions	0	0	0	25-30 months	19	12.3%
Settlements	2	2	4	31-36 months	19	12.3%
Moved to Inactive Status	0	0	0	37-42 months	7	4.5%
Transferred/Withdrawn	0	1	1	43-48 months	2	1.3%
Dismissed/Discontinued	62	36	98	49-54 months	4	2.6%
Administrative Purge	13	19	32	55-60 months	3	1.9%
Other	0	0	0	61-66 months	4	2.6%
Jury Trial	0	0	0	67-72 months	0	-
Non-Jury Trial	0	0	0	Over 72 months	1	0.6%
Total Cases Processed	117	79	196	Total	154	100.0%
Cases Pending 12/31/2022	154	311	465			



2022 Population estimate: 26,014 Class of County: 7th No. of Common Pleas Court Judgeships: 1 (Wyoming and Sullivan combined)



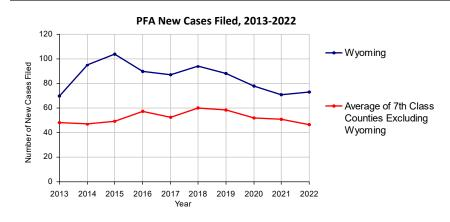
2022 Civil - Docketed Cases Listed by Case Type

TORT	7	3.6%	REAL PROPERTY	36	18.5%
(does not include mass tort)			Ejectment*	5	
Intentional	0		Eminent Domain/Condemnation*	0	
Malicious Prosecution	0		Ground Rent	0	
Motor Vehicle	2		Landlord/Tenant Dispute	1	
Nuisance	0		Mortgage Foreclosure:	-	
Premise Liability	2		Residential*	27	
Product Liability	0		Commercial*	0	
Slander/Libel/Defamation	0		Partition of Real Property*	1	
Other	3		Quiet Title*	1	
MASS TORT	0		Other*	1	
Asbestos	0		CIVIL APPEALS	20	10.3%
Tobacco	0		- Administrative Agencies		
Toxic Tort - DES	0		Board of Assessment*	0	
Toxic Tort - Implant	0		Board of Elections*	0	
Toxic Waste	0		Dept. of Transportation*	10	
Other	0		Zoning Board*	0	
PROFESSIONAL LIABILITY	•		Statutory Appeal - Other*	1	
Dental	0		Other*	9	
			MISCELLANEOUS	26	40 50/
Legal Molpractica	0		Common Law/	36	18.5%
Medical Malpractice Other	0		Statutory Arbitration*	1	
	U		Declaratory Judgment*	1	
CONTRACT	96	49.2%	Mandamus*	0	
(does not include judgments)			Non-Domestic Relations	0	
Buyer Plaintiff	0		Restraining Order*	0	
Debt Collection: Credit Card	<mark>24</mark>		Quo Warranto*	0	
Debt Collection: Other	62		Replevin*	7	
Employment Dispute:Discrimination	0		· ·	/ 27	
Employment Dispute: Other	0		Other*	27	
Other	<mark>10</mark>		TOTAL DOCKETED CASES:	195	100.0%
Of the Docketed Cases:					
Pro Se Filings: 49 25.1%	Class /	Action Suits:	0 MDJ Appeals:	1	1 5.6%

*Civil Other




2022 Protection From Abuse	No. of Petitions	5
Cases Pending 1/1/2022	8	
New Cases Filed in 2022	73	
Of these, Petitions Requesting Temporary Orders: 73 (100.0%)		
Temporary Orders DENIED: 24 (32.9%), Temporary Orders GRANTED: 49 (67.1%)		
Cases Available for Processing	81	
Processed By:		
Temporary Order DENIED After Ex Parte Hearing and No Evidentiary Hearing Scheduled	18	22.5%
Temporary Order DISMISSED After Evidentiary Hearing and No Final Order Entered	6	7.5%
Final Order DENIED After Evidentiary Hearing Before a Judge or a Judicial Officer	4	5.0%
Final Order GRANTED After Evidentiary Hearing Before a Judge or a Judicial Officer	33	41.3%
Plaintiff Did Not Appear For Evidentiary Hearing	1	1.3%
Final Order by STIPULATION OR AGREEMENT Between the Parties	4	5.0%
Petition WITHDRAWN by Plaintiff	13	16.3%
TRANSFERRED to Another Jurisdiction	0	
Other	1	1.3%
Cases Processed	80	100.0%
Cases Pending 12/31/2022	1	



2022 Population estimate: 26,014 Class of County: 7th No. of Common Pleas Court Judgeships: 1 (Wyoming and Sullivan combined)

No. of Petitions	6
47	
261	
8	
6	
310	
15	5.7%
247	94.3%
0	
0	
262	100.0%
48	
	Petitions 47 261 8 6 310 15 247 0 0 262



2022 Paternity	No. of Cases	
Acknowledgements Filed:		
Non-Domestic Relations Section	17	73.9%
During Conference	4	17.4%
Non-Stipulated (post genetic test)	2	8.7%
Pre-Trial Conference	0	
Total	23	100.0%
Established:		
Stipulated by Genetic Tests	0	
Default - Father Failed to Appear	0	
Adjudication by Court Proceeding	0	
Out of State	3	100.0%
Total	3	100.0%

Pittsburg Harrishin

Spousal & Child Support New Cases Filed, 2013-2022



DEFINITIONS:

ACKNOWLEDGEMENTS FILED:

NON-DOMESTIC RELATIONS SECTION: The voluntary Acknowledgement of Paternity by the alleged father. DURING CONFERENCE: The alleged father signed the Acknowledgement of Paternity-Waiver of Trial (PE-010) at the initial child support conference.

NON-STIPULATED (POST GENETIC TEST): The alleged father signed the Acknowledgement of Paternity-Waiver of Trial after genetic tests were conducted and resulted in the alleged father being determined to be the biological father. PRE-TRIAL CONFERENCE: The alleged father signed the Acknowledgement of Paternity-Waiver of Trial at the pre-trial conference.

ESTABLISHED:

STIPULATED BY GENETIC TESTS: The alleged father requested genetic tests and signed a stipulation that if the test results had a 99% or higher probability of paternity then the alleged father would be stipulated as the biological father of the child.

DEFAULT - FATHER FAILED TO APPEAR: The alleged father failed to appear after being served for either a support conference, hearing, or genetic test and a default paternity order was entered by the court.

ADJUDICATION BY COURT PROCEEDING: The alleged father was determined to be the biological father of the child through a court proceeding.

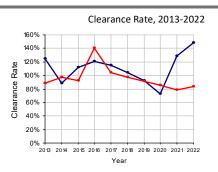
OUT OF STATE: Paternity was established in another state, "Out of state only".

Data provided by PACSES

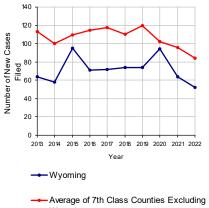
2022 Population Estimate: 26,014 Class of County: 7th No. of Common Pleas Court Judgeships: 1 (Wyoming and Sullivan combined)



2022 Custody/Partial Custody/Visitation	No. of Petitions	
Cases Pending 1/1/2022	45	
New Cases Filed in 2022	52	
Cases Available for Processing	97	
Processed By:		
Judge	39	50.6%
Non-Judicial Officer	0	
Administrative Review/Purge	24	31.2%
Other	14	18.2%
Cases Processed	77	100.0%
Cases Pending 12/31/2022	20	

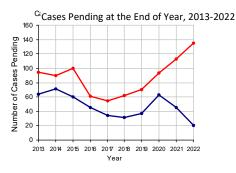


^C Custody/Partial Custody/Visitation New Cases Filed, 2013-2022



Wyoming

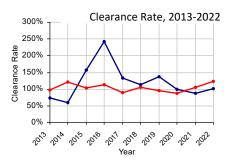
Note: Clearance Rate = Cases Processed / New Cases Filed



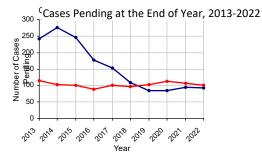
2022 Population estimate: 26,014 Class of County: 7th No. of Common Pleas Court Judgeships: 1 (Wyoming and Sullivan combined)



2022 Divorce	No. of Petitions	
Cases Pending 1/1/2022	94	
New Cases Filed in 2022	66	
Cases Available for Processing	160	
Processed By:		
Contested Before a Judge	3	4.5%
Contested Before a Non-Judicial Officer	1	1.5%
Uncontested	58	86.6%
Administrative Review/Purge	4	6.0%
Other	1	1.5%
Cases Processed	67	100.0%
Cases Pending 12/31/2022	93	



Note: Clearance Rate = Cases Processed / New Cases Filed





 Average of 7th Class Counties Excluding Wyoming

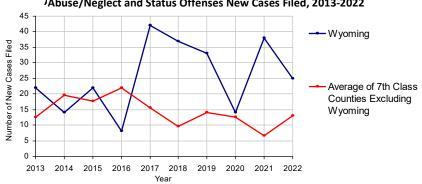
2022 Population estimate: 26,014 Class of County: 7th No. of Common Pleas Court Judgeships: 1 (Wyoming and Sullivan combined)



2022 Juvenile Dependency - Petitions Pending Adjudication

	Abuse/ Neglect	Status Offenses	Total
Cases Pending 1/1/2022	0	0	0
New Petitions Filed in 2022	23	2	25
Other	2	0	2
Total Petitions Available for Processing	25	2	27
Processed by:			
Adjudicated Dependent			
Judge	21	2	23
Juvenile Court Hearing Officer	0	0	0
Adjudicated NOT Dependent			
Judge	2	0	2
Juvenile Court Hearing Officer	0	0	0
Withdrawn/Dismissed/Transferred	1	0	1
Other	0	0	0
Total Petitions Processed	24	2	26
Cases Pending 12/31/2022	1	0	1

Data provided by CPCMS



Abuse/Neglect and Status Offenses New Cases Filed, 2013-2022

2022 Population estimate: 26,014 Class of County: 7th No. of Common Pleas Court Judgeships: 1 (Wyoming and Sullivan combined)



2022 Juvenile Dependency - Adjudicated Dependent Inventory

	Abuse/ Neglect	(Status Offenses	;	Total	
Cases Pending 1/1/2022	37		0		37	
New Adjudicated Dependent Cases	21		2		23	
Other	0		0		0	
Total Adjudicated Dependent Cases	58		2		60	
Court Supervision Terminated:						
Family Reunification	7	28.0%	1	100.0%	8	30.8%
Adoption	6	24.0%	0		6	23.1%
Placement with a Relative/Guardian	9	36.0%	0		9	34.6%
Aged Out	3	12.0%	0		3	11.5%
Other Permanency Outcomes*	0		0		0	
Other**	0		0		0	
Total Adjudicated Dependent Cases Terminated	25	100.0%	1	100.0%	26	100.0%
Cases Pending 12/31/2022	33		1		34	

Data provided by CPCMS

* Other Permanency Outcomes include: adjudicated delinquent, death due to natural causes, emancipation, permanent living arrangement, and parent has come forward.

** Other includes cases where court supervision is terminated due to transfer out of jurisdiction, withdrawal and administrative closure.

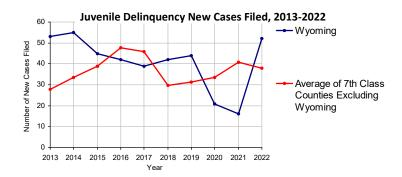
2022 Population estimate: 26,014 Class of County: 7th No. of Common Pleas Court Judgeships: 1 (Wyoming and Sullivan combined)



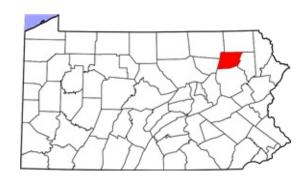
2022 Juvenile Delinquency - Cases Pending Disposition

Begin Pending	7
New Cases	52
Consent Decree Revoked	0
Informal Adjustment Program Revoked	0
Alternative Program Revoked	0
Warrant Returned	0
Other	0
Total Cases Available for Disposition	59
Warrant Issued	0
Disposed by:	
Adjudicated Delinquent by a Judge	30
Adjudicated Delinquent by a Juvenile	
Court Hearing Officer	0
Consent Decree Entered	2
Informal Adjustment Program Entered	0
Warned and Counseled (Pre-Petition)	0
Dismissed/Withdrawn/Transferred	13
Transferred to Criminal Court	0
Other	3
Total Cases Disposed	48
End Pending	11

Data provided by CPCMS



2022 Population: 26,014 Class of County: 7th No. of Common Pleas Judgeships: 1 (Wyoming and Sullivan combined)



2022 Delinquency - New Cases by Offense Type

Case Type	Felony	Misdemeanor	Summary	Total	
Person	4	13	0	17	32.7%
Property	7	16	0	23	44.2%
Drug	0	7	0	7	13.5%
Weapon	0	0	0	0	0.0%
Public Order	0	3	2	5	9.6%
Motor Vehicle - DWI/DUI	0	0	0	0	0.0%
Motor Vehicle - Other	0	0	0	0	0.0%
Other	0	0	0	0	0.0%
Total	11	39	2	52	100.0%
	21.2%	75.0%	3.8%	100.0%	

Data provided by CPCMS

Delinquency New Cases b	by Offense Type, 2017-2022 % Chan 2017 to
Person	-28.2%
Property	666.7%
Drug	-22.2%
Weapon	\sim
Public Order	66.7%
Motor Vehicle - DWI/DUI	
Motor Vehicle - Other	
Other	
	2017 2018 2019 2020 2021 2022

2022 Population estimate: 26,014 Class of County: 7th No. of Common Pleas Court Judgeships: 1 (Wyoming and Sullivan combined)



2022 Juvenile Delinquency - Formal Dispositions

Begin Pending	22
Adjudicated Delinquent by a Judge	30
Adjudicated Delinquent by a Juvenile Court Hearing Officer	0
Warrant Returned	0
Other	0
Total Adjudicated Delinquent Cases	52
Warrant Issued	0
Court Supervision Terminated:	
Conditions Satisfied	11
Compelling Reasons	0
Reached Age 21	0
Transferred to Another Juvenile Court	0
Other	0
Total Adjudicated Delinquent Cases Terminated	11
End Pending	41

(R) - Revised Data provided by CPCMS

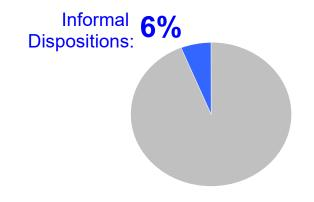
2022 Population estimate: 26,014 Class of County: 7th No. of Common Pleas Court Judgeships: 1 (Wyoming and Sullivan combined)



2022 Juvenile Delinquency - Informal Dispositions

Pending Consent Decrees	0
Pending Informal Adjustments	0
New Consent Decrees	2
New Informal Adjustments	0
Warrant Returned	0
Other	1
Cases Informally Disposed	3
Warrant Issued	0
Terminated by:	
Consent Decree Completed	0
Informal Adjustment Completed	0
Consent Decree Revoked	0
Informal Adjustment Program Revoked	0
Other	0
Total Informally Disposed Cases Terminated	0
End Pending	3

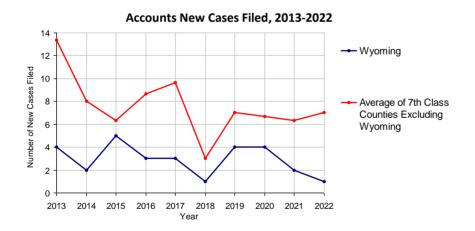
(R) - Revised Data provided by CPCMS



Delinquency Cases are disposed either formally, at a proceeding held before a judge or hearing officer, or informally without a proceeding. Informal dispositions include informal adjustments supervised by a juvenile probation officer; consent decrees agreed upon with the District Attorney after a petition is filed; or other prepetition process by the juvenile probation department.

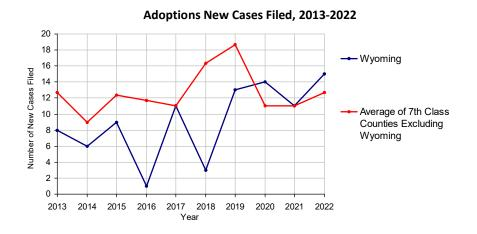


2022 Accounts	No. of Cases
Cases Pending 1/1/2022	0
New Cases Filed in 2022	1
Cases Available for Processing	1
Processed By:	
Contested before a Judge	0
Contested before a Non-Judicial Officer	0
Uncontested	0
Other	0
Cases Processed	0
Cases Pending 12/31/2022	1





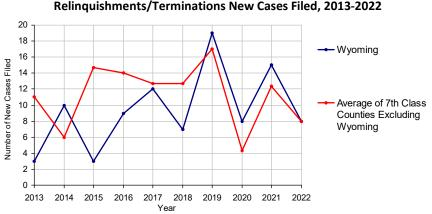
2022 Adoptions		No. of Cases	
Cases Pending 1/1/2022		0	
New Cases Filed in 2022		15	
Cases Available for Processing		15	
Processed By:			
Contested before a Judge	Granted	0	
	Denied	0	
Uncontested	Granted	11	100.0%
	Denied	0	
Other		0	
Cases Processed		11	100.0%
Cases Pending 12/31/2022		4	



2022 Population estimate: 26,014 Class of County: 7th No. of Common Pleas Court Judgeships: 1 (Wyoming and Sullivan combined)



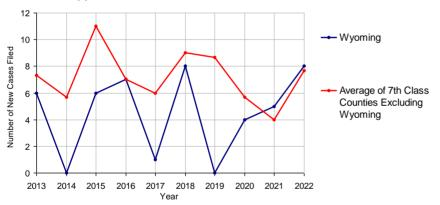
2022 Relinquishments/Terminations	No. of Cases	
Cases Pending 1/1/2022	3	
New Cases Filed in 2022	8	
Cases Available for Processing	11	
Processed By:		
Contested before a Judge	5	50.0%
Uncontested	5	50.0%
Other	0	
Cases Processed	10	100.0%
Cases Pending 12/31/2022	1	



Relinquishments/Terminations New Cases Filed, 2013-2022



2022 Appointment of Guardians	No. of Cases	
Cases Pending 1/1/2022	1	
New Cases Filed in 2022	8	
Cases Available for Processing	9	
Processed By:		
Contested before a Judge	2	25.0%
Uncontested	5	62.5%
Other	1	12.5%
Cases Processed	8	100.0%
Cases Pending 12/31/2022	1	

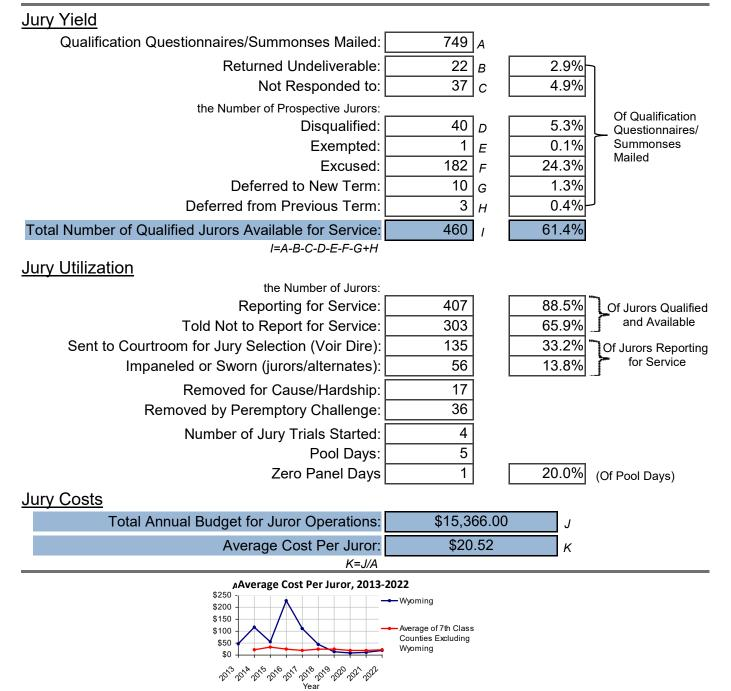


Appointment of Guardians New Cases Filed, 2013-2022

2022 Population estimate: 26,014 Class of County: 7th No. of Common Pleas Court Judgeships: 1 (Wyoming and Sullivan combined)



2022 Jury Yield and Utilization



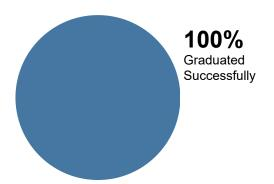
Wyoming/Sullivan Counties

2022 Problem Solving Courts

8 Discharges

10 Admissions

Of All Court Participants Discharged:



Adult Drug Court

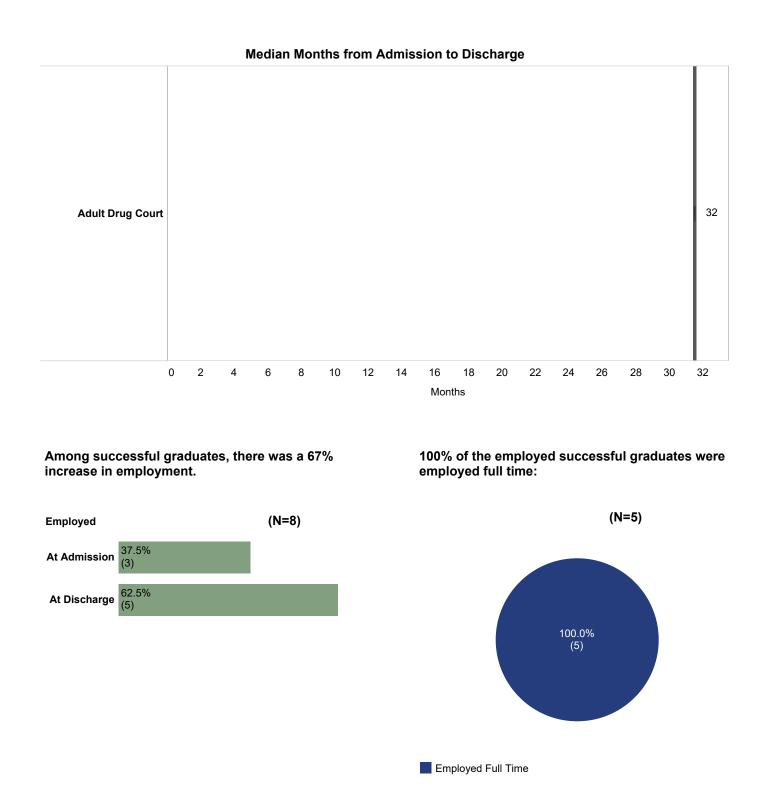
10

Discharge Reason

	Successfully Completed	Total Discharges	
Adult Drug	8	8	
Court	(100.0%)	(100.0%)	

Wyoming/Sullivan Counties

2022 Problem Solving Courts



DEPARTMENT OF RESEARCH & STATISTICS

KIM NIEVES, PH.D. DIRECTOR

ANDREW GINDER, MPA ASSISTANT DIRECTOR

YAN LIU, M.S. SENIOR STATISTICAL ANALYST

SASANKA ADIKARI, PH.D DATA SCIENTIST

AMANDA PEREIRA RESEARCH ASSISTANT