2015 Population Estimate: 12,802,503

No. of Common Pleas Court Judgeships: 451

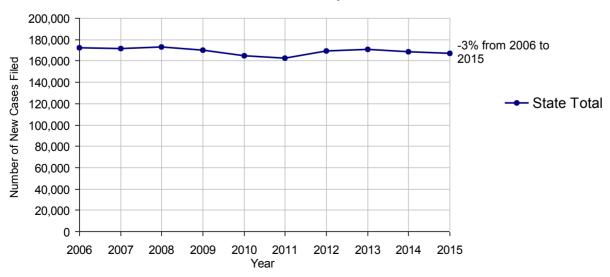
| 2015 Criminal                  | No. of<br>Cases |        |
|--------------------------------|-----------------|--------|
| Cases Pending 1/1/2015         | 79,130          | R)     |
| New Cases Filed in 2015        | 167,012         |        |
| Reopened Cases                 | 10,531          |        |
| Cases Available for Processing | 256,673         |        |
| Processed by:                  |                 |        |
| Withdrawn/Dismissed            | 10,505          | 6.0%   |
| Diversionary Disposition       | 32,575          | 18.6%  |
| Guilty Plea                    | 117,449         | 67.0%  |
| Non-Jury Trial                 | 4,061           | 2.3%   |
| Jury Trial                     | 1,970           | 1.1%   |
| Inactive                       | 7,643           | 4.4%   |
| Other                          | 1,188           | 0.7%   |
| Total Cases Processed          | 175,391         | 100.0% |
| Cases Pending 12/31/2015       | 81,282          |        |
| Cases Awaiting Sentencing      | 7,278           |        |



| Age of Pe<br>as of 1 | es     |        |
|----------------------|--------|--------|
| 0-60 Days            | 26,349 | 32.4%  |
| 61-120 Days          | 19,103 | 23.5%  |
| 121-180 Days         | 11,104 | 13.7%  |
| 181-240 Days         | 6,807  | 8.4%   |
| 241-300 Days         | 4,507  | 5.5%   |
| 301-360 Days         | 3,128  | 3.8%   |
| Over 360 Days        | 10,284 | 12.7%  |
| Total                | 81,282 | 100.0% |

(R) - Revised Data provided by CPCMS

#### Criminal New Cases Filed, 2006-2015



2015 Population Estimate: 12,802,503 No. of Common Pleas Judgeships: 451

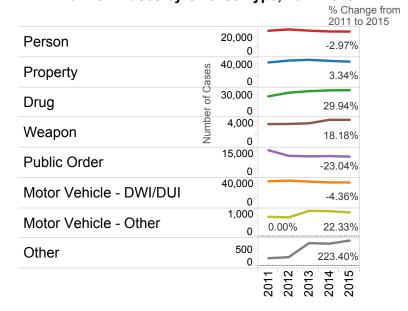


### 2015 Criminal - New Cases by Offense Type

| Case Type               | Felony                  | Misdemeanor             | Summary     | Total                    |        |
|-------------------------|-------------------------|-------------------------|-------------|--------------------------|--------|
| Person                  | 12,816                  | 12,295                  | 52          | 25,163                   | 15.1%  |
| Property                | 23,868                  | 20,844                  | 165         | 44,877                   | 26.9%  |
| Drug                    | 14,711                  | 21,644                  | 21          | 36,376                   | 21.8%  |
| Weapon                  | 3,610                   | 680                     | 14          | 4,304                    | 2.6%   |
| Public Order            | 3,649                   | 8,569                   | 96          | 12,314                   | 7.4%   |
| Motor Vehicle - DWI/DUI | 0                       | 42,309                  | 16          | 42,325                   | 25.3%  |
| Motor Vehicle - Other   | 104                     | 756                     | 33          | 893                      | 0.5%   |
| Other                   | 681                     | 56                      | 23          | 760                      | 0.5%   |
| Total                   | 59,439<br><i>35</i> .6% | 107,153<br><i>64.2%</i> | 420<br>0.3% | 167,012<br><i>100.0%</i> | 100.0% |

Data provided by CPCMS

#### Criminal New Cases by Offense Type, 2011-2015



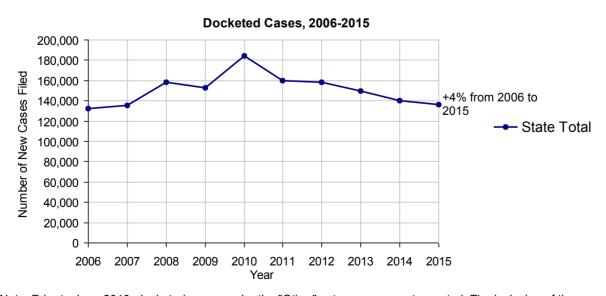
Last Modified: September 1, 2016 Page 2

2015 Population Estimate: 12,802,503

No. of Common Pleas Court Judgeships: 451

| 2015 Civil                        | Civil Action           | Other                 | Total                                |                |          |        |
|-----------------------------------|------------------------|-----------------------|--------------------------------------|----------------|----------|--------|
| Cases Pending 1/1/2015            | 151,376 <sup>(R)</sup> | 108,210 <sup>(F</sup> | <sup>R)</sup> 259,586 <sup>(R)</sup> |                |          |        |
| Docketed Cases                    | 81,631                 | 54,881                | 136,512                              |                |          |        |
| Arbitration Appeals               | 2,341                  | 208                   | 2,549                                | A (D           | l: 0     |        |
| Transferred In                    | 862                    | 156                   | 1,018                                | Age of Pend    | •        | es     |
| Returned to Active                | 2,967                  | 2,083                 | 5,050                                | as of 12/      |          |        |
| Cases Available for Processing    | 239,177                | 165,538               | 404,715 -                            | (Civil Acti    | on Only) |        |
| _                                 | ,                      | ,                     | _                                    | 0-6 months     | 38,936   | 26.4%  |
| Processed By:                     |                        |                       |                                      | 7-12 months    | 24,512   | 16.6%  |
| Default Judgments                 | 17,281                 | 20,650                | 37,931                               | 13-18 months   | 16,744   | 11.4%  |
| Cases Decided by Arbitration Boar | d 5,097                | 665                   | 5,762                                | 19-24 months   | 12,017   | 8.2%   |
| Dispositive Motions               | 3,459                  | 5,184                 | 8,643                                | 25-30 months   | 10,466   | 7.1%   |
| Settlements                       | 22,103                 | 9,354                 | 31,457                               | 31-36 months   | 8,525    | 5.8%   |
| Moved to Inactive Status          | 2,412                  | 732                   | 3,144                                | 37-42 months   | 7,618    | 5.2%   |
| Transferred/Withdrawn             | 4,107                  | 2,579                 | 6,686                                | 43-48 months   | 7,864    | 5.3%   |
| Dismissed/Discontinued            | 7,015                  | 4,221                 | 11,236                               | 49-54 months   | 7,230    | 4.9%   |
| Administrative Purge              | 20,028                 | 26,925                | 46,953                               | 55-60 months   | 7,462    | 5.1%   |
| Other                             | 8,609                  | 5,329                 | 13,938                               | 61-66 months   | 2,199    | 1.5%   |
| Jury Trial                        | 738                    | 61                    | 799                                  | 67-72 months   | 857      | 0.6%   |
| Non-Jury Trial                    | 1,006                  | 590                   | 1,596                                | Over 72 months | 2,892    | 2.0%   |
| <b>Total Cases Processed</b>      | 91,855                 | 76,290                | 168,145                              | Total          | •        | 100.0% |
| Cases Pending 12/31/2015          | 147,322                | 89,248                | 236,570                              |                |          |        |

(R) - Revised



Note: Prior to June 2010, docketed cases under the "Other" category were not reported. The inclusion of these cases starting from June 2010 may contribute to an increase in docketed cases from 2009 to 2010.

2015 Population Estimate: 12,802,503

No. of Common Pleas Court Judgeships: 451

| 2015 Civil - [ | Docketed Cases | Listed I | by Case | Type |
|----------------|----------------|----------|---------|------|
|----------------|----------------|----------|---------|------|

| TORT                                                          | 32,857          | 24.1% | REAL PROPERTY                | 39,916  | 29.2%  |
|---------------------------------------------------------------|-----------------|-------|------------------------------|---------|--------|
| (does not include mass tort)                                  |                 |       | Ejectment*                   | 3,644   |        |
| Intentional                                                   | 800             |       | Eminent Domain/Condemnation* | 629     |        |
| Malicious Prosecution                                         | 88              |       | Ground Rent                  | 17      |        |
| Motor Vehicle                                                 | 18,499          |       | Landlord/Tenant Dispute      | 2,785   |        |
| Nuisance                                                      | 61              |       | Mortgage Foreclosure:        | 2,700   |        |
| Premise Liability                                             | 7,601           |       | Residential*                 | 27,494  |        |
| Product Liability                                             | 486             |       | Commercial*                  | 1,562   |        |
| Slander/Libel/Defamation                                      | 1,231           |       | Partition of Real Property*  | 287     |        |
| Other                                                         | 4,091           |       | Quiet Title*                 | 1,580   |        |
| MASS TORT                                                     | 1,087           | 0.8%  | Other*                       | 1,918   |        |
| Asbestos                                                      | 460             | -     | CIVIL APPEALS                | 11,198  | 8.2%   |
| Tobacco                                                       | 0               |       | - Administrative Agencies    | 11,100  |        |
| Toxic Tort - DES                                              | 1               |       | Board of Assessment*         | 4,789   |        |
| Toxic Tort - Implant                                          | 0               |       | Board of Elections*          | 181     |        |
| Toxic Waste                                                   | 1               |       | Dept. of Transportation*     | 3,992   |        |
| Other                                                         | 625             |       | Zoning Board*                | 281     |        |
| PROFESSIONAL LIABILITY                                        | 2 400           | 4 50/ | Statutory Appeal - Other*    | 413     |        |
| Dental Dental                                                 | <b>2,108</b> 71 | 1.5%  | Other*                       | 1,542   |        |
| Legal                                                         | 220             |       | MISCELLANEOUS                | 6,569   | 4.8%   |
| Medical Malpractice                                           | 1,530           |       | Common Law/                  |         |        |
| Other                                                         | 287             |       | Statutory Arbitration*       | 182     |        |
| CONTRACT                                                      |                 |       | Declaratory Judgment*        | 588     |        |
| CONTRACT (does not include judgments)                         | 42,777          | 31.3% | Mandamus*                    | 110     |        |
|                                                               | 1,338           |       | Non-Domestic Relations       |         |        |
| Buyer Plaintiff  Debt Collection: Credit Card                 | 1,336<br>17,478 |       | Restraining Order*           | 255     |        |
| Debt Collection: Other                                        |                 |       | Quo Warranto*                | 12      |        |
|                                                               | 13,881          |       | Replevin*                    | 525     |        |
| Employment Dispute: Discrimination  Employment Dispute: Other | 443             |       | Other*                       | 4,897   |        |
| Employment Dispute: Other Other                               |                 |       |                              |         |        |
| Other                                                         | 9,527           |       | TOTAL DOCKETED CASES:        | 136,512 | 100.0% |

#### Of the Docketed Cases:

Pro Se Filings: 6,780 5.0% Class Action Suits 140 0.1% MDJ Appeals: 16,550 12.1%

<sup>\*</sup> Civil Other

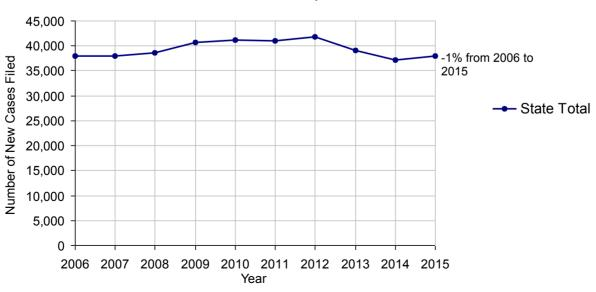
2015 Population Estimate: 12,802,503

No. of Common Pleas Court Judgeships: 451

| 2015 Protection From Abuse                                                         | No. of<br>Petitions | s      |
|------------------------------------------------------------------------------------|---------------------|--------|
| Cases Pending 1/1/2015                                                             | 4,522 (             | R)     |
| New Cases Filed in 2015                                                            | 37,993              |        |
| Of these, Petitions Requesting Temporary Orders: 37,817 (99.5%)                    |                     |        |
| Temporary Orders DENIED: 5,109 (13.5%), Temporary Orders GRANTED: 32,708 (86.5%)   | 6)                  |        |
| Cases Available for Processing                                                     | 42,515              |        |
| Processed By:                                                                      |                     |        |
| Temporary Order DENIED After Ex Parte Hearing and No Evidentiary Hearing Scheduled | 1,497               | 4.0%   |
| Temporary Order DISMISSED After Evidentiary Hearing and No Final Order Entered     | 2,237               | 6.0%   |
| Final Order DENIED After Evidentiary Hearing Before a Judge or a Judicial Officer  | 1,617               | 4.3%   |
| Final Order GRANTED After Evidentiary Hearing Before a Judge or a Judicial Officer | 5,910               | 15.7%  |
| Plaintiff Did Not Appear For Evidentiary Hearing                                   | 11,063              | 29.4%  |
| Final Order by STIPULATION OR AGREEMENT Between the Parties                        | 7,174               | 19.1%  |
| Petition WITHDRAWN by Plaintiff                                                    | 7,763               | 20.7%  |
| TRANSFERRED to Another Jurisdiction                                                | 19                  | 0.1%   |
| Other                                                                              | 308                 | 0.8%   |
| Cases Processed                                                                    | 37,588              | 100.0% |
| Cases Pending 12/31/2015                                                           | 4,927               |        |

(R) - Revised





Page 5

Last Modified: June 15, 2017

2015 Population Estimate: 12,802,503

No. of Common Pleas Court Judgeships: 451

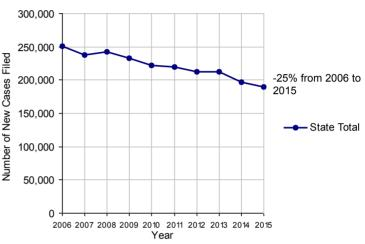
| 2015 Spousal & Child Support   | No. of<br>Petitions | <u> </u> |
|--------------------------------|---------------------|----------|
| Cases Pending 1/1/2015         | 60,514              |          |
| New Cases Filed in 2015        | 189,282             |          |
| Dockets Transferred In (+)     | 2,567               |          |
| Dockets Transferred Out (-)    | 2,409               |          |
| Cases Available for Processing | 249,954             |          |
| Processed By:                  |                     |          |
| Judge                          | 6,663               | 3.5%     |
| Intake Officer                 | 164,886             | 86.2%    |
| Hearing Officer                | 19,656              | 10.3%    |
| Other                          | 113                 | 0.1%     |
| Cases Processed                | 191,318             | 100.0%   |
| Cases Pending 12/31/2015       | 58,636              |          |

Data provided by PACSES

| 2015 Paternity                     | No. of<br>Cases |        |
|------------------------------------|-----------------|--------|
| Acknowledgements Filed:            |                 |        |
| Non-Domestic Relations Section     | 20,646          | 77.9%  |
| During Conference                  | 4,704           | 17.7%  |
| Non-Stipulated (post genetic test) | 298             | 1.1%   |
| Pre-Trial Conference               | 870             | 3.3%   |
| Total                              | 26,518          | 100.0% |
| Established:                       |                 |        |
| Stipulated by Genetic Tests        | 3,705           | 38.6%  |
| Default - Father Failed to Appear  | 1,775           | 18.5%  |
| Adjudication by Court Proceeding   | 119             | 1.2%   |
| Out of State                       | 4,001           | 41.7%  |
| Total                              | 9,600           | 100.0% |
| Cases Pending 12/31/2015           | 15,753          |        |

Data provided by PACSES

Spousal & Child Support New Cases Filed, 2006-2015



#### **DEFINITIONS:**

#### **ACKNOWLEDGEMENTS FILED:**

NON-DOMESTIC RELATIONS SECTION: The voluntary Acknowledgement of Paternity by the alleged father. DURING CONFERENCE: The alleged father signed the Acknowledgement of Paternity-Waiver of Trial (PE-010) at the initial child support conference.

NON-STIPULATED (POST GENETIC TEST): The alleged father signed the Acknowledgement of Paternity-Waiver of Trial after genetic tests were conducted and resulted in the alleged father being determined to be the biological father. PRE-TRIAL CONFERENCE: The alleged father signed the Acknowledgement of Paternity-Waiver of Trial at the pre-trial conference.

#### **ESTABLISHED**:

STIPULATED BY GENETIC TESTS: The alleged father requested genetic tests and signed a stipulation that if the test results had a 99% or higher probability of paternity then the alleged father would be stipulated as the biological father of the child.

DEFAULT - FATHER FAILED TO APPEAR: The alleged father failed to appear after being served for either a support conference, hearing, or genetic test and a default paternity order was entered by the court.

ADJUDICATION BY COURT PROCEEDING: The alleged father was determined to be the biological father of the child through a court proceeding.

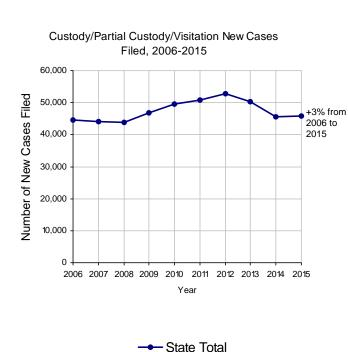
OUT OF STATE: Paternity was established in another state, "Out of state only".

2015 Population Estimate: 12,802,503

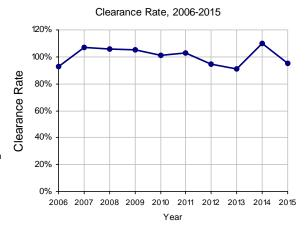
No. of Common Pleas Court Judgeships: 451

| 2015 Custody/Partial Custody/Visitation | No. of<br>Petitions   |        |
|-----------------------------------------|-----------------------|--------|
| Cases Pending 1/1/2015                  | 27,049 <sup>(R)</sup> |        |
| New Cases Filed in 2015                 | 45,776                |        |
| Cases Available for Processing          | 72,825                |        |
| Processed By:                           |                       |        |
| Judge                                   | 14,478                | 33.2%  |
| Non-Judicial Officer                    | 21,454                | 49.1%  |
| Other                                   | 7,732                 | 17.7%  |
| Cases Processed                         | 43,664                | 100.0% |
| Cases Pending 12/31/2015                | 29,161                |        |

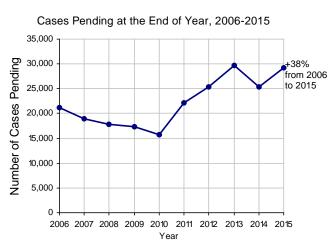
(R) - Revised



Last Modified: September 1, 2016



Note: Clearance Rate = Cases Processed / New Cases Filed



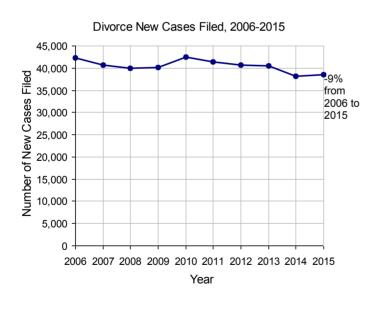
Page 7

2015 Population Estimate: 12,802,503

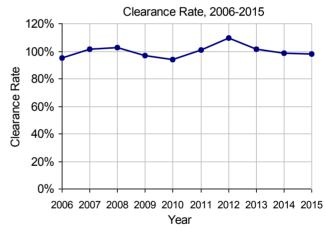
No. of Common Pleas Court Judgeships: 451

| 2015 Divorce                   | No. of<br>Petitions   |     |
|--------------------------------|-----------------------|-----|
| Cases Pending 1/1/2015         | 73,798 <sup>(R)</sup> |     |
| New Cases Filed in 2015        | 38,560                |     |
| Cases Available for Processing | 112,358               |     |
| Processed By:                  |                       |     |
| Contested Before a Judge       | 3,858 10.             | 2%  |
| Contested Before a Master      | 2,032 5.              | 4%  |
| Uncontested                    | 29,154 77.            | .0% |
| Other                          | 2,798 7.              | 4%  |
| Cases Processed                | 37,842 100.           | .0% |
| Cases Pending 12/31/2015       | 74,516                |     |

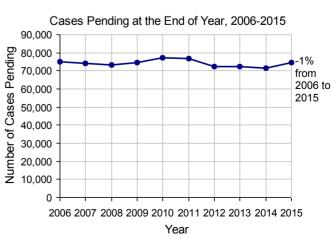
(R) - Revised



- State Total



Note: Clearance Rate = Cases Processed / New Cases Filed



2015 Population Estimate: 12,802,503

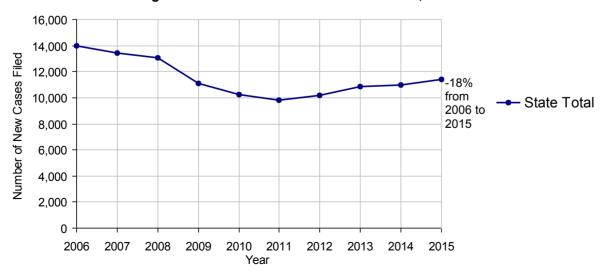
No. of Common Pleas Court Judgeships: 451

### 2015 Juvenile Dependency - Petitions Pending Adjudication

| CASE                                     | Abuse/<br>Neglect | Status<br>Offenses | Total  |
|------------------------------------------|-------------------|--------------------|--------|
| Cases Pending 1/1/2015                   | 1,333             | 78                 | 1,411  |
| New Petitions Filed in 2015              | 10,890            | 537                | 11,427 |
| Other                                    | 1,583             | 80                 | 1,663  |
| Total Petitions Available for Processing | 13,806            | 695                | 14,501 |
| Processed by:                            |                   |                    |        |
| Adjudicated Dependent                    |                   |                    |        |
| Judge                                    | 7,082             | 258                | 7,340  |
| Master                                   | 2,650             | 163                | 2,813  |
| Adjudicated NOT Dependent                |                   |                    |        |
| Judge                                    | 808               | 19                 | 827    |
| Master                                   | 380               | 26                 | 406    |
| Withdrawn/Dismissed/Inactive             | 859               | 56                 | 915    |
| Other                                    | 537               | 45                 | 582    |
| Total Petitions Processed                | 12,316            | 567                | 12,883 |
| Cases Pending 12/31/2015                 | 1,490             | 128                | 1,618  |

Data provided by CPCMS

#### Abuse/Neglect and Status Offenses New Cases Filed, 2006-2015



Note: Prior to 2011, dependency data were collected manually. Starting from 2011, dependency data were provided by CPCMS.

Last Modified: September 26, 2016 Page 9

2015 Population Estimate: 12,802,503

No. of Common Pleas Court Judgeships: 451

## 2015 Juvenile Dependency - Adjudicated Dependent Inventory

| Cases Pending 12/31/2015                        | 19,832            |        | 626                |          | 20,458 |        |
|-------------------------------------------------|-------------------|--------|--------------------|----------|--------|--------|
| Total Adjudicated Dependent Cases<br>Terminated | 8,429             | 100.0% | 386                | 100.0%   | 8,815  | 100.0% |
| Other**                                         | 365               | 4.3%   | 27                 | 7.0%     | 392    | 4.4%   |
| Other Permanency Outcomes*                      | 198               | 2.3%   | 9                  | 2.3%     | 207    | 2.3%   |
| Aged Out                                        | 1,139             | 13.5%  | 80                 | 20.7%    | 1,219  | 13.8%  |
| Placement with a Relative/Guardian              | 3,478             | 41.3%  | 189                | 49.0%    | 3,667  | 41.6%  |
| Adoption                                        | 1,702             | 20.2%  | 3                  | 0.8%     | 1,705  | 19.3%  |
| Family Reunification                            | 1,547             | 18.4%  | 78                 | 20.2%    | 1,625  | 18.4%  |
| Court Supervision Terminated:                   |                   |        |                    |          |        |        |
| <b>Total Adjudicated Dependent Cases</b>        | 28,261            |        | 1,012              |          | 29,273 |        |
| Other                                           | 240               |        | 12                 |          | 252    |        |
| New Adjudicated Dependent Cases                 | 9,732             |        | 421                |          | 10,153 |        |
| Cases Pending 1/1/2015                          | 18,289            |        | 579                |          | 18,868 |        |
| CASE<br>MANAGEMENT<br>SYSTEM                    | Abuse/<br>Neglect |        | Status<br>Offenses | <b>;</b> | Total  |        |

Data provided by CPCMS

Last Modified: September 26, 2016

<sup>\*</sup> Other Permanency Outcomes include: adjudicated delinquent, death due to natural causes, emancipation, permanent living arrangement, and parent has come forward.

<sup>\*\*</sup> Other includes cases where court supervision is terminated due to transfer out of jurisdiction, withdrawal and administrative closure.

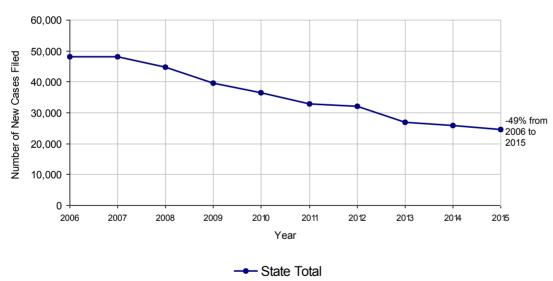
2015 Population Estimate: 12,802,503

No. of Common Pleas Court Judgeships: 451

| 2015 Juvenile Delinquency | No. of<br>Cases |
|---------------------------|-----------------|
| New Cases Filed in 2015   | 24,522          |

Note: In 2014, the counties transitioned delinquency case management to the statewide Common Pleas Case Management System (CPCMS). The project is ongoing therefore, only selected delinquency data are reported in 2015.

### Juvenile Delinquency New Cases Filed, 2006-2015



Page 11

Last Modified: September 1, 2016

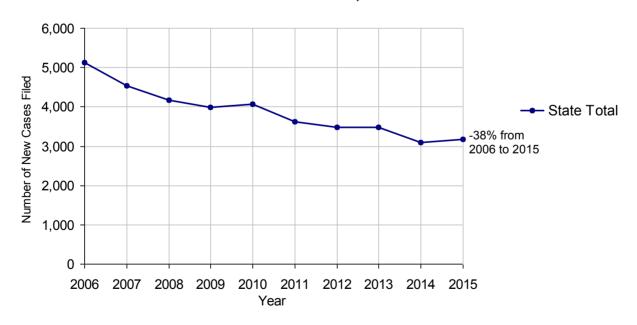
2015 Population Estimate: 12,802,503

No. of Common Pleas Court Judgeships: 451

| 2015 Accounts                           | No. of<br>Cases |        |
|-----------------------------------------|-----------------|--------|
| Cases Pending 1/1/2015                  | 1,210 (F        | 2)     |
| New Cases Filed in 2015                 | 3,172           |        |
| Cases Available for Processing          | 4,382           |        |
| Processed By:                           |                 |        |
| Contested before a Judge                | 340             | 11.0%  |
| Contested before a Non-Judicial Officer | 18              | 0.6%   |
| Uncontested                             | 2,608           | 84.0%  |
| Other                                   | 138             | 4.4%   |
| Cases Processed                         | 3,104           | 100.0% |
| Cases Pending 12/31/2015                | 1,278           |        |

(R) - Revised

#### Accounts New Cases Filed, 2006-2015



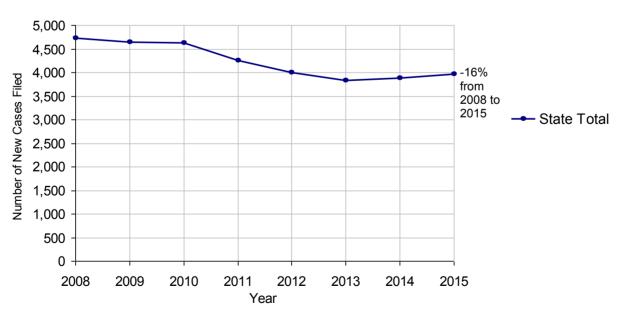
2015 Population Estimate: 12,802,503

No. of Common Pleas Court Judgeships: 451

| 2015 Adoptions                 |         | No. of<br>Cases     |        |
|--------------------------------|---------|---------------------|--------|
| Cases Pending 1/1/2015         |         | 1,036 <sup>(F</sup> | R)     |
| New Cases Filed in 2015        |         | 3,966               |        |
| Cases Available for Processing |         | 5,002               |        |
| Processed By:                  |         |                     |        |
| Contested before a Judge       | Granted | 43                  | 1.1%   |
|                                | Denied  | 4                   | 0.1%   |
| Uncontested                    | Granted | 3,762               | 95.8%  |
|                                | Denied  | 1                   | <0.1%  |
| Other                          |         | 115                 | 2.9%   |
| Cases Processed                |         | 3,925               | 100.0% |
| Cases Pending 12/31/2015       |         | 1,077               |        |

(R) - Revised

### Adoptions New Cases Filed, 2008-2015



Note: Prior to 2008, each petition was counted as one new case, regardless of the number of children listed on the petition. Starting in 2008, each child listed on a petition is counted as a separate case. Therefore, statistics since 2008 should not be compared to statistics prior to 2008.

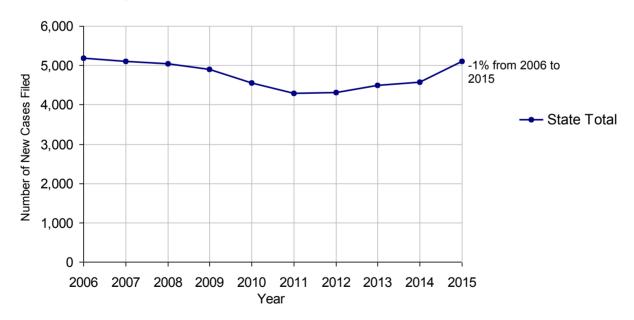
2015 Population Estimate: 12,802,503

No. of Common Pleas Court Judgeships: 451

| 2015 Relinquishments/Terminations | No. of<br>Cases |        |  |
|-----------------------------------|-----------------|--------|--|
| Cases Pending 1/1/2015            | 2,365 (R        | 2)     |  |
| New Cases Filed in 2015           | 5,109           |        |  |
| Cases Available for Processing    | 7,474           |        |  |
| Processed By:                     |                 |        |  |
| Contested before a Judge          | 1,292           | 26.5%  |  |
| Uncontested                       | 3,252           | 66.8%  |  |
| Other                             | 327             | 6.7%   |  |
| Cases Processed                   | 4,871           | 100.0% |  |
| Cases Pending 12/31/2015          | 2,603           |        |  |

(R) - Revised

### Relinquishments/Terminations New Cases Filed, 2006-2015



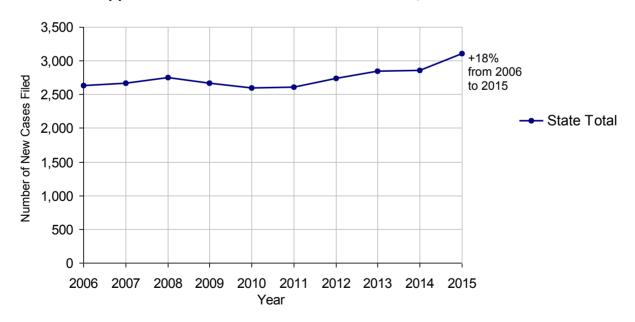
2015 Population Estimate: 12,802,503

No. of Common Pleas Court Judgeships: 451

| 2015 Appointment of Guardians  | No. of<br>Cases |        |  |
|--------------------------------|-----------------|--------|--|
| Cases Pending 1/1/2015         | 1,097 (R        | 2)     |  |
| New Cases Filed in 2015        | 3,112           |        |  |
| Cases Available for Processing | 4,209           |        |  |
| Processed By:                  |                 |        |  |
| Contested before a Judge       | 599             | 19.0%  |  |
| Uncontested                    | 2,155           | 68.4%  |  |
| Other                          | 395             | 12.5%  |  |
| Cases Processed                | 3,149           | 100.0% |  |
| Cases Pending 12/31/2015       | 1,060           |        |  |

(R) - Revised

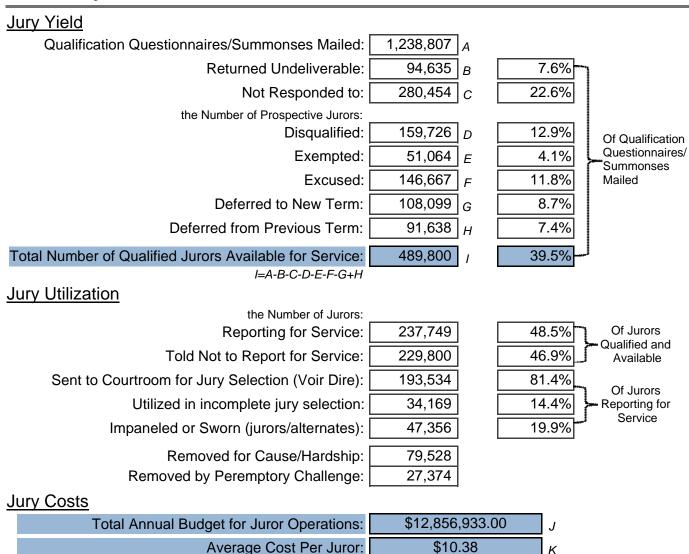
### Appointment of Guardians New Cases Filed, 2006-2015



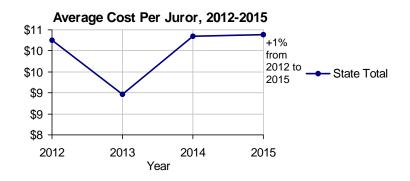
2015 Population Estimate: 12,802,503

No. of Common Pleas Court Judgeships: 451

### 2015 Jury Yield and Utilization



K=J/A



Last Modified: September 1, 2016 Page 16