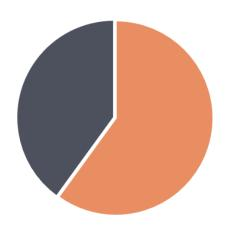
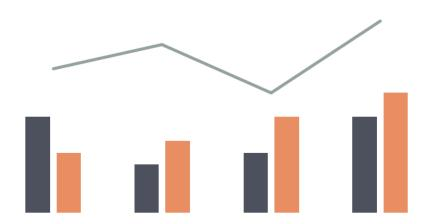
2023 Erie Court of Common Pleas Caseload Statistics for







We are pleased to provide you with a copy of the 2023 County Caseload Display pages. They can also be viewed on the AOPC webpage at www.pacourts.us in the *News & Statistics* section under *Research & Statistics*.

Should you have any questions or comments, please do not hesitate to contact me at 717.231.3300 .

Sincerely,

Sasanka Adikari, Ph.D.

Data Scientist

Department of Research and Statistics

Table of Contents

CPCMS Criminal	Page 1
CPCMS Criminal - New Cases by Case Type	Page 2
Civil	Page 3
Civil - Docketed Cases Listed by Case Type	Page 4
Protection From Abuse	Page 5
Spousal & Child Support and Paternity	Page 6
Custody/Partial Custody/Visitation	Page 7
Divorce	Page 8
Juvenile Dependency - Active Dependent Inventory	Page 9
Juvenile Dependency - Adjudicated Dependent Inventory	Page 10
Juvenile Delinquency - Cases Pending Disposition	Page 11
Juvenile Delinquency - New Cases by Case Type	Page 12
Juvenile Delinquency - Formal Dispositions	Page 13
Juvenile Delinquency - Informal Dispositions	Page 14
Accounts	Page 15
Adoptions	Page 16
Relinquishments/Terminations	Page 17
Appointment of Guardians	Page 18
Jury Yield and Utilization	Page 19
Problem Solving Courts	Pages 20-2

2023 Population estimate: 267,571

Class of County: 3rd

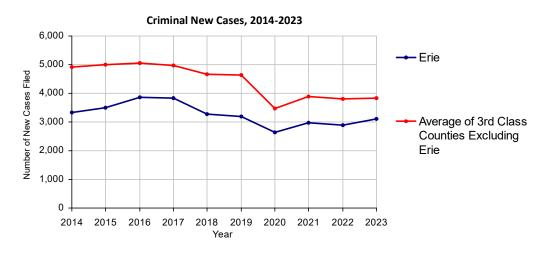
No. of Common Pleas Court Judgeships: 9

2023 Criminal	No. of Cases	
Cases Pending 1/1/2023	1,731	
New Cases Filed in 2023	3,102	
Reopened Cases	211	
Cases Available for Processing	5,044	
Processed by:		
Withdrawn/Dismissed	103	3.4%
Diversionary Disposition*	578	19.2%
Guilty Plea	2,040	67.6%
Non-Jury Trial	21	0.7%
Jury Trial	50	1.7%
Inactive	187	6.2%
Other	38	1.3%
Total Cases Processed	3,017	100.0%
Cases Pending 12/31/2023	2,027	
Cases Awaiting Sentencing	82	
D. C.		



Age of Pendas of 12/	•	es
0-60 Days	479	23.6%
61-120 Days	413	20.4%
121-180 Days	306	15.1%
181-240 Days	238	11.7%
241-300 Days	180	8.9%
301-360 Days	109	5.4%
Over 360 Days	302	14.9%
Total	2,027	100.0%

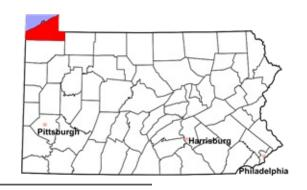
^{*} Includes other diversionary programs such as Veterans Court.



Data provided by CPCMS

2023 Population: 267,571 Class of County: 3rd

No. of Common Pleas Judgeships: 9

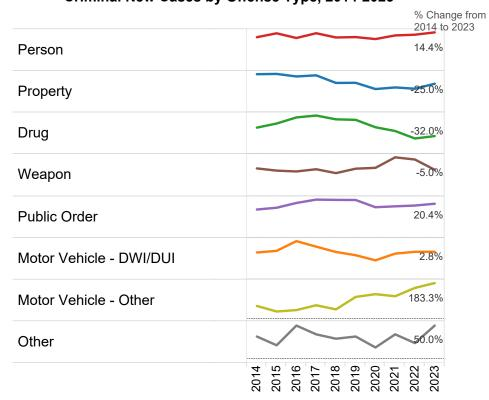


2023 Criminal - New Cases by Offense Type

Case Type	Felony	Misdemeanor	Summary	Total	
Person	404	176	0	580	18.7%
Property	506	309	0	815	26.3%
Drug	118	156	0	274	8.8%
Weapon	84	12	0	96	3.1%
Public Order	101	165	0	266	8.6%
Motor Vehicle - DWI/DUI	34	971	0	1,005	32.4%
Motor Vehicle - Other	5	45	1	51	1.6%
Other	15	0	0	15	0.5%
Total	1,267	1,834	1	3,102	100.0%
	40.8%	59.1%	0.0%	100.0%	

Data provided by CPCMS

Criminal New Cases by Offense Type, 2014-2023



Last Modified: August 16, 2024

2023 Population estimate: 267,571

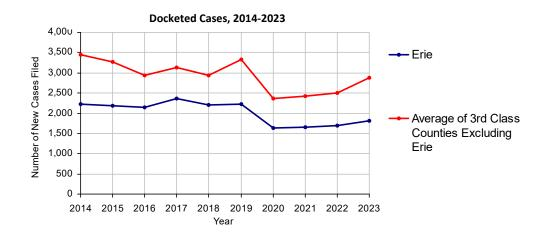
Class of County: 3rd

No. of Common Pleas Court Judgeships: 9



2023 Civil	Civil Action	Other	Total			
Cases Pending 1/1/2023	1,709	1,746	3,455 (R)			
Docketed Cases	1,152	667	1,819			
Arbitration Appeals	4	2	6 =			
Transferred In	0	0	0	Age of Pendi	•	es
Returned to Active	27	605	632	as of 12/3		
Cases Available for Processing	2,892	3,020	5,912 =	(Civil Actio	n Only)	
_	_,~~_	0,0=0	0,0 1=	0-6 months	526	33.9%
Processed By:				7-12 months	200	12.9%
Default Judgments	384	191	575	13-18 months	210	13.5%
Cases Decided by Arbitration Boar	d 30	2	32	19-24 months	150	9.7%
Dispositive Motions	45	339	384	25-30 months	115	7.4%
Settlements	576	254	830	31-36 months	67	4.3%
Moved to Inactive Status	6	10	16	37-42 months	56	3.6%
Transferred/Withdrawn	30	5	35	43-48 months	53	3.4%
Dismissed/Discontinued	11	5	16	49-54 months	50	3.2%
Administrative Purge	247	850	1,097	55-60 months	23	1.5%
Other	4	42	46	61-66 months	17	1.1%
Jury Trial	6	0	6	67-72 months	21	1.4%
Non-Jury Trial	0	2	2	Over 72 months	65	4.2%
Total Cases Processed	1,339	1,700	3,039	Total	1,553	100.0%
Cases Pending 12/31/2023	1,553	1,320	2,873			

(R) - Revised



2023 Population estimate: 267,571

Class of County: 3rd

No. of Common Pleas Court Judgeships: 9



2023 Civil - Docketed Cases Listed by Case Type

TORT	242	13.3%	REAL F	PROPERT	Υ	488	26.8%
(does not include mass tort)			Ejectme	nt*		49	
Intentional	13		Eminent	Domain/C	ondemnation*	9	
Malicious Prosecution	2		Ground	Rent		4	
Motor Vehicle	128		_	d <mark>/Tenant D</mark>	ispute	79	
Nuisance	1			e Foreclos	•		
Premise Liability	47			Residential		277	
Product Liability	1			Commercia		6	
Slander/Libel/Defamation	2			of Real P		8	
Other	48		Quiet Ti			31	
MASS TORT	1	0.1%	Other*			25	
Asbestos	1		CIVII A	PPEALS		157	8.6%
Tobacco	0			ministrative	Agencies		
Toxic Tort - DES	0			f Assessm	_	21	
Toxic Tort - Implant	0		Board o	f Elections	*	10	
Toxic Waste	0		Dept. of	Transport	ation*	99	
Other	0		Zoning I	-		3	
PROFESSIONAL LIABILITY	20	4.60/	Statutor	y Appeal -	Other*	24	
Dental	29	1.6%	Other*			0	
Legal	1		MISCE	LLANEOU	JS	105	5.8%
Medical Malpractice	20		Commo			103	J.U /0
Other	7			itutory Arbi	tration*	0	
	•			tory Judgm		10	
CONTRACT	797	43.8%	Mandan		ionic .	2	
(does not include judgments)				mestic Rela	ations	_	
Buyer Plaintiff	13			estraining (29	
Debt Collection: Credit Card	450		Quo Wa	•	3140 1	0	
Debt Collection: Other	256		Replevir			22	
Employment Dispute:Discrimination	4		Other*	•		42	
Employment Dispute: Other	11		Other			72	
Other	63		ΤΟΤΔΙ	DOCKETE	D CASES:	1,819	100.0%
Of the Docketed Cases:			IVIAL		. JACEO.	1,515	100.070
Pro Se Filings: 176 9.7%	Class	Action Suits:	6	0.3%	MDJ Appeals:	14	1 7.8%

*Civil Other

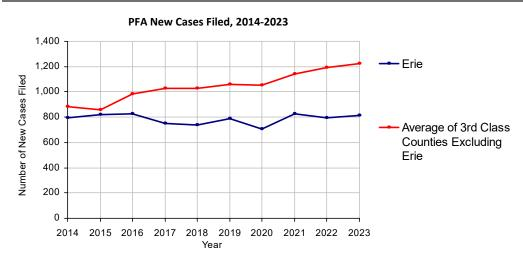
2023 Population estimate: 267,571

Class of County: 3rd

No. of Common Pleas Court Judgeships: 9



2023 Protection From Abuse	No. of Petitions	,
Cases Pending 1/1/2023	127	
New Cases Filed in 2023	816	
Of these, Petitions Requesting Temporary Orders: 782 (95.8%) Temporary Orders DENIED: 231 (29.5%), Temporary Orders GRANTED: 551 (70.5%)		
Cases Available for Processing	943	
Processed By:		
Temporary Order DENIED After Ex Parte Hearing and No Evidentiary Hearing Scheduled	231	29.5%
Temporary Order DISMISSED After Evidentiary Hearing and No Final Order Entered	0	
Final Order DENIED After Evidentiary Hearing Before a Judge or a Judicial Officer	64	8.2%
Final Order GRANTED After Evidentiary Hearing Before a Judge or a Judicial Officer	134	17.1%
Plaintiff Did Not Appear For Evidentiary Hearing	100	12.8%
Final Order by STIPULATION OR AGREEMENT Between the Parties	206	26.3%
Petition WITHDRAWN by Plaintiff	49	6.3%
TRANSFERRED to Another Jurisdiction	0	
Other	0	
Cases Processed	784	100.0%
Cases Pending 12/31/2023	159	



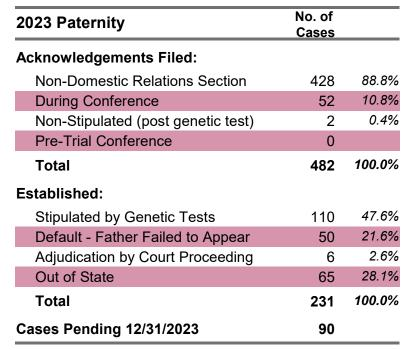
2023 Population estimate: 267,571

Class of County: 3rd

No. of Common Pleas Court Judgeships: 9



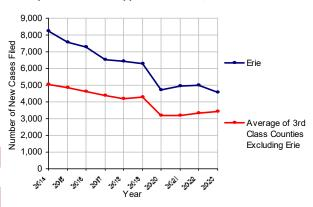
2023 Spousal & Child Support	No. of Petitions	5
Cases Pending 1/1/2023	776	
New Cases Filed in 2023	4,564	
Dockets Transferred In (+)	25	
Dockets Transferred Out (-)	31	
Cases Available for Processing	5,334	
Processed By:		
Judge	248	5.5%
Intake Officer	4,288	94.5%
Hearing Officer	0	
Other	0	
Cases Processed	4,536	100.0%
Cases Pending 12/31/2023	798	



Data provided by PACSES

Data provided by PACSES

Spousal & Child Support New Cases, 2014-2023



DEFINITIONS:

ACKNOWLEDGEMENTS FILED:

NON-DOMESTIC RELATIONS SECTION: The voluntary Acknowledgement of Paternity by the alleged father. DURING CONFERENCE: The alleged father signed the Acknowledgement of Paternity-Waiver of Trial (PE-010) at the initial child support conference.

NON-STIPULATED (POST GENETIC TEST): The alleged father signed the Acknowledgement of Paternity-Waiver of Trial after genetic tests were conducted and resulted in the alleged father being determined to be the biological father. PRE-TRIAL CONFERENCE: The alleged father signed the Acknowledgement of Paternity-Waiver of Trial at the pre-trial conference.

ESTABLISHED:

STIPULATED BY GENETIC TESTS: The alleged father requested genetic tests and signed a stipulation that if the test results had a 99% or higher probability of paternity then the alleged father would be stipulated as the biological father of the child

DEFAULT - FATHER FAILED TO APPEAR: The alleged father failed to appear after being served for either a support conference, hearing, or genetic test and a default paternity order was entered by the court.

ADJUDICATION BY COURT PROCEEDING: The alleged father was determined to be the biological father of the child through a court proceeding.

OUT OF STATE: Paternity was established in another state, "Out of state only".

2023 Population Estimate: 267,571

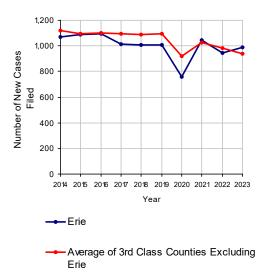
Class of County: 3rd

No. of Common Pleas Court Judgeships: 9

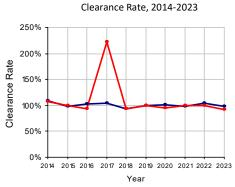


2023 Custody/Partial Custody/Visitation	No. of Petitions	
Cases Pending 1/1/2023	104	
New Cases Filed in 2023	991	
Cases Available for Processing	1,095	
Processed By:		
Judge	247	25.5%
Non-Judicial Officer	526	54.2%
Administrative Review/Purge	0	
Other	197	20.3%
Cases Processed	970	100.0%
Cases Pending 12/31/2023	125	

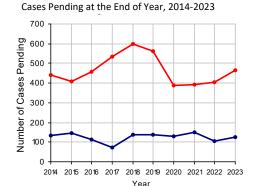
Custody/Partial Custody/Visitation New Cases Filed, 2014-2023



Last Modified: October 18, 2024



Note: Clearance Rate = Cases Processed / New Cases Filed



Page 7

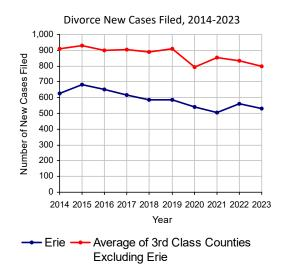
2023 Population estimate: 267,571

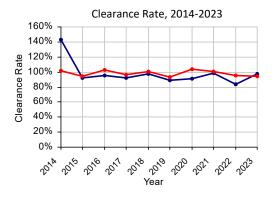
Class of County: 3rd

No. of Common Pleas Court Judgeships: 9

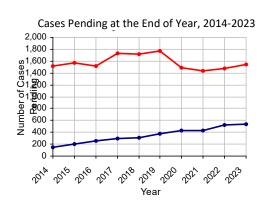


2023 Divorce	No. of Petitions	
Cases Pending 1/1/2023	529	
New Cases Filed in 2023	528	
Cases Available for Processing	1,057	
Processed By:		
Contested Before a Judge	9	1.7%
Contested Before a Non-Judicial Officer	53	10.3%
Uncontested	446	86.3%
Administrative Review/Purge	0	
Other	9	1.7%
Cases Processed	517	100.0%
Cases Pending 12/31/2023	540	





Note: Clearance Rate = Cases Processed / New Cases Filed



2023 Population estimate: 267,571

Class of County: 3rd

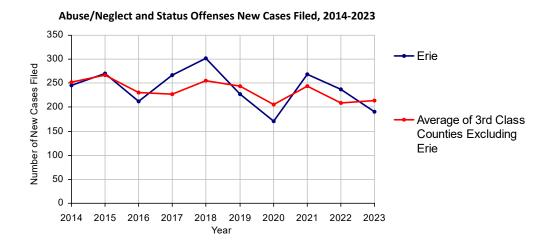
No. of Common Pleas Court Judgeships: 9



2023 Juvenile Dependency - Petitions Pending Adjudication

	Abuse/ Neglect	Status Offenses	Total
Cases Pending 1/1/2023	14	1	15
New Petitions Filed in 2023	176	15	191
Other	32	0	32
Total Petitions Available for Processing	222	16	238
Processed by:			
Adjudicated Dependent			
Judge	31	3	34
Juvenile Court Hearing Officer	177	9	186
Adjudicated NOT Dependent			
Judge	0	0	0
Juvenile Court Hearing Officer	3	0	3
Withdrawn/Dismissed/Inactive	3	2	5
Other	6	1	7
Total Petitions Processed	220	15	235
Cases Pending 12/31/2023	2	1	3

Data provided by CPCMS

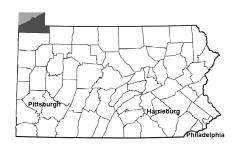


Last Modified: August 16, 2024 Page 9

2023 Population estimate: 267,571

Class of County: 3rd

No. of Common Pleas Court Judgeships: 9



2023 Juvenile Dependency - Adjudicated Dependent Inventory

	Abuse/ Neglect		Status Offenses		Total	
Cases Pending 1/1/2023	396		28		424	
New Adjudicated Dependent Cases	208		12		220	
Other	1		0		1	
Total Adjudicated Dependent Cases	605		40		645	
Court Supervision Terminated:						
Family Reunification	101	36.7%	4	30.8%	105	36.5%
Adoption	100	36.4%	0		100	34.7%
Placement with a Relative/Guardian	54	19.6%	4	30.8%	58	20.1%
Aged Out	20	7.3%	5	38.5%	25	8.7%
Other Permanency Outcomes*	0		0		0	
Other**	0		0		0	
Total Adjudicated Dependent Cases Terminated	275	100.0%	13	100.0%	288	100.0%
Cases Pending 12/31/2023	330		27		357	

Data provided by CPCMS

Page 10

^{*} Other Permanency Outcomes include: adjudicated delinquent, death due to natural causes, emancipation, permanent living arrangement, and parent has come forward.

^{**} Other includes cases where court supervision is terminated due to transfer out of jurisdiction, withdrawal and administrative closure.

2023 Population estimate: 267,571

Class of County: 3rd

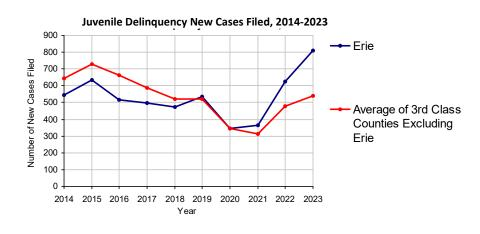
No. of Common Pleas Court Judgeships: 9



2023 Juvenile Delinquency - Cases Pending Disposition

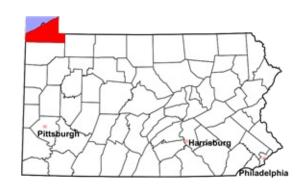
Begin Pending	269
New Cases	808
Consent Decree Revoked	10
Informal Adjustment Program Revoked	0
Alternative Program Revoked	0
Warrant Returned	2
Other	36
Total Cases Available for Disposition	1,125
Warrant Issued	6
Disposed by:	
Adjudicated Delinquent by a Judge	279
Adjudicated Delinquent by a Juvenile	
Court Hearing Officer	0
Consent Decree Entered	92
Informal Adjustment Program Entered	187
Warned and Counseled (Pre-Petition)	54
Dismissed/Withdrawn/Transferred	68
Transferred to Criminal Court	6
Other	78
Total Cases Disposed	764
End Pending	355
D. C. Constitution ODOMO	

Data provided by CPCMS



2023 Population: 267,571 Class of County: 3rd

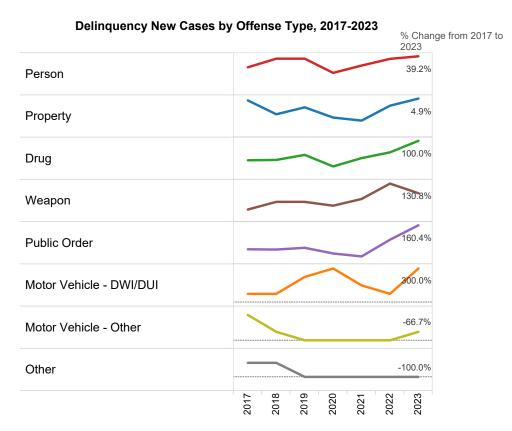
No. of Common Pleas Judgeships: 9



2023 Delinquency - New Cases by Offense Type

Case Type	Felony	Misdemeanor	Summary	Total	
Person	35	146	0	181	22.4%
Property	59	132	0	191	23.6%
Drug	4	104	0	108	13.4%
Weapon	11	19	0	30	3.7%
Public Order	0	284	5	289	35.8%
Motor Vehicle - DWI/DUI	0	8	0	8	1.0%
Motor Vehicle - Other	0	1	0	1	0.1%
Other	0	0	0	0	0.0%
Total	109	694	5	808	100.0%
	13.5%	85.9%	0.6%	100.0%	

Data provided by CPCMS



Last Modified: August 16, 2024

Page 12

2023 Population estimate: 267,571

Class of County: 3rd

No. of Common Pleas Court Judgeships: 9



2023 Juvenile Delinquency - Formal Dispositions

Begin Pending	312
Adjudicated Delinquent by a Judge	279
Adjudicated Delinquent by a Juvenile	•
Court Hearing Officer	0
Warrant Returned	6
Other	1
Total Adjudicated Delinquent Cases	598
Warrant Issued	5
Court Supervision Terminated:	
Conditions Satisfied	248
Compelling Reasons	3
Reached Age 21	0
Transferred to Another Juvenile Court	0
Other	3
Total Adjudicated Delinquent Cases	
Terminated	254
End Pending	339
(D) D i I	

(R) - Revised

Data provided by CPCMS

2023 Population estimate: 267,571

Class of County: 3rd

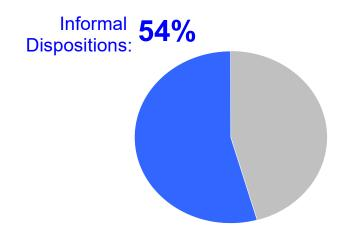
No. of Common Pleas Court Judgeships: 9



2023 Juvenile Delinquency - Informal Dispositions

2020 Gavorino Bonniquorioy	
Pending Consent Decrees	76
Pending Informal Adjustments	86
New Consent Decrees	92
New Informal Adjustments	187
Warrant Returned	1
Other	1
Cases Informally Disposed	443
Warrant Issued	1
Terminated by:	
Consent Decree Completed	87
Informal Adjustment Completed	164
Consent Decree Revoked	10
Informal Adjustment Program Revoked	0
Other	24
Total Informally Disposed Cases Terminated	285
End Pending	157
(D) Davised	

(R) - Revised Data provided by CPCMS

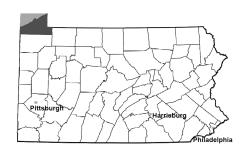


Delinquency Cases are disposed either formally, at a proceeding held before a judge or hearing officer, or informally without a proceeding. Informal dispositions include informal adjustments supervised by a juvenile probation officer; consent decrees agreed upon with the District Attorney after a petition is filed; or other prepetition process by the juvenile probation department.

2023 Population estimate: 267,571

Class of County: 3rd

No. of Common Pleas Court Judgeships: 9



2023 Ac	counts	No. of Cases	
Cases Pen	ding 1/1/2023	8	
New Cases	Filed in 2023	25	
Cases Ava	ilable for Processing	33	
Processed	Ву:		
	Contested before a Judge	2	8.7%
	Contested before a Non-Judicial Officer	2	8.7%
	Uncontested	19	82.6%
	Other	0	
Cases Pro	cessed	23	100.0%
Cases Pen	ding 12/31/2023	10	

Accounts New Cases Filed, 2014-2023 80 **→** Erie 70 Number of New Cases Filed 60 50 Average of 3rd Class Counties Excluding 40 Erie 30 20 10 0 2014 2015 2016 2017 2018 2019 2020 2021 2022 2023 Year

2023 Population estimate: 267,571

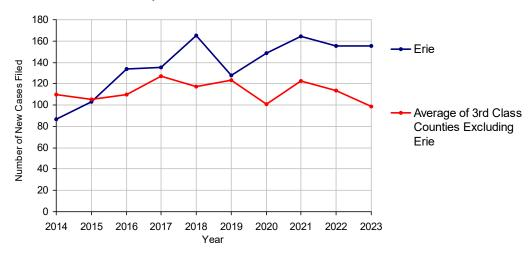
Class of County: 3rd

No. of Common Pleas Court Judgeships: 9



2023 Adoptions		No. of Cases	
Cases Pending 1/1/2023		48	
New Cases Filed in 2023		155	
Cases Available for Processing		203	
Processed By:			
Contested before a Judge	Granted	0	
	Denied	0	
Uncontested	Granted	158	100.0%
	Denied	0	
Other		0	
Cases Processed		158	100.0%
Cases Pending 12/31/2023		45	

Adoptions New Cases Filed, 2014-2023



2023 Population estimate: 267,571

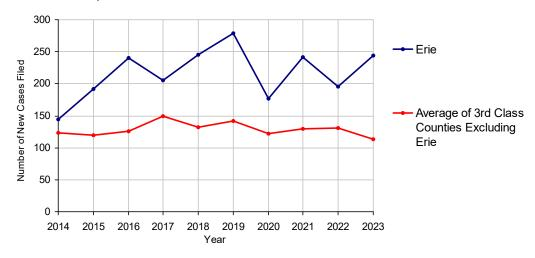
Class of County: 3rd

No. of Common Pleas Court Judgeships: 9



2023 Relinquishments/Terminations	No. of Cases	
Cases Pending 1/1/2023	417	
New Cases Filed in 2023	244	
Cases Available for Processing	661	
Processed By:		
Contested before a Judge	25	15.1%
Uncontested	139	83.7%
Other	2	1.2%
Cases Processed	166	100.0%
Cases Pending 12/31/2023	495	

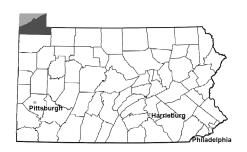
Relinquishments/Terminations New Cases Filed, 2014-2023



2023 Population estimate: 267,571

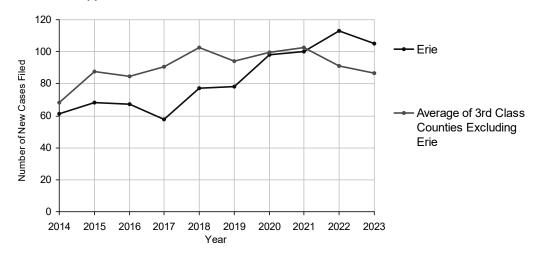
Class of County: 3rd

No. of Common Pleas Court Judgeships: 9



2023 Ap	pointment of Guardians	No. of Cases	
Cases Pend	ing 1/1/2023	16	
New Cases	Filed in 2023	105	
Cases Avail	able for Processing	121	
Processed E	Ву:		
	Contested before a Judge	3	3.1%
	Uncontested	79	80.6%
	Other	16	16.3%
Cases Proc	essed	98	100.0%
Cases Pend	ling 12/31/2023	23	

Appointment of Guardians New Cases Filed, 2014-2023



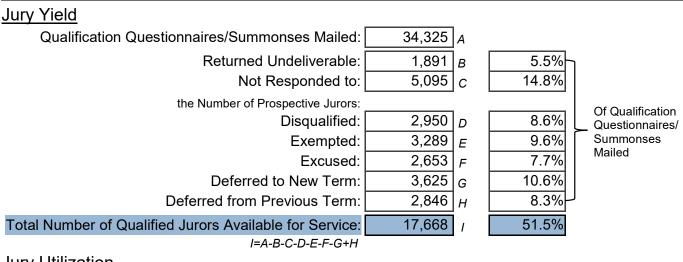
2023 Population estimate: 267,571

Class of County: 3rd

No. of Common Pleas Court Judgeships: 9



2023 Jury Yield and Utilization



Jury Utilization

Reporting for Service: 4,721
Told Not to Report for Service: 7,904
Sent to Courtroom for Jury Selection (Voir Dire): 2,802
Impaneled or Sworn (jurors/alternates): 665
Removed for Cause/Hardship: 711
Removed by Peremptory Challenge: 601

Number of Jury Trials Started: 48

the Number of Jurors:

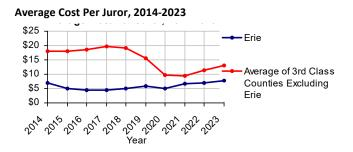
Pool Days: 60
Zero Panel Days 19

26.7%	
44.7%	and Available
59.4%	Of Jurors Reporting
14.1%	for Service

31.7% (Of Pool Days)

Jury Costs

Total Annual Budget for Juror Operations:	\$266,788.00	J
Average Cost Per Juror:	\$7.77	κ
K=J/A		•

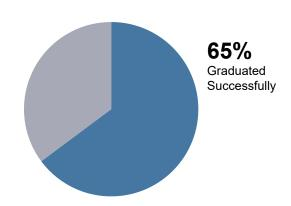


Last Modified: October 18, 2024 Page 19

2023 Problem Solving Courts

54 Discharges

Of All Court Participants Discharged:



53 Admissions

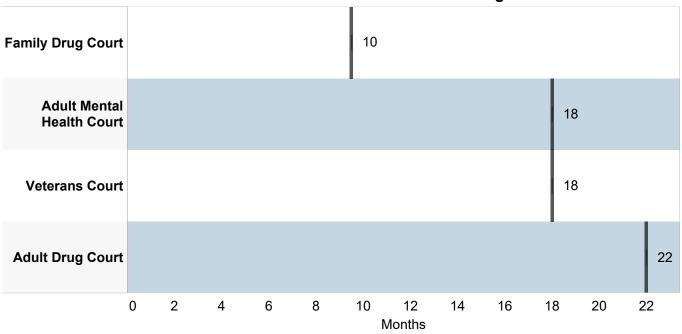
Adult Drug Court	10
Adult Mental Health Court	20
Veterans Court	7
Family Drug Court	16

Discharge Reason

	Successfully Completed	Unsuccessful/New Offense	Unsuccessful /Non-Compliant	Voluntarily Withdrew	Unsuccessful /Absconded	Other	Total Discharges
Adult Drug Court	16 (72.7%)		4 (18.2%)		2 (9.1%)		22 (100.0%)
Adult Mental Health Court	7 (53.8%)	1 <i>(7.7%)</i>	4 (30.8%)	1 (7.7%)			13 <i>(100.0%)</i>
Veterans Court	5 (71.4%)		1 <i>(14.3%)</i>			1 <i>(14</i> .3%)	7 (100.0%)
Family Drug Court	7 (58.3%)		3 (25.0%)	2 (16.7%)			12 <i>(100.0%)</i>

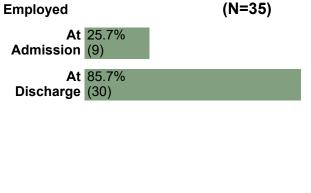
2023 Problem Solving Courts



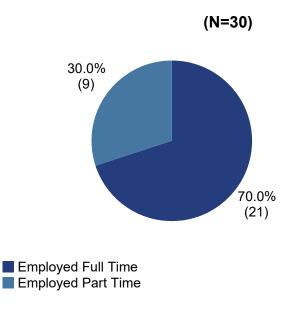


Among successful graduates, there was a 233% increase in employment.

70% of the employed successful graduates were employed full time:



17% (9) of all participants have improved in **education level** at discharge.



Last Modified: October 23, 2024

DEPARTMENT OF RESEARCH & STATISTICS

KIM NIEVES, PH.D.
DIRECTOR

ANDREW GINDER, MPA
ASSISTANT DIRECTOR

YAN LIU, M.S.
SENIOR STATISTICAL ANALYST

SASANKA ADIKARI, PH.D DATA SCIENTIST

AMANDA PEREIRA RESEARCH ASSISTANT