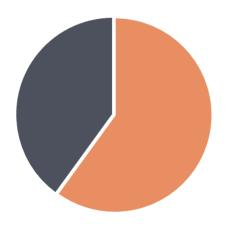
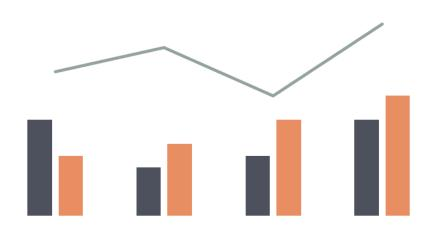
2023 Chester Court of Common Pleas Caseload Statistics for

Caseload Statistics for







We are pleased to provide you with a copy of the 2023 County Caseload Display pages. They can also be viewed on the AOPC webpage at www.pacourts.us in the *News & Statistics* section under *Research & Statistics*.

Should you have any questions or comments, please do not hesitate to contact me at 717.231.3300 .

Sincerely,

Sasanka Adikari, Ph.D.

Data Scientist

Department of Research and Statistics

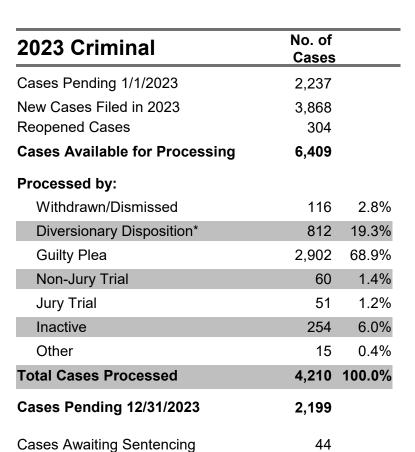
Table of Contents

CPCMS Criminal	Page 1
CPCMS Criminal - New Cases by Case Type	Page 2
Civil	Page 3
Civil - Docketed Cases Listed by Case Type	Page 4
Protection From Abuse	Page 5
Spousal & Child Support and Paternity	Page 6
Custody/Partial Custody/Visitation	Page 7
Divorce	Page 8
Juvenile Dependency - Active Dependent Inventory	Page 9
Juvenile Dependency - Adjudicated Dependent Inventory	Page 10
Juvenile Delinquency - Cases Pending Disposition	Page 11
Juvenile Delinquency - New Cases by Case Type	Page 12
Juvenile Delinquency - Formal Dispositions	Page 13
Juvenile Delinquency - Informal Dispositions	Page 14
Accounts	Page 15
Adoptions	Page 16
Relinquishments/Terminations	Page 17
Appointment of Guardians	Page 18
Jury Yield and Utilization	Page 19
Problem Solving Courts	Pages 20-2

2023 Population estimate: 549,784

Class of County: 3rd

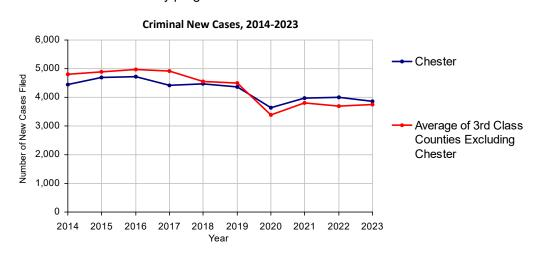
No. of Common Pleas Court Judgeships: 15





Age of Pen as of 12/	•	es
0-60 Days	557	25.3%
61-120 Days	507	23.1%
121-180 Days	324	14.7%
181-240 Days	201	9.1%
241-300 Days	216	9.8%
301-360 Days	112	5.1%
Over 360 Days	282	12.8%
Total	2,199	100.0%

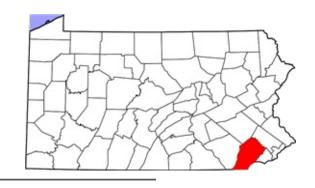
^{*} Includes other diversionary programs such as Veterans Court.



Data provided by CPCMS

2023 Population: 549,784 Class of County: 3rd

No. of Common Pleas Judgeships: 15

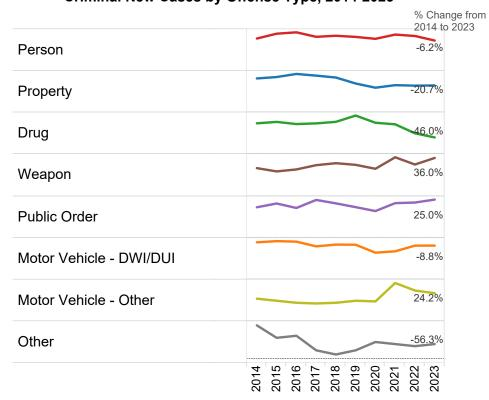


2023 Criminal - New Cases by Offense Type

Case Type	Felony	Misdemeanor	Summary	Total	
Person	360	258	1	619	16.0%
Property	538	263	2	803	20.8%
Drug	100	219	2	321	8.3%
Weapon	88	29	0	117	3.0%
Public Order	138	186	1	325	8.4%
Motor Vehicle - DWI/DUI	54	1,581	0	1,635	42.3%
Motor Vehicle - Other	5	35	1	41	1.1%
Other	7	0	0	7	0.2%
Total	1,290	2,571	7	3,868	100.0%
	33.4%	66.5%	0.2%	100.0%	

Data provided by CPCMS

Criminal New Cases by Offense Type, 2014-2023



Last Modified: August 16, 2024

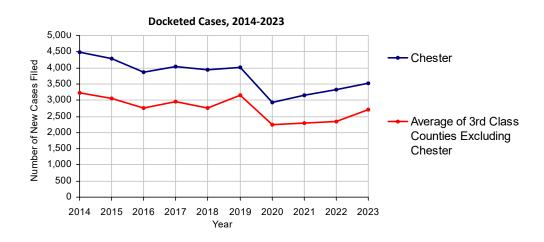
2023 Population estimate: 549,784

Class of County: 3rd

No. of Common Pleas Court Judgeships: 15



2023 Civil	Civil Action	Other	Total			
Cases Pending 1/1/2023	1,604	2,460	4,064			
Docketed Cases	2,433	1,089	3,522			
Arbitration Appeals	32	11	43	A (D !		
Transferred In	40	1	41	Age of Pendi	•	es
Returned to Active	41	67	108	as of 12/3		
Cases Available for Processing	4,150	3,628	7,778	(Civil Actio	n Only)	
_	,	,-	, -	0-6 months	971	56.9%
Processed By:				7-12 months	308	18.0%
Default Judgments	597	390	987	13-18 months	167	9.8%
Cases Decided by Arbitration Boar	d 156	89	245	19-24 months	88	5.2%
Dispositive Motions	495	318	813	25-30 months	41	2.4%
Settlements	657	275	932	31-36 months	30	1.8%
Moved to Inactive Status	43	11	54	37-42 months	20	1.2%
Transferred/Withdrawn	88	70	158	43-48 months	14	0.8%
Dismissed/Discontinued	0	0	0	49-54 months	15	0.9%
Administrative Purge	294	0	294	55-60 months	6	0.4%
Other	80	2	82	61-66 months	6	0.4%
Jury Trial	20	4	24	67-72 months	4	0.2%
Non-Jury Trial	13	7	20	Over 72 months	37	2.2%
Total Cases Processed	2,443	1,166	3,609	Total	1,707	100.0%
Cases Pending 12/31/2023	1,707	2,462	4,169			



2023 Population estimate: 549,784

Class of County: 3rd

No. of Common Pleas Court Judgeships: 15



2023 Civil - Docketed Cases Listed by Case Type

TORT	718	20.4%	REAL I	PROPERT	Υ	576	16.4%
(does not include mass tort)			Ejectme	ent*		75	
Intentional	99		Eminen ^a	t Domain/C	ondemnation*	12	
Malicious Prosecution	1		Ground	Rent		1	
Motor Vehicle	364		_	d/Tenant D	ispute	21	
Nuisance	0			ge Foreclos	<u> </u>		
Premise Liability	96			Residential		388	
Product Liability	3			Commercia		11	
Slander/Libel/Defamation	6			of Real Pi		23	
Other	149		Quiet Ti		oporty	14	
MASS TORT	1	<0.1%	Other*			31	
Asbestos	0		CIVIL A	APPEALS		344	9.8%
Tobacco	0		- Ad	ministrative	Agencies		
Toxic Tort - DES	0		Board o	f Assessm	ent*	121	
Toxic Tort - Implant	0		Board o	f Elections	*	15	
Toxic Waste	1		Dept. of	Transport	ation*	153	
Other	0		Zoning I	-		29	
PROFESSIONAL LIABILITY		0.00/	Statutor	y Appeal -	Other*	5	
Dental	29	0.8%	Other*			21	
Legal	3		MISCE	LLANEOU	JS	191	5.4%
Medical Malpractice	20		Commo	n Law/		101	01170
Other	6			atutory Arbi	tration*	6	
				<mark>tory Judgm</mark>		11	
CONTRACT	1,663	47.2%	Mandan			1	
(does not include judgments)	04.4		Non-Do	mestic Rela	ations		
Buyer Plaintiff	214		R	estraining (Order*	4	
Debt Collection: Credit Card	619 500		Quo Wa	•		0	
Debt Collection: Other	592		Replevii			24	
Employment Dispute:Discrimination	3		Other*			145	
Employment Dispute: Other	15						
Other	220		TOTAL	DOCKETE	D CASES:	3,522	100.0%
Of the Docketed Cases:				· · · ·	- -	-,	
Pro Se Filings: 331 9.4%	Class	Action Suits:	29	0.8%	MDJ Appeals:	22	1 6.3%

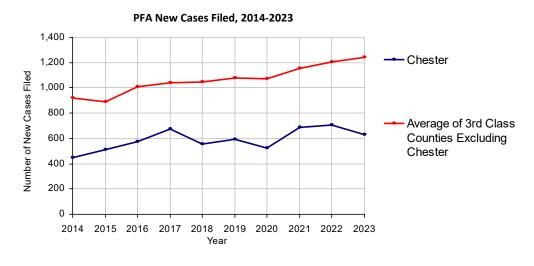
2023 Population estimate: 549,784

Class of County: 3rd

No. of Common Pleas Court Judgeships: 15



2023 Protection From Abuse	No. of Petitions	,
Cases Pending 1/1/2023	629	
New Cases Filed in 2023	632	
Of these, Petitions Requesting Temporary Orders: 632 (100.0%) Temporary Orders DENIED: 37 (5.9%), Temporary Orders GRANTED: 595 (94.1%)		
Cases Available for Processing	1,261	
Processed By:		
Temporary Order DENIED After Ex Parte Hearing and No Evidentiary Hearing Scheduled	24	4.1%
Temporary Order DISMISSED After Evidentiary Hearing and No Final Order Entered	244	41.4%
Final Order DENIED After Evidentiary Hearing Before a Judge or a Judicial Officer	84	14.2%
Final Order GRANTED After Evidentiary Hearing Before a Judge or a Judicial Officer	101	17.1%
Plaintiff Did Not Appear For Evidentiary Hearing	15	2.5%
Final Order by STIPULATION OR AGREEMENT Between the Parties	112	19.0%
Petition WITHDRAWN by Plaintiff	10	1.7%
TRANSFERRED to Another Jurisdiction	0	
Other	0	
Cases Processed	590	100.0%
Cases Pending 12/31/2023	671	



2023 Population estimate: 549,784

Class of County: 3rd

No. of Common Pleas Court Judgeships: 15



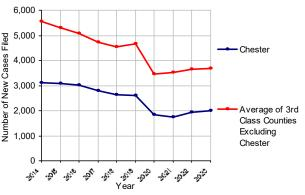
2023 Spousal & Child Support	No. of Petitions	;
Cases Pending 1/1/2023	754	
New Cases Filed in 2023	2,000	
Dockets Transferred In (+)	40	
Dockets Transferred Out (-)	74	
Cases Available for Processing	2,720	
Processed By:		
Judge	72	3.7%
Intake Officer	1,749	90.6%
Hearing Officer	110	5.7%
Other	0	
Cases Processed	1,931	100.0%
Cases Pending 12/31/2023	789	

Data provided by PACSES

2023 Paternity	No. of Cases	
Acknowledgements Filed:		
Non-Domestic Relations Section	313	79.0%
During Conference	47	11.9%
Non-Stipulated (post genetic test)	4	1.0%
Pre-Trial Conference	32	8.1%
Total	396	100.0%
Established:		
Stipulated by Genetic Tests	20	20.2%
Default - Father Failed to Appear	33	33.3%
Adjudication by Court Proceeding	0	
Out of State	46	46.5%
Total	99	100.0%
Cases Pending 12/31/2023	130	

Data provided by PACSES

Spousal & Child Support New Cases, 2014-2023



DEFINITIONS:

ACKNOWLEDGEMENTS FILED:

NON-DOMESTIC RELATIONS SECTION: The voluntary Acknowledgement of Paternity by the alleged father. DURING CONFERENCE: The alleged father signed the Acknowledgement of Paternity-Waiver of Trial (PE-010) at the initial child support conference.

NON-STIPULATED (POST GENETIC TEST): The alleged father signed the Acknowledgement of Paternity-Waiver of Trial after genetic tests were conducted and resulted in the alleged father being determined to be the biological father. PRE-TRIAL CONFERENCE: The alleged father signed the Acknowledgement of Paternity-Waiver of Trial at the pre-trial conference.

ESTABLISHED:

STIPULATED BY GENETIC TESTS: The alleged father requested genetic tests and signed a stipulation that if the test results had a 99% or higher probability of paternity then the alleged father would be stipulated as the biological father of the child.

DEFAULT - FATHER FAILED TO APPEAR: The alleged father failed to appear after being served for either a support conference, hearing, or genetic test and a default paternity order was entered by the court.

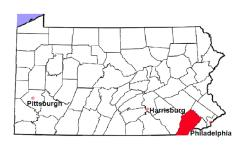
ADJUDICATION BY COURT PROCEEDING: The alleged father was determined to be the biological father of the child through a court proceeding.

OUT OF STATE: Paternity was established in another state, "Out of state only".

2023 Population Estimate: 549,784

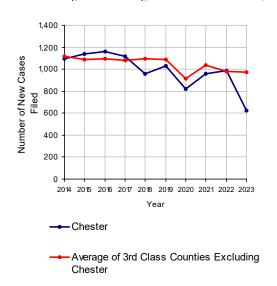
Class of County: 3rd

No. of Common Pleas Court Judgeships: 15



2023 Custody/Partial Custody/Visitation	No. of Petitions	
Cases Pending 1/1/2023	486	
New Cases Filed in 2023	627	
Cases Available for Processing	1,113	
Processed By:		
Judge	138	26.1%
Non-Judicial Officer	390	73.9%
Administrative Review/Purge	0	
Other	0	
Cases Processed	528	100.0%
Cases Pending 12/31/2023	585	

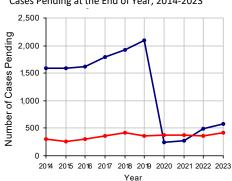
Custody/Partial Custody/Visitation New Cases Filed, 2014-2023



Clearance Rate, 2014-2023 250% 200% Clearance Rate 150% 100% 50% 2014 2015 2016 2017 2018 2019 2020 2021 2022 2023

Note: Clearance Rate = Cases Processed / New Cases Filed

Cases Pending at the End of Year, 2014-2023



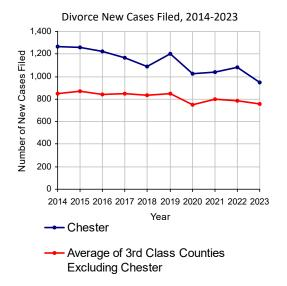
2023 Population estimate: 549,784

Class of County: 3rd

No. of Common Pleas Court Judgeships: 15



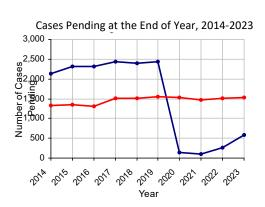
2023 Divorce	No. of Petitions	
Cases Pending 1/1/2023	256	
New Cases Filed in 2023	947	
Cases Available for Processing	1,203	
Processed By:		
Contested Before a Judge	38	6.1%
Contested Before a Non-Judicial Officer	74	12.0%
Uncontested	506	81.9%
Administrative Review/Purge	0	
Other	0	
Cases Processed	618	100.0%
Cases Pending 12/31/2023	585	



Last Modified: October 18, 2024



Note: Clearance Rate = Cases Processed / New Cases Filed



2023 Population estimate: 549,784

Class of County: 3rd

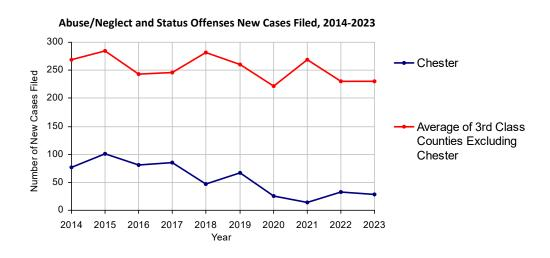
No. of Common Pleas Court Judgeships: 15



2023 Juvenile Dependency - Petitions Pending Adjudication

	Abuse/ Neglect	Status Offenses	Total
Cases Pending 1/1/2023	3	0	3
New Petitions Filed in 2023	29	0	29
Other	0	0	0
Total Petitions Available for Processing	32	0	32
Processed by:			
Adjudicated Dependent			
Judge	8	0	8
Juvenile Court Hearing Officer	19	0	19
Adjudicated NOT Dependent			
Judge	0	0	0
Juvenile Court Hearing Officer	0	0	0
Withdrawn/Dismissed/Inactive	0	0	0
Other	2	0	2
Total Petitions Processed	29	0	29
Cases Pending 12/31/2023	3	0	3

Data provided by CPCMS



Last Modified: August 16, 2024 Page 9

2023 Population estimate: 549,784

Class of County: 3rd

No. of Common Pleas Court Judgeships: 15



2023 Juvenile Dependency - Adjudicated Dependent Inventory

	Abuse/ Neglect		Status Offenses	-	Total	
Cases Pending 1/1/2023	61		0		61	
New Adjudicated Dependent Cases	27		0		27	
Other	0		0		0	
Total Adjudicated Dependent Cases	88		0		88	
Court Supervision Terminated:						
Family Reunification	5	27.8%	0		5	27.8%
Adoption	0		0		0	
Placement with a Relative/Guardian	6	33.3%	0		6	33.3%
Aged Out	6	33.3%	0		6	33.3%
Other Permanency Outcomes*	1	5.6%	0		1	5.6%
Other**	0		0		0	
Total Adjudicated Dependent Cases Terminated	18	100.0%	0	100.0%	18	100.0%
Cases Pending 12/31/2023	70		0		70	

Data provided by CPCMS

Last Modified: August 16, 2024 Page 10

^{*} Other Permanency Outcomes include: adjudicated delinquent, death due to natural causes, emancipation, permanent living arrangement, and parent has come forward.

^{**} Other includes cases where court supervision is terminated due to transfer out of jurisdiction, withdrawal and administrative closure.

2023 Population estimate: 549,784

Class of County: 3rd

No. of Common Pleas Court Judgeships: 15

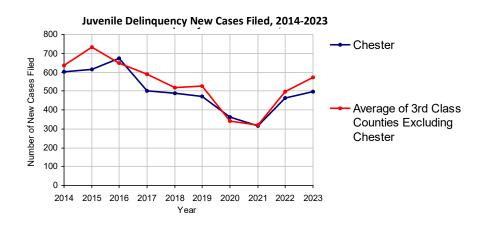


2023 Juvenile Delinquency - Cases Pending Disposition

Begin Pending	233
New Cases	497
Consent Decree Revoked	3
Informal Adjustment Program Revoked	4
Alternative Program Revoked	0
Warrant Returned	17
Other	25
Total Cases Available for Disposition	779
Warrant Issued	34
Disposed by:	
Adjudicated Delinquent by a Judge	131
Adjudicated Delinquent by a Juvenile	
Court Hearing Officer	47
Consent Decree Entered	72
Informal Adjustment Program Entered	135
Warned and Counseled (Pre-Petition)	21
Dismissed/Withdrawn/Transferred	64
Transferred to Criminal Court	0
Other	34
Total Cases Disposed	504
End Pending	241

Data provided by CPCMS

Last Modified: August 16, 2024



2023 Population: 549,784 Class of County: 3rd

No. of Common Pleas Judgeships: 15

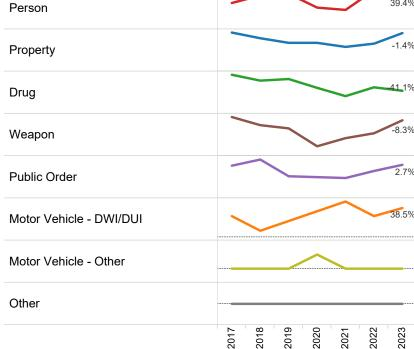


2023 Delinquency - New Cases by Offense Type

Case Type	Felony	Misdemeanor	Summary	Total	
Person	69	122	0	191	38.4%
Property	75	67	0	142	28.6%
Drug	9	77	0	86	17.3%
Weapon	6	16	0	22	4.4%
Public Order	13	24	1	38	7.6%
Motor Vehicle - DWI/DUI	0	18	0	18	3.6%
Motor Vehicle - Other	0	0	0	0	0.0%
Other	0	0	0	0	0.0%
Total	172	324	1	497	100.0%
	34.6%	65.2%	0.2%	100.0%	

Data provided by CPCMS

Delinquency New Cases by Offense Type, 2017-2023 % Change from 2017 to 2023 39.4%



2023 Population estimate: 549,784

Class of County: 3rd

No. of Common Pleas Court Judgeships: 15



2023 Juvenile Delinquency - Formal Dispositions

255
131
47
24
2
459
15
136
9
2
3
6
156
288

(R) - Revised

Data provided by CPCMS

2023 Population estimate: 549,784

Class of County: 3rd

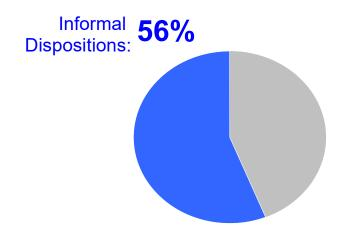
No. of Common Pleas Court Judgeships: 15



2023 Juvenile Delinquency - Informal Dispositions

2020 Gavonnio Bonniquonoy	
Pending Consent Decrees	39
Pending Informal Adjustments	49
New Consent Decrees	72
New Informal Adjustments	135
Warrant Returned	0
Other	0
Cases Informally Disposed	295
Warrant Issued	0
Terminated by:	
Consent Decree Completed	52
Informal Adjustment Completed	127
Consent Decree Revoked	3
Informal Adjustment Program Revoked	4
Other	6
Total Informally Disposed Cases Terminated	192
End Pending	103
(D) Davised	

(R) - Revised Data provided by CPCMS



Delinquency Cases are disposed either formally, at a proceeding held before a judge or hearing officer, or informally without a proceeding. Informal dispositions include informal adjustments supervised by a juvenile probation officer; consent decrees agreed upon with the District Attorney after a petition is filed; or other prepetition process by the juvenile probation department.

2023 Population estimate: 549,784

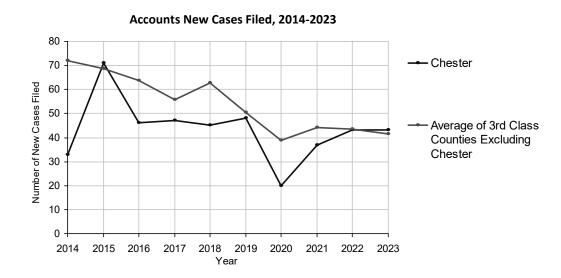
Class of County: 3rd

No. of Common Pleas Court Judgeships: 15



2023 Accounts	No. of Cases	
Cases Pending 1/1/2023	32 ^(R)	
New Cases Filed in 2023	43	
Cases Available for Processing 75		
Processed By:		
Contested before a Judge	2 4.49	
Contested before a Non-Judicia	al Officer 0	
Uncontested	33 73.39	
Other	10 22.29	
Cases Processed	45 100.09	
Cases Pending 12/31/2023	30	

(R) - Revised



Page 15

2023 Population estimate: 549,784

Class of County: 3rd

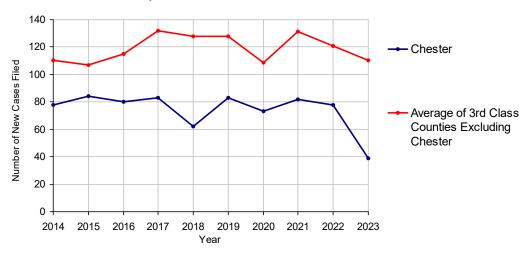
No. of Common Pleas Court Judgeships: 15



2023 Adoptions		No. of Cases	
Cases Pending 1/1/2023		45 ^{(R})
New Cases Filed in 2023		39	
Cases Available for Processing		84	
Processed By:			
Contested before a Judge	Granted	1	2.0%
	Denied	0	
Uncontested	Granted	49	96.1%
	Denied	0	
Other		1	2.0%
Cases Processed		51	100.0%
Cases Pending 12/31/2023		33	

(R) - Revised

Adoptions New Cases Filed, 2014-2023



2023 Population estimate: 549,784

Class of County: 3rd

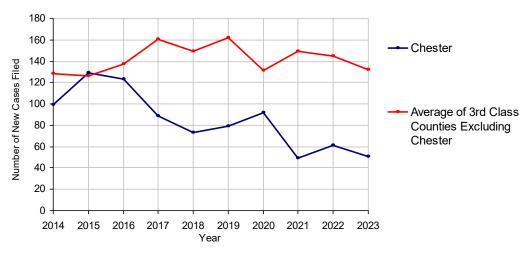
No. of Common Pleas Court Judgeships: 15



2023 Relinquishments/Terminations	No. of Cases	
Cases Pending 1/1/2023	63 ^{(R})
New Cases Filed in 2023	51	
Cases Available for Processing 114		
Processed By:		
Contested before a Judge	2	3.2%
Uncontested	53	85.5%
Other	7	11.3%
Cases Processed	62	100.0%
Cases Pending 12/31/2023	52	

(R) - Revised

Relinquishments/Terminations New Cases Filed, 2014-2023



2023 Population estimate: 549,784

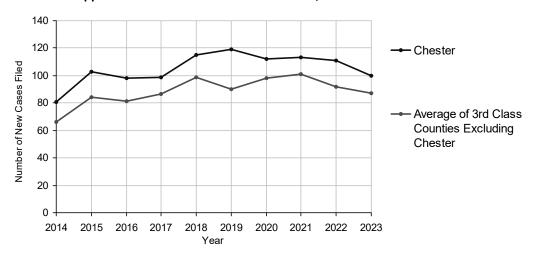
Class of County: 3rd

No. of Common Pleas Court Judgeships: 15



2023 Appointment of Guardians	No. of Cases	
Cases Pending 1/1/2023	39	
New Cases Filed in 2023	100	
Cases Available for Processing	139	
Processed By:		
Contested before a Judge	0	
Uncontested	81	77.9%
Other	23	22.1%
Cases Processed	104	100.0%
Cases Pending 12/31/2023	35	

Appointment of Guardians New Cases Filed, 2014-2023



Last Modified: October 1, 2024 Page 18

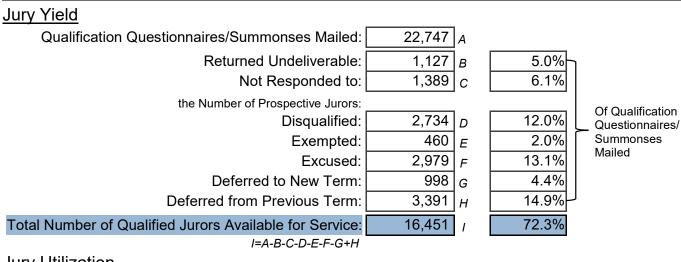
2023 Population estimate: 549,784

Class of County: 3rd

No. of Common Pleas Court Judgeships: 15



2023 Jury Yield and Utilization



Jury Utilization

the Number of Jurors:

Reporting for Service:	6,696
Told Not to Report for Service:	7,837
Sent to Courtroom for Jury Selection (Voir Dire):	5,482
Impaneled or Sworn (jurors/alternates):	1,154
Removed for Cause/Hardship:	882
Removed by Peremptory Challenge:	1,012

74 Number of Jury Trials Started:

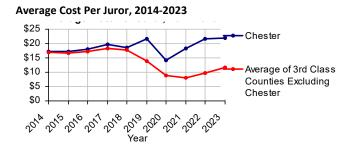
Pool Days: 89 9 Zero Panel Days

.7%	Of Jurors Qualified
.6%	and Available
.9%	Of Jurors Reporting
.2%	for Service

10.1% (Of Pool Days)

Jury Costs

Total Annual Budget for Juror Operations:	\$499,188.00	J
Average Cost Per Juror:	\$21.95	κ
K=J/A		ı

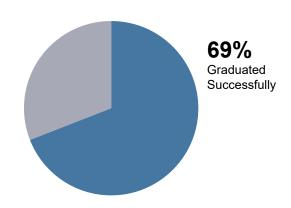


Page 19 Last Modified: October 18, 2024

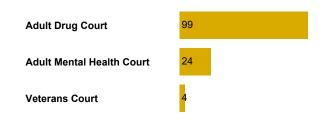
2023 Problem Solving Courts

165 Discharges

Of All Court Participants Discharged:



127 Admissions

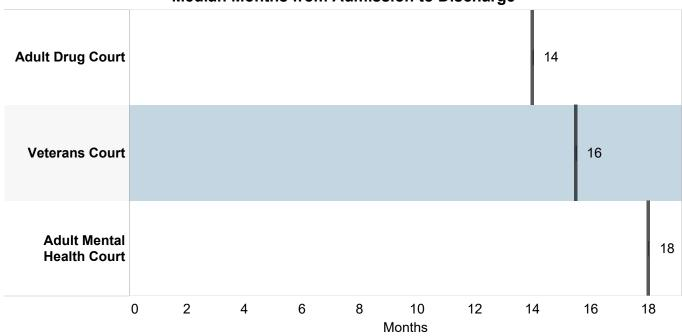


Discharge Reason

	Successfully Completed	Unsuccessful/New Offense	Unsuccessful /Non-Compliant	Voluntarily Withdrew	Unsuccessful /Absconded	Other	Total Discharges
Adult Drug Court	70	2	6	16	2	3	99
	(70.7%)	(2.0%)	(6.1%)	(16.2%)	(2.0%)	(3.0%)	(100.0%)
Adult Mental Health	38	2	10	2	1	1	54
Court	(70.4%)	(3.7%)	(18.5%)	(3.7%)	(1.9%)	(1.9%)	(100.0%)
Veterans Court	6 <i>(50.0%)</i>		5 (41.7%)	1 (8.3%)			12 (100.0%)

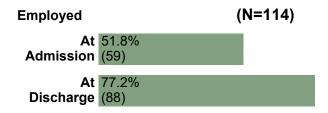
2023 Problem Solving Courts



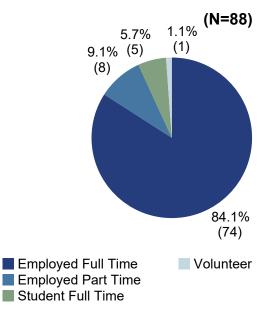


Among successful graduates, there was a 49% increase in employment.

84% of the employed successful graduates were employed full time:



13% (21) of all participants have improved in **education level** at discharge.



Last Modified: October 23, 2024 Page 21

DEPARTMENT OF RESEARCH & STATISTICS

KIM NIEVES, PH.D.
DIRECTOR

ANDREW GINDER, MPA
ASSISTANT DIRECTOR

YAN LIU, M.S.
SENIOR STATISTICAL ANALYST

SASANKA ADIKARI, PH.D DATA SCIENTIST

AMANDA PEREIRA RESEARCH ASSISTANT